

SPECIFICATION

Part No. : **RECE.20279.001E.01**

Product Name : IPEX MHF Receptacle Compatible with IPEX MHFII, Hirose U.FL Mating Height: 2.5mm MAX 2,500 pieces per reel





1. Introduction

The Taoglas RECE.20279.001E.01 is a 3 pad type wire-to-board MHF SMT Receptacle solution that is ultra small, lightweight and low profile (2.5mm MAX.) with an operational frequency range of DC to 6 GHz. Taoglas RECE.20279.001E.01 is gold plated to have superior performance and allow easy mounting of the male RF connector. Packaged on tape and reel, this receptacle is designed to be placed with automatic "pick and place" equipment.

The RECE.20279.001E.01 acts as a 50 Ohm transmission line to connect the micro-miniature RF connector to the printed circuit board. It is fully compatible with MHFII and Hirose U.FL connector.

Applicable Technology

RECE.20279.001E.01 receptacles commonly integrated into GSM module, GPS module, Wireless LAN modules.



2. Specification

Electrical		
Operation Frequency	DC to 6 GHz	
VSWR	1.3 Max at DC~3 GHz	
	1.45 Max at 3~6 GHz	
Nominal Impedance	50 Ohm	
Rated Voltage	AC 60V	
Contact Resistance	20m Ohm MAX. (signal) and 20m Ohm MAX. (Ground)	
Withstand Voltage	AC 200V/minute	
Insulation Resistance	500 M Ohm MIN. /DC 100V	
Temperature	-40 to +90°C	

Material	
Outer Contact	Copper Alloy (Au plating)
Centre Contact	Copper Alloy (Au plating)
Insulator	LCP UL94V-0

Environmental		
Temperature	-40 to +90°C	
RoHs Complaint	Yes	
Halogen-Free Yes	Yes	
Vibration (Mating connector)	Frequency: 10Hz-100Hz Duration: 15mins Peak value of acceleration: 59m/s ² (6G) Direction, cycle: 3 axis, 5 cycles	
Shock (Mating connector)	Peak Value of acceleration: 735m/s ² (75G) Duration: 11ms Waveform: Half sinusoidal Direction: 6 axis Cycles: 3 cycles for each direction	
Humidity	Temperature: 40+/- 2°C Humidity: 90~95%RH Duration 96 hours	
Thermal Shock	-40°C for 30mins to 5~35°C for 5 minutes to 90°C for 30mins to 5~35°C for 5 minutes Transition Time: 5 minutes Cycles: 5	
High temperature life	90+/- 2°C for 96 hours	
H ₂ S gas	Temperature: 40+/-2°C Relative Humidity: 80+/-5%RH	



	Gas H ₂ S 3+/-1ppm
	Duration 96 hours
Salt Water Spray	Temperature: 35+/-2°C
	Salt Water Density: 5+/-1% (by weight)
	Duration: 48 Hours

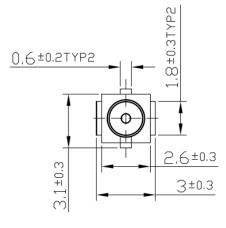


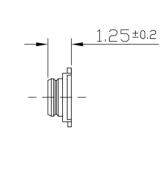
3. Technical Drawing

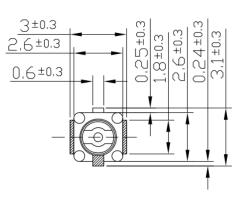
Тор

Side

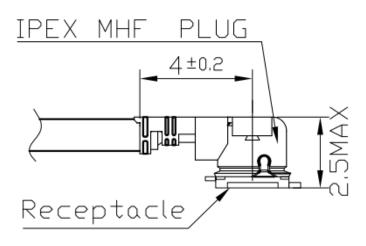
Bottom







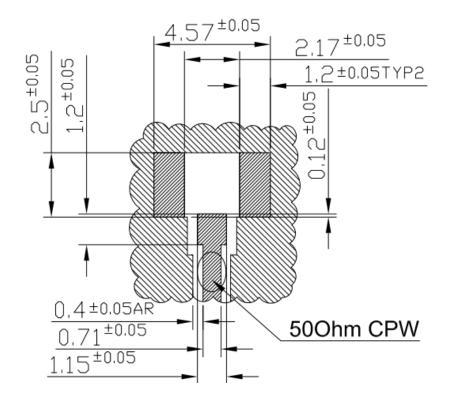
Mated View





4. Footprint

PCB Footprint

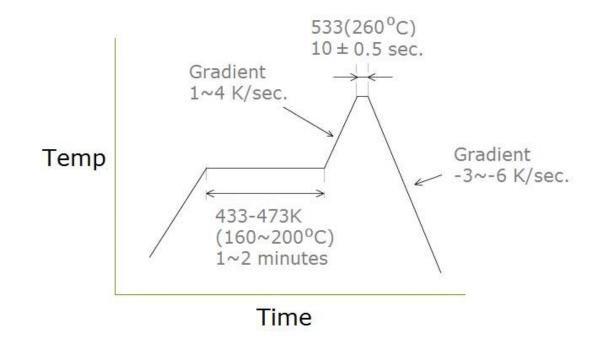


Note:

- 1.Soldered Area 2.Solder Mask
- 3.Clearance Area _____ 3.PCB Thickness 0.4mm



5. Reflow Profile



Recommended soldering temperature profile