

SMD Inductors(Coils) For Power Line(Wound, Magnetic Shielded)

Conformity to RoHS Directive

VLF Series VLF4014A

FEATURES

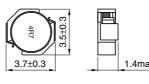
Mount area: 3.5×3.7mm
 Low profile: 1.4mm max. height


- Generic use for portable DC to DC converter line.
- High magnetic shield construction should actualize high resolution for EMC protection.
- Available for automatic mounting in tape and real package.
- The products contain no lead and also support lead-free soldering.
- It is a product conforming to RoHS directive.

APPLICATIONS

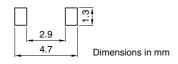
Power souce inductor for mobile devices such as mobile phones, HDDs, and DSCs

SHAPES AND DIMENSIONS





RECOMMENDED PC BOARD PATTERN

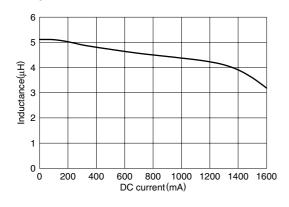


ELECTRICAL CHARACTERISTICS

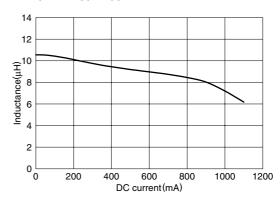
Part No.	Inductance (µH)	Inductance tolerance(%)	Test frequency (kHz)	DC resistance(Ω)		Rated current(A)*	
				max.	typ.	Based on inductance change max.	Based on temperature rise typ.
VLF4014AT-4R7M1R1	4.7	±20	100	0.16	0.14	1.2	1.1
VLF4014AT-100MR90	10	±20	100	0.26	0.23	0.9	0.9

^{*} Rated current: Value obtained when current flows and the temperature has risen to 40°C or when DC current flows and the nominal value of inductance has fallen by 30%, whichever is smaller.

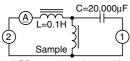
TYPICAL ELECTRICAL CHARACTERISTICS INDUCTANCE vs. DC SUPERPOSITION CHARACTERISTICS VLF4014AT-4R7M1R1



VLF4014AT-100MR90



TEST CIRCUIT



1: LCR meter 4285A=100kHz 2: DC constant current

[•] Conformity to RoHS Directive: This means that, in conformity with EU Directive 2002/95/EC, lead, cadmium, mercury, hexavalent chromium, and specific bromine-based flame retardants, PBB and PBDE, have not been used, except for exempted applications.