
Resistors

Electronics

Precision Thin Film Chip Resistors

PFC Commercial Series

- High stability tantalum nitride film
- Available in 0402, 0603, 0805 and 1206
- AEC-Q200 qualified
- Absolute TCR to ±10ppm/°C
- Sulfur resistant to ASTM B809-95





All parts are Pb-free and comply with EU Directive 2011/65/EU amended by (EU) 2015/863 (RoHS3)

PFC chip resistor series provides the high precision and ultra stable performance of tantalum nitride resistive film system in 0402, 0603, 0805 and 1206 sizes. The unique characteristics of the passivated tantalum nitride film ensure long term life stability and reliability in most environments.

Qualified for resistance to sulfur bearing gases, the PFC series is an excellent solution for automotive and heavy equipment applications where precision, exceptional reliability with anti-sulfuration characteristics is imperative.

Electrical Data

Model	Power Rating (70°C)	Max Voltage Rating (≤ √P x R)	Temperature Range	ESD Sensitivity	Noise	Termination	Substrate
W0402	50mW	75V					
W0603	100mW	75V	-65°C to +150°C		<-25dB	100% matte tin (RoHS	
W0805	250mW	100V		2KV to 4KV (HBM)		compliant) plated over	96.5% Alumina
W1206	333mW	200V				nickel barrier	

Environmental Data

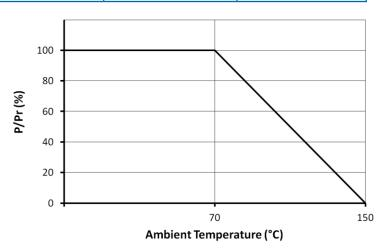
Environmental Test	Test Method	Performance		
Environmental Test	rest method	Typical	Maximum	
Sulfuration Test	ASTM B809-95 humid vapor	±0.02%	±0.05%	
Thermal Shock	MIL-PRF-55342	±0.02%	±0.10%	
Low Temperature Operation	MIL-PRF-55342	±0.01%	±0.05%	
Short Time Overload	MIL-PRF-55342	±0.01%	±0.05%	
High Temperature Exposure	MIL-PRF-55342	±0.03%	±0.10%	
Effects of Solder	MIL-PRF-55342	±0.01%	±0.10%	
Moisture Resistance	MIL-PRF-55342	±0.03%	±0.10%	
Life	MIL-PRF-55342	±0.03%	±0.10%	



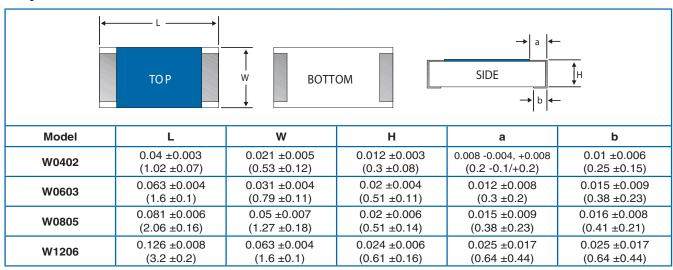
Manufacturing Capabilities Data

TCR	Tolerance 0.1% to 5%				
ppm/°C	W0402	W0603	W0805	W1206	
10	100 Ω -16k Ω	100 Ω -50k Ω	100 Ω -100k Ω	100 Ω-400kΩ	
15	50 Ω -16k Ω	50 Ω -50k Ω	50 Ω -100k Ω	50 Ω -400k Ω	
25	15 Ω -30k Ω	10 Ω -100k Ω	10 Ω -267k Ω	10 Ω -1M Ω	
50, 100	15 Ω -30k Ω	5 Ω -100k Ω	5Ω-267kΩ	5Ω-1MΩ	

Power Derating Curve



Physical Data



For PCB mounting pad recommendations see

http://www.ttelectronics.com/sites/default/files/resistors/TN006%20-%20Recommended%20Layouts%20for%20SMD%20Resistors.pdf

Construction

Conductors and tantalum nitride resistive element are applied to an alumina substrate. The product is laser trimmed to value, and a protective black epoxy coat is applied. The product is then metallized and plated to provide a wrap-around solderable termination with a 100% matter tin finish on a nickel barrier layer. It is 100% tested and provided on standard paper carrier tape.

Marking

The 0402 chips are not marked. 3 digit marking is used on the 0603 size and 4 digit marking on larger sizes and E96 values.

Special Variants

For PFC resistors with tighter tolerances, SnPb terminations or MIL screening, refer to the separate PFC Special Series datasheet.

General Note

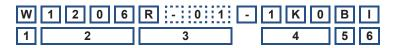
PFC Commercial Series



Ordering Procedure

This product has two valid part numbers:

European (Welwyn) Part Number: W1206R-01-1K0BI (1206, 100ppm/°C, 1 kilohm ±0.1%, Pb-free)



1	2	3	4	5	6	
Type	Size	TCR	Value	Tolerance	Termination & Packing	
W=PFC	0402	R-12 = ±10ppm/°C	E24 = 3/4 characters E96 = 3/4 characters R = ohms	B = ±0.1%	I = Pb-free, Standard pack	
	0603	R-11 = ±15ppm/°C		$D = \pm 0.5\%$	All sizes 5000/reel*	
	0805	$R = \pm 25$ ppm/°C		F = ±1%	-	
	1206	$R-02 = \pm 50$ ppm/°C	K = kilohms	G = ±2%		
		$R-01 = \pm 100 \text{ppm/}^{\circ}C$	M = megohms	J = ±5%		

USA (IRC) Commercial Part Number: PFC-W1206LF-01-1001-B (1206, 100ppm/°C, 1 kilohm ±0.1%, Pb-free)



1	2	3	4	5	6	
Family	Model	Termination	TCR	Value	Tolerance	Packing
PFC	W0402	LF = Pb-free (100%Sn)	12 = ±10ppm/°C	3 digits + multiplier	$B = \pm 0.1\%$	All sizes 5000/reel*
	W060		11 = ±15ppm/°C	R = ohms for	$D = \pm 0.5\%$	
	W0805		03 = ±25ppm/°C	values <100 ohms	F = ±1%	
	W1206		02 = ±50ppm/°C		G = ±2%	
			01 = ±100ppm/°C		J = ±5%	

^{*} Non-standard pack quantity 1000/reel may be available by special request – contact factory.

Mouser Electronics

Authorized Distributor

Click to View Pricing, Inventory, Delivery & Lifecycle Information:

TT Electronics:

PFC-W0603LF-03-4992-B PFC-W0603LF-03-5902-B PFC-W0603LF-03-6042-B PFC-W0603LF-03-3012-B PFC-W0603LF-03-3162-B PFC-W0603LF-03-3652-B PFC-W0603LF-03-4022-B PFC-W0603R-03-1022-B PFC-W0603R-03-102-B PFC-W0603R-03-B PFC 03-1072-B PFC-W0603R-03-1102-B PFC-W0603R-03-1212-B PFC-W0603R-03-1152-B PFC-W0603R-03-1242-B PFC-W0603R-03-1052-B PFC-W0603LF-03-7502-B PFC-W0603R-01-2001-F PFC-W0603R-03-1332-B PFC-W0603R-03-1052-B PFC-W060 W0603LF-03-1022-B PFC-W0603LF-03-1041-B PFC-W0603LF-03-1152-B PFC-W0603R-03-1622-B PFC-W0603R-03-1782-B PFC-W0603LF-02-2431-B PFC-W0603R-03-1581-B PFC-W0603R-03-1501-B PFC-W0603R-03-1472-B PFC-W0603R-03-1372-B PFC-W0603R-03-1621-B PFC-W0603LF-03-2002-B PFC-W0603LF-03-1822-B PFC-W0603LF-03-182-B W0603LF-03-2001-F PFC-W0603LF-03-1372-B PFC-W0603LF-03-1472-B PFC-W0603LF-03-1742-B PFC-03-18R0-B PFC-W0805R-03-3002-B PFC-W0805R-03-2522-B PFC-W0805R-03-2770-B PFC-W0805R-03-2641-B PFC-W0805R-03-3882-B PFC-W0805R-03-3902-B PFC-W0805R-03-3972-B PFC-W0805R-03-4271-B PFC-W0805R-03-3882-B PFC-W0805R-03-3902-B PFC-W0805R-03-3972-B PFC-W0805R-03-4271-B PFC-W0805R-03-3972-B PFC-W0805R-03-4271-B PFC-W0805 W0805R-03-3201-B PFC-W0805R-03-3441-B PFC-W0805R-03-3442-B PFC-W0805R-03-1802-B PFC-W0805R-03-1801-B PFC-W0805R-03-1821-F PFC-W0805R-03-1800-B PFC-W0805R-03-1503-F PFC-W0805R-03-1522-B PFC-W0805R-03-2292-B PFC-W0805R-03-2400-B PFC-W0805R-03-2401-B PFC-W0805R-03-2402-B PFC-W0805R-03-2182-B PFC-W0805R-03-2201-B PFC-W0805R-03-2202-B PFC-W0805R-03-8981-B PFC-W0805R-03-8982-B PFC-W0805R-03-8982-B PFC-W0805R-03-8981-B PFC-W0805R-03-8982-B PFC-W0805R-03-8981-B PF W0805R-03-9201-B PFC-W0805R-03-9651-B PFC-W0805R-03-8202-B PFC-W0805R-03-7962-B PFC-W0805R-03-82R5-B PFC-W0805R-03-8561-B PFC-W0805R-12-9002-B PFC-W0805R-12-8501-B PFC-W0805R-12-2202-B PFC-W0805R-03-8561-B PF W0805R-03-5052-B PFC-W0805R-03-5100-B PFC-W0805R-03-5101-B PFC-W0805R-03-5321-B PFC-W0805R-03-5052-B PFC-W0805R-03-5100-B PFC-W0805R-03-5101-B PFC-W0805R-03-5321-B PFC-W0805R-03-5100-B PFC-W0805R-03-5101-B PFC-W0805R-03-5321-B PFC-W0805R-03-5100-B PFC-W0805R-03-5101-B PFC-W0805R-03-5321-B PFC-W0805R-03-5100-B PFC-W0805R-03-510-B PFC-W0805R-03-5100-B PFC-W0805R-03-5100-B PFC-W0805R-03-4372-B PFC-W0805R-03-4481-B PFC-W0805R-03-4701-B PFC-W0805R-03-4702-B PFC-W0805R-03-4812-B PFC-W0805R-03-4812-B PFC-W0805R-03-4812-B PFC-W0805R-03-4701-B PF W0805R-03-6572-B PFC-W0805R-03-4352-F PFC-W0805R-03-5691-B PFC-W0805R-03-6121-B PFC-W0805R-03-6261-B PFC-W0805LF-03-1202-B PFC-W0805LF-03-1042-B PFC-W0805R-03-1042-B PFC-W0805R-03-1092-B PFC-W0805R-03-1112-B PFC-W0805LF-12-9002-B PFC-W0805R-02-10R0-B PFC-W0805R-02-10R0-F PFC-F PFC-W0805R-02-10R0-F PFC-F W0805R-03-1012-B PFC-W0805R-03-1013-B PFC-W0805R-03-1352-B PFC-W0805R-03-1383-B PFC-W0805R-03-1420-B PFC-W0805R-03-1201-B PFC-W0805R-03-1202-B PFC-W0805R-03-1292-B