

The FI-J Series is a thin-wire coaxial connector compatible with 42 and 44 AWG wires, and it is ideally suited for compact devices. The FI-J achieves remarkable space saving on the board and is small enough to pass through a narrow hinge after the harness is assembled.

#### Features

- Plug side can pass through 3.6mm dia. hinge after harness assembly. (40 position, 42 AWG)
- ■2.5mm depth, 21.7mm width (for 40 position), with 1.58mm height when mated
- ■Stable connection ensured by 0.4mm effective contact length
- ■Highly reliable structure of supporting the contact points with each contact
- Enhanced connection stability with gold-plated ground contact points on plug and receptacle
- Mis-mating prevention structure
- Compatible with 42 and 44 AWG wires. (Proven harness assembly compliance)
- ■Receptacle side: Available on embossed tape for automatic mounting
- ■Receptacle side: Solder migration prevention structure with Ni barrier

## **General Specifications**

- ■Pitch: 0.4mm
- ■Operating Temperature:

-40 Deg. C to +85 Deg. C

Contact Resistance: 40m ohm max.

■Life Time: 30 times

■No. of contacts : 20, 25, 30, 35, 40 pos. ■Rated Current: AC, DC each 0.3A per pos.

■Rated Voltage: AC, DC each 50V per pos.

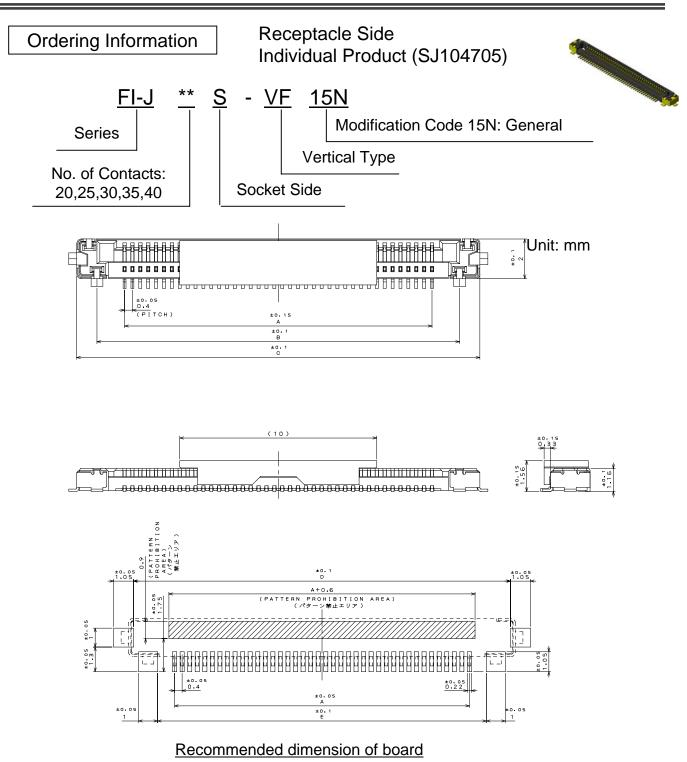
■Insulation Resistance: 100M ohm min.

Dielectric Withstanding Voltage :

AC 250Vr. m.s per minute ■Applicable Cable: 42 to 44 AWG

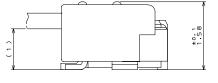
## Materials and Finishes

Component	Material / Finish			
Receptacle(FI-J**S-VF15N)				
Contact Copper alloy / Contact portion and terminal portic Au flash plating over Ni				
Hold down	Copper alloy / Contact portion and terminal portion: Au flash plating over Ni			
Insulator	Heat resistant plastic UL94V-0			
Adsorption Insulator	Heat resistant plastic UL94V-0			
Plug(FI-J**C5 / FI-J**C2-SH-D)				
Contact	Copper alloy / Contact portion and terminal portion: Au flash plating over Ni			
Insulator	Heat resistant plastic UL94V-0			
Shell	Stainless steel / Au plating over Ni			

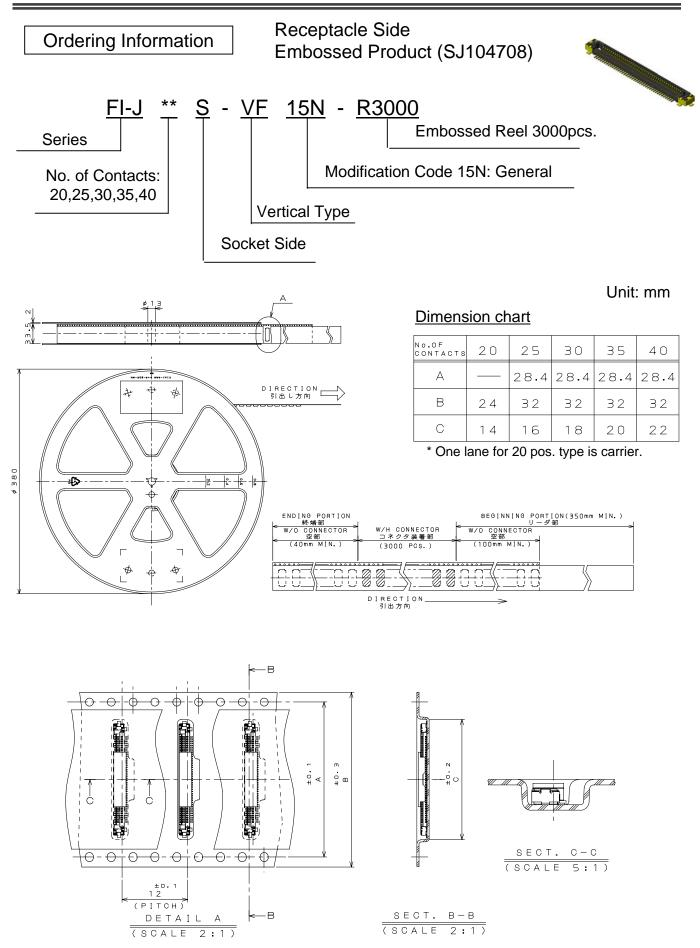


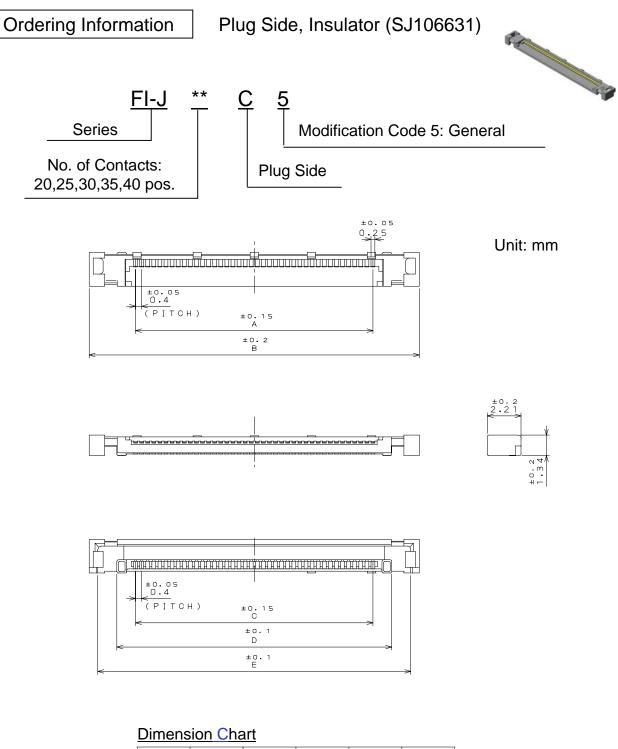
#### **Dimension** Chart

N 0 . O F C O N T A C T S	20	25	30	35	40
А	7.6	9.6	11.6	13.6	15.6
В	10.4	12.4	14.4	16.4	18.4
С	12.46	14.46	16.46	18.46	20.46
D	11.95	13.95	15.95	17.95	19.95
E	9.4	11.4	13.4	15.4	17.4

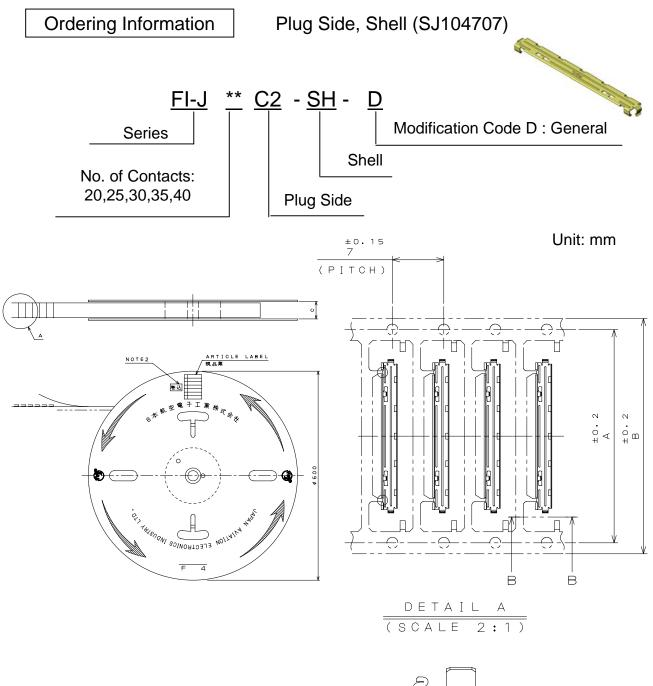


Drawing when mated (for reference)





N 0 . O F C O N T A C T S	20	25	30	35	40
А	7.6	9.6	11,6	13.6	15.6
В	13.7	15.7	17.7	19.7	21.7
С	7.6	9.6	11.6	13.6	15.6
D	10.06	12.06	14.06	16.06	18.06
E	12.56	14.56	16.56	18.56	20.56





VIEW B-B

## **Dimension Chart**

N 0 . O F C O N T A C T S	20	25	30	35	40
А	21	23	25	27	29
В	24	26	28	30	32
С	26	32	32	32	40

Related Documents

- Product Specification Chart (JACS): JACS-10217
- Harness Assembly Handling Instructions (JAHL):
  JAHL-10217-04
- Connector Handling Instructions (JAHL):
  JAHL-10217-20
- Connector Insertion /Extraction Tools: Drawing No. : SJ713182-00 Part Number: SC-FIJ-1 Handling Instructions: T713182

# Japan Aviation Electronics Industry, Limited

Product Marketing Division Aobadai Building, 3-1-19, Aobadai, Meguro-ku, Tokyo 153-8539 Phone: +81-3-3780-2787 FAX: +81-3-3780-2946 **Notice:** Products shown in this leaflet are made for the applications listed below. However, if the above-mentioned products are to be used in aerospace devices, marine cable-connection devices, atomic power control systems, medical equipment for life-support systems, or any other specific application requiring extremely high reliability, please contact JAE for further information.

Recommended applications: computers, office machines, measuring devices, telecommunication devices (terminals, mobile devices), AV devices, household applications, FA devices, etc.

7/7

\* The specifications in this brochure are subject to change without notice. Please contact JAE for information. JAE PMK Div. Proprietarv. Copyright © 2008. Japan Aviation Electronics Industry. Ltd.

# **Mouser Electronics**

Authorized Distributor

Click to View Pricing, Inventory, Delivery & Lifecycle Information:

# JAE Electronics:

FI-J40S-VF15N-R3000FI-J25S-VF15NFI-J40S-VF15NFI-J40C2-SH-D-10000FI-J25C5FI-J40C5FI-J20C2-SH-D-10000FI-J30C2-SH-D-10000FI-J20S-VF15NFI-J20S-VF15N-R3000FI-J20C5FI-J35S-VF15N-R3000FI-J35C2-SH-D-10000