
3M[™] Card-Edge .100″ With Slotted Mounting Flanges



- Reinforced card-edge resists mouth bowing for consistent contact performance
- Standard slotted mounting flanges
- Metal cover clips provide superior cover retention
- Bifurcated contacts provide reliable contact with PC boards
- Keying plug 3439-2 provides polarization and/ or keying
- RoHS* compliant

Date Modified: January 11, 2007

TS-0011-13 Sheet 1 of 3

Physical

Insulation		
Material:	Glass Filled Polyester (PBT)	
Flammability:	: UL 94V-0	
Color:	Gray	
Contact		
Material:	Copper Alloy	
Cover Clip		
Material:	: Stainless Steel	
Plating:		
Underplating and U-Slot:	100 μ" [2.54 μm] Nickel	
Wiping Area:	: 30 μ″ [0.76 μm] Gold	
Wire Accommodation:	: 26 ang 28 AWG Solid and Stranded	
Marking:	: 3M Logo and Part Identification Number, Position Identification	

Electrical

Environmental

Temperature Rating: -55°C to +105°C

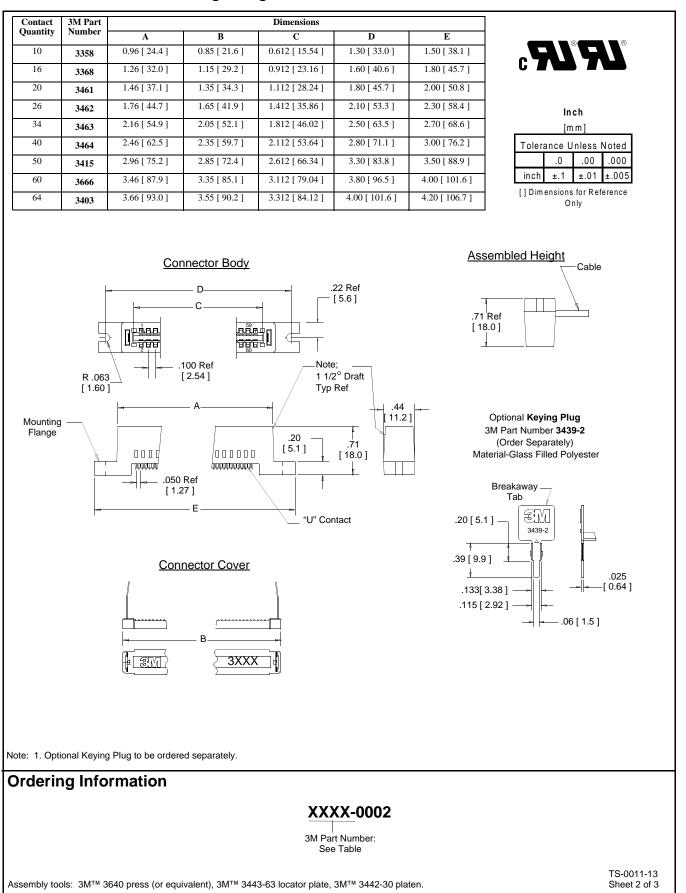
"RoHS compliant" means that the product or part does not contain any of the following substances in excess of the following maximum concentration values in any homogeneous material, unless the substance is in an application that is exempt under RoHS: (a) 0.1% (by weight) for lead, mercury, hexavalent chromium, polybrominated biphenyls or polybrominated diphenyl ethers; or (b) 0.01% (by weight) for cadmium. Unless otherwise stated by 3M in writing, this information represents 3M's knowledge and belief based upon information provided by third party suppliers to 3M.

UL File No.: E68080

3M[™] Pak 100 Card-Edge

.100" With Slotted Mounting Flanges

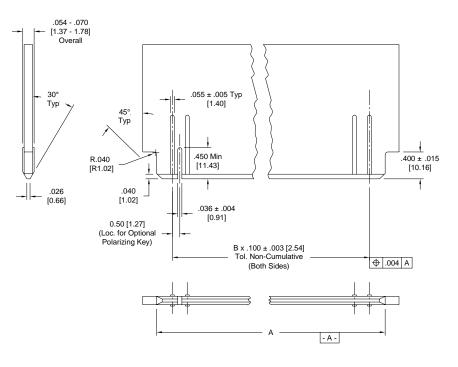
3000 Series



3M[™] Pak 100 Card-Edge

.100" With Slotted Mounting Flanges

Contact	3M Part	Dimension	В
Quantity	Number	A ± .005	(multiple ref.)
10	3358	0.595 [15.11]	4
16	3368	0.895 [22.73]	7
20	3461	1.095 [27.81]	9
26	3462	1.395 [35.43]	12
34	3463	1.795 [45.59]	16
40	3464	2.095 [53.21]	19
50	3415	2.595 [65.91]	24
60	3666	3.095 [78.61]	29
64	3403	3.295 [83.69]	31



Recommended PCB Layout

TS-0011-13 Sheet 3 of 3

Important Notice

All statements, technical information, and recommendations related to 3M's products are based on information believed to be reliable, but the accuracy or completeness is not guaranteed. Before using this product, you must evaluate it and determine if it is suitable for your intended application. You assume all risks and liability associated with such use. Any statements related to the product which are not contained in 3M's current publications, or any contrary statements contained on your purchase order shall have no force or effect unless expressly agreed upon, in writing, by an authorized officer of 3M.



3M Electronics

6801 River Place Blvd. Austin, TX 78726-9000 800/225-5373 www.3M.com/electronics

Warranty; Limited Remedy; Limited Liability.

This product will be free from defects in material and manufacture for a period of one (1) year from the time of purchase. 3M MAKES NO OTHER WARRANTIES INCLUDING, BUT NOT LIMITED TO, ANY IMPLIED WARRANTY OF MERCHANTABILITY OR FITNESS FOR A PARTICULAR PURPOSE. If this product is defective within the warranty period stated above, your exclusive remedy shall be, at 3M's option, to replace or repair the 3M product or refund the purchase price of the 3M product. Except where prohibited by law, 3M will not be liable for any indirect, special, incidental or consequential loss or damage arising from this 3M product, regardless of the legal theory asserted.

Minimum 10% Post-Consumer Fiber

Printed in USA. © 3M 2007

Mouser Electronics

Authorized Distributor

Click to View Pricing, Inventory, Delivery & Lifecycle Information:

3M:

3358-0002 3368-0002 3461-0002 3462-0002 3403-0002 3463-0002 3464-0002 3666-0002 3415-0002