

• High ripple current.

• Load life of 10000 hours at 105°C. • Suited for ballast applications.

Compliant to the RoHS directive (2011/65/EU).

High Voltage, Miniature sized, Long Life Assurance













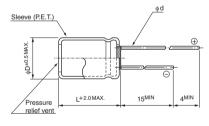





■ Specifications

Item	Performance Characteristics						
Category Temperature Range	−25 to +105°C						
Rated Voltage Range	400 to 450V						
Rated Capacitance Range	27 to 220μF						
Capacitance Tolerance	±20% at 120Hz, 20°C						
Leakage Current	After 1 minute's application of rated voltage at 20°C, leakage current is not more than I=0.04CV+100 (μA).						
Tangent of loss angle (tan δ)	Measurement frequency : 120Hz at 20°C Rated voltage (V) 400 420 450 tan δ (MAX.) 0.24 0.24 0.24						
Stability at Low Temperature	Measurement frequency : 120Hz Rated voltage (V)						
Endurance	The specifications listed at right shall be met when the capacitors are restored to 20°C after D.C. bias plus rated ripple current is applied for 10000 hours at 105°C, the peak voltage shall not exceed the rated voltage. Capacitance change Within ±20% of the initial capacitance value tan δ 200% or less than the initial specified value Less than or equal to the initial specified value						
Shelf Life	After storing the capacitors under no load at 105°C for 1000 hours and then performing voltage treatment based on JIS C 5101-4 clause 4.1 at 20°C, they shall meet the specified values for the endurance characteristics listed above.						
Marking	Printed with white color letter on dark brown sleeve.						

■ Radial Lead Type





• Please refer to page 20 about the end seal configuration.

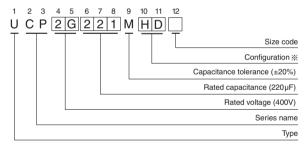
Dimensions

	_ V	400		420		450	
Cap Code		2G		W6		2W	
27	270					10×31.5	300
33	330	10×31.5	330	10 ×31.5	320		
47	470					12.5×31.5	430
56	560	12.5×31.5	470	12.5×31.5	460	12.5×35.5	490
68	680	12.5×35.5	540			12.5×40	560
82	820	12.5×40	620			16×31.5	640
100	101	16×31.5	710	16×31.5	690	16×35.5	730
120	121	16×35.5	800	16×35.5	780	16×40	820
120	121			▲ 18×31.5	800	▲ 18×31.5	800
150	151	16×40	920	18×35.5	920	18×40	970
		▲ 18×31.5	890				
180	181	18×40	1060	18×40	1040	18×46	1090
220	221	18×46	1200			Case size φD × L(mm)	Rated ripple

Rated ripple current (mArms) at 105°C 120Hz

▲: In this case, 6 will be put at 12th digit of type numbering system.

Type numbering system (Example: 400V 220µF)



*Configuration					
φD	Pb-free leadwire Pb-free PET sleeve				
10	PD				
12.5 to 18	HD				

• Frequency coefficient of rated ripple current

Frequency	60Hz	120Hz	500Hz	1kHz	10kHz or more
Coefficient	0.80	1.00	1.25	1.40	1.50

Please refer to page 20, 21, 22 about the formed or taped product spec. Please refer to page 4 for the minimum order quantity.

Mouser Electronics

Authorized Distributor

Click to View Pricing, Inventory, Delivery & Lifecycle Information:

Nichicon:

UCPW6560MHD UCP2G560MHD UCP2W270MPD UCP2W151MHD UCP2W470MHD UCP2G121MHD
UCP2G181MHD UCPW6181MHD UCP2W820MHD UCPW6101MHD UCP2W101MHD UCP2G330MPD
UCP2G151MHD6 UCP2W121MHD UCP2G680MHD UCP2W121MHD6 UCPW6151MHD UCP2G101MHD
UCPW6121MHD6 UCP2W680MHD UCPW6330MPD UCP2G820MHD UCPW6121MHD UCP2W181MHD
UCP2G151MHD UCP2W560MHD UCP2G221MHD