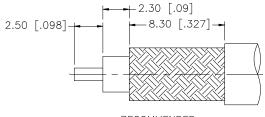
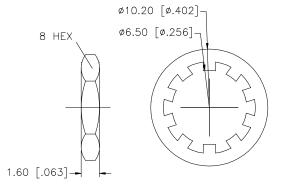
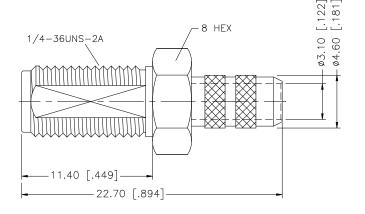
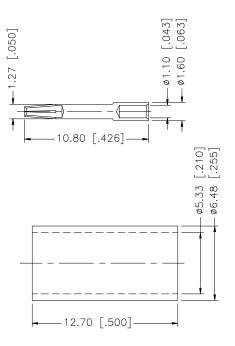
REV.	DATE	DESCRIPTION
Α	01/23/04	UPDATE DRAWING FORMAT



RECOMMENDED CABLE STRIPPING DIM'S







-	6.50 6.00	[.256] [.236]

RECOMMENDED MOUNTING HOLES

					U
8					IN.
7					
6	FERRULE	COPPER	GOLD	1	
5	LOCK WASHER	BRASS	GOLD	1	
4	HEX NUT	BRASS	GOLD	1	
3	CONTACT PIN	BER. COPPER	GOLD	1	
2	INSULATOR	TEFLON	NATURAL	1	
1	BODY	BRASS	GOLD	1	1
	DESCRIPTION	MATERIAL	FINISH	QTY	

_	UNLESS OTHERWISE SPECIFIED DIMENSIONS ARE IN MILLIMETERS. DIMENSIONS IN [] ARE IN INCHES AND FOR CUSTOMER REFERANCE ONLY.
	UNLESS OTHERWISE SPECIFIED TOLERANCES FOR MILLIMETERS ARE:
	0.5 - 8mm ± 0.20mm
	8 - 30mm ± 0.40mm
_	30 - 120mm ± 0.50mm
	UNLESS OTHERWISE SPECIFIED TOLERANCES FOR INCHES ARE:

TOLERANCES FOR INCHES ARE:				
$.020315 = \pm 0.007$ " $.315 - 1.180 = \pm 0.015$ " $1.180 - 4.724 = \pm 0.020$ "				
DO NOT SCALE DRAWING				

ARE IN ILY.	APPROVALS	DATE	
.	DRAWN G.R.S.	01/23/04	
	CHECKED		F
ļi	ISSUED		
"	SHEET 1 OF 1		P
"			ľ
C:/132/132118.DWG			D

Amphenol Connex

SMA BULKHEAD CRIMP JACK
(FOR RG-58C/U, 58/U CABLE)

PART NO. 132118

_					
	DWG. NO.	132118.DWG	REV. A	SIZE A	SCALE NA

Mouser Electronics

Authorized Distributor

Click to View Pricing, Inventory, Delivery & Lifecycle Information:

 $\frac{\text{Amphenol}}{\frac{132118}{}}$