



### 3-terminal Filters

For signal line

**MEM Series** 

# MEM2012F Type

MEM2012F

2012[0805 inch]\*

\* Dimensions Code JIS[EIA]

#### REMINDERS FOR USING THESE PRODUCTS

Before using these products, be sure to request the delivery specifications.

#### SAFETY REMINDERS

Please pay sufficient attention to the warnings for safe designing when using these products.

⚠ REMINDERS			
<ul> <li>The storage period is less than 12 months. Be sure to follow the storage conditions (Temperature: 5 to 40°C, Humidity: 10 to 75% RH or less).</li> <li>If the storage period elapses, the soldering of the terminal electrodes may deteriorate.</li> </ul>			
On not use or store in locations where there are conditions such as gas corrosion (salt, acid, alkali, etc.).			
Before soldering, be sure to preheat components.  The preheating temperature should be set so that the temperature difference between the solder temperature and chip temperature does not exceed 150°C.			
Soldering corrections after mounting should be within the range of the conditions determined in the specifications. If overheated, a short circuit, performance deterioration, or lifespan shortening may occur.			
When embedding a printed circuit board where a chip is mounted to a set, be sure that residual stress is not given to the chip due to the overall distortion of the printed circuit board and partial distortion such as at screw tightening portions.			
Self heating (temperature increase) occurs when the power is turned ON, so the tolerance should be sufficient for the set thermal design.			
Carefully lay out the coil for the circuit board design of the non-magnetic shield type.  A malfunction may occur due to magnetic interference.			
Use a wrist band to discharge static electricity in your body through the grounding wire.			
On not expose the products to magnets or magnetic fields.			
On not use for a purpose outside of the contents regulated in the delivery specifications.			
The products listed on this catalog are intended for use in general electronic equipment (AV equipment, telecommunications equipment, home appliances, amusement equipment, computer equipment, personal equipment, office equipment, measurement equipment, industrial robots) under a normal operation and use condition.  The products are not designed or warranted to meet the requirements of the applications listed below, whose performance and/or quality require a more stringent level of safety or reliability, or whose failure, malfunction or trouble could cause serious damage to society, person or property.			
If you intend to use the products in the applications listed below or if you have special requirements exceeding the range or conditions			

- (1) Aerospace/Aviation equipment
- (2) Transportation equipment (cars, electric trains, ships, etc.)
- (3) Medical equipment
- (4) Power-generation control equipment

set forth in the each catalog, please contact us.

- (5) Atomic energy-related equipment
- (6) Seabed equipment
- (7) Transportation control equipment

- (8) Public information-processing equipment
- (9) Military equipment
- (10) Electric heating apparatus, burning equipment
- (11) Disaster prevention/crime prevention equipment
- (12) Safety equipment
- (13) Other applications that are not considered general-purpose applications

When designing your equipment even for general-purpose applications, you are kindly requested to take into consideration securing protection circuit/device or providing backup circuits in your equipment.



#### **3-terminal Filters**

#### For signal line

Product compatible with RoHS directive
Halogen-free
Compatible with lead-free solders

# **Overview of MEM2012F Type**

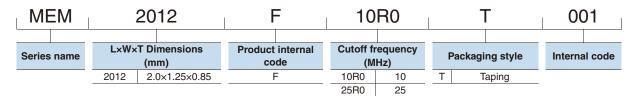
#### FEATURES

- Multilayer chip EMC filter.
- O Monolithic structure makes it highly reliable.
- Olosed magnetic circuit structure makes it possible to achieve high-density mounting without crosstalk.
- O Has sharp attenuation characteristics with excellent EMC suppression.
- Wide range of products compatible with passing frequencies and attenuating frequencies.
- $\bigcirc \pi$  type circuit is used.

#### APPLICATION

Noise removal from signal lines of data terminals, digital cameras, computers, game machines, flat TVs, etc.

#### ■ PART NUMBER CONSTRUCTION



#### ■ OPERATING TEMPERATURE RANGE, PACKAGE QUANTITY, PRODUCT WEIGHT

	Temperature range		Package quantity	Individual weight
Туре	Operating	Storage		
	temperature	temperature*		
	(°C)	(°C)	(pieces/reel)	(mg)
MEM2012F	-40 to +85	-40 to +85	4,000	8

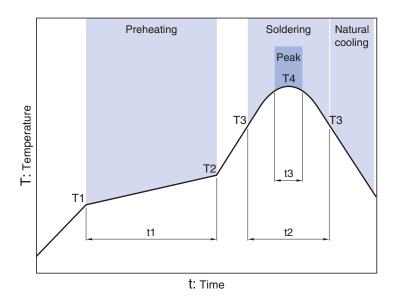
<sup>\*</sup> The Storage temperature range is for after the circuit board is mounted.

RoHS Directive Compliant Product: See the following for more details related to RoHS Directive compliant products. http://product.tdk.com/en/environment/rohs/

O Halogen-free: Indicates that CI content is less than 900ppm, Br content is less than 900ppm, and that the total CI and Br content is less than 1500ppm.



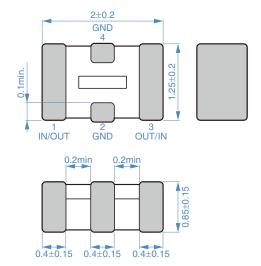
#### ■ RECOMMENDED REFLOW PROFILE



Soldering Preheating Peak Temp. Temp. Temp. Time Time Time T1 T2 T4 t3 Т3 150°C 180°C 60 to 120s 230°C 250 to 260°C 30 to 60s 10s max.



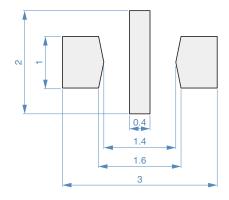
#### ■SHAPE & DIMENSIONS



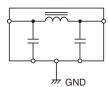


Dimensions in mm

#### ■ RECOMMENDED LAND PATTERN



#### ■ CIRCUIT DIAGRAM



Dimensions in mm



#### **ELECTRICAL CHARACTERISTICS**

#### **CHARACTERISTICS SPECIFICATION TABLE**

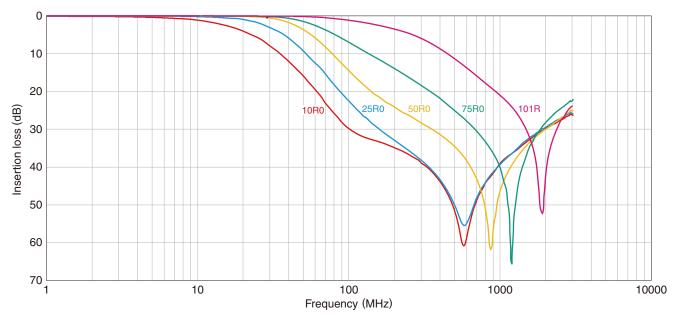
Cutoff frequency	Insertion loss	Rated voltage	Rated current	Part No.
(MHz)	(dB)	(V)max.	(mA)max.	
10	20 [200MHz to 2GHz]	12	200	MEM2012F10R0T001
25	20 [300MHz to 2GHz]	12	200	MEM2012F25R0T001
50	20 [400MHz to 2GHz]	12	200	MEM2012F50R0T001
75	20 [700MHz to 2GHz]	12	200	MEM2012F75R0T001
100	20 [1.5GHz to 2GHz]	12	200	MEM2012F101RT001

#### O Measurement equipment

Measurement item	Product No.	Manufacturer
Frequency characteristics	N5230C	Agilent Technologies

<sup>\*</sup> Equivalent measurement equipment may be used.

#### ☐ INSERTION LOSS VS. FREQUENCY CHARACTERISTICS



 $\bigcirc \ \text{Measurement equipment}$ 

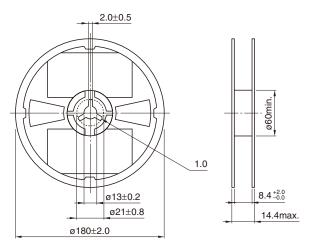
Product No.	Manufacturer	
N5230C	Agilent Technologies	

<sup>\*</sup> Equivalent measurement equipment may be used.



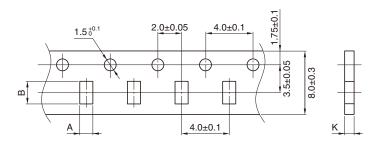
#### **■PACKAGING STYLE**

#### **□REEL DIMENSIONS**



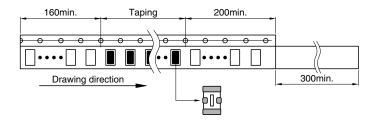
Dimensions in mm

#### **TAPE DIMENSIONS**



Dimensions in mm

Type	Α	В	K
MEM2012F	1.55±0.20	2.30±0.20	1.10max.



Dimensions in mm

### **Mouser Electronics**

**Authorized Distributor** 

Click to View Pricing, Inventory, Delivery & Lifecycle Information:

#### TDK:

<u>MEM2012F10R0T MEM2012F75R0T MEM2012F101RT MEM2012F25R0T MEM2012F50R0T MEM2012F25R0 MEM2012F75R0 MEM2012F101R MEM2012F50R0 MEM2012F10R0 MEM2012F50R0T001 MEM2012F25R0T001 MEM2012F10R0T001 MEM2012F75R0T001 MEM2012F101RT001</u>