Vishay Dale Thin Film

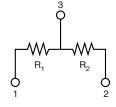
# Molded, SOT-23 Thin Film Resistor, Surface Mount Divider Network





Vishay Dale Thin Film MPM Series Dividers provide ± 2 ppm/°C tracking and a ratio tolerance as tight as 0.01 %, small size, and exceptional stability for all surface mount applications. The standard SOT-23 package format with unity and common standard resistance divider ratios provide easy selection for most applications requiring matched pair resistor elements. The ratios listed are available for off the shelf delivery. If you require a non-standard ratio, consult the applications engineering group as we may be able to meet your requirements.

### **SCHEMATIC**



### **FEATURES**

· Excellent long term ratio stability  $(\Delta R \pm 0.015 \%, 2000 h, +70 °C)$ 



HALOGEN

Ratio tolerances to ± 0.01 %

 Low TCR tracking ± 2 ppm Standard JEDEC TO-236 package variation AB

 Material categorization: for definitions of compliance please see www.vishay.com/doc?99912

**FREE** 

This datasheet provides information about parts that are RoHS-compliant and / or parts that are non RoHS-compliant. For example, parts with lead (Pb) terminations are not RoHS-compliant. Please see the information / tables in this datasheet for details

#### TYPICAL PERFORMANCE

	ABSOLUTE	TRACKING	
TCR	25	2	
	<b>ABSOLUTE</b>	RATIO	
TOL.	0.1	0.05	

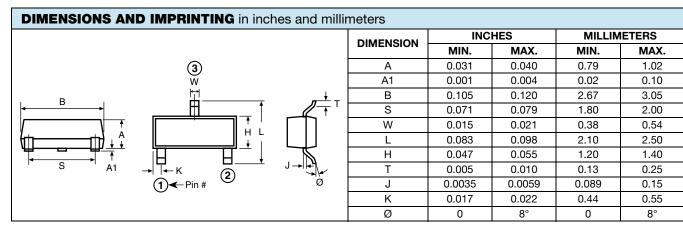
STANDARD DIVIDER RATIO (R <sub>2</sub> /R <sub>1</sub> )						
RATIO	$R_2(\Omega)$	R <sub>1</sub> (Ω)		RATIO	$R_2(\Omega)$	$R_1(\Omega)$
100:1	100K	1K		2:1	10K	5K
50:1	50K	1K		2:1	2K	1K
25:1	25K	1K		1:1	100K	100K
20:1	20K	1K		1:1	50K	50K
10:1	20K	2K		1:1	25K	25K
10:1	10K	1K		1:1	10K	10K
9:1	9K	1K		1:1	5K	5K
9:1	900	100		1:1	2.5K	2.5K
6:1	6K	1K		1:1	2K	2K
5:1	10K	2K		1:1	1K	1K
5:1	5K	1K		1:1	500	500
4:1	8K	2K		1:1	250	250
4:1	4K	1K		1:2	5K	10K
3:1	7.5K	2.5K		1:2.5	10K	25K
2:1	50K	25K		1:4	7.5K	30K
2:1	12K	6K		1:9	10K	90K

TEST	SPECIFICATIONS	CONDITIONS	
Material	Passivated nichrome	-	
Pin/Lead Number	3	-	
Resistance Range	250 $\Omega$ to 100 k $\Omega$ per resistor	-	
TCR: Absolute	± 25 ppm/°C	-55 °C to +125 °C	
TCR: Tracking	± 2 ppm/°C (typical)	-55 °C to +125 °C	
Tolerance: Absolute	± 0.05 % to ± 1.0 %	+25 °C	
Tolerance: Ratio	± 0.01 % to 0.5 %	+25 °C	
Power Rating: Resistor	100 mW	Maximum at +70 °C	
Power Rating: Package	200 mW	Maximum at +70 °C	
Stability: Absolute	ΔR ± 0.05 %	2000 h at +70 °C	
Stability: Ratio	ΔR ± 0.015 %	2000 h at +70 °C	
Voltage Coefficient	0.1 ppm/V	-	
Working Voltage	100 V max. not to exceed √P x R -		
Operating Temperature Range	-55 °C to +125 °C	-	
Storage Temperature Range	-55 °C to +150 °C	-	
Noise	< -30 dB	-	
Thermal EMF	0.2 μV/°C	=	
Shelf Life Stability: Absolute	ΔR ± 0.01 %	1 year at +25 °C	
Shelf Life Stability: Ratio	ΔR ± 0.002 %	1 year at +25 °C	

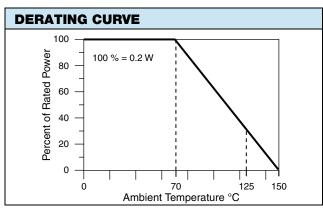
Revision: 23-Oct-2019 Document Number: 60001 For technical questions, contact: thinfilm@vishay.com

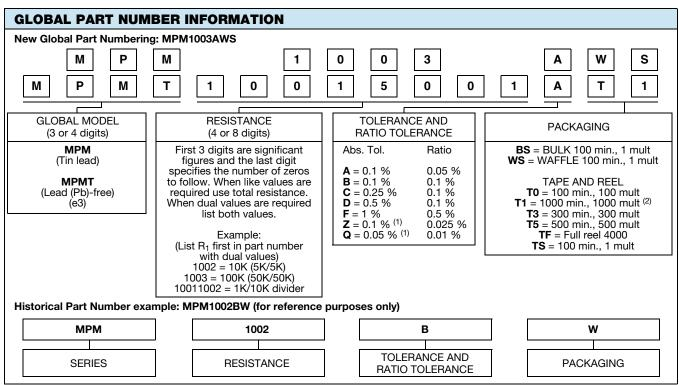


# Vishay Dale Thin Film



MECHANICAL SPECIFICATIONS				
Resistive Element	Passivated nichrome			
Substrate Material	Silicon			
Body	Molded epoxy			
Terminals	Copper alloy			
Lead (Pb)-free Option	100 % matte tin			
Tin Lead Option	Sn85			
Tin Lead and Lead (Pb)-free Finish	Plated			





#### Notes

- (1) Tol. available 1K and up equal values only
- (2) Preferred packaging code



## **Legal Disclaimer Notice**

Vishay

### **Disclaimer**

ALL PRODUCT, PRODUCT SPECIFICATIONS AND DATA ARE SUBJECT TO CHANGE WITHOUT NOTICE TO IMPROVE RELIABILITY, FUNCTION OR DESIGN OR OTHERWISE.

Vishay Intertechnology, Inc., its affiliates, agents, and employees, and all persons acting on its or their behalf (collectively, "Vishay"), disclaim any and all liability for any errors, inaccuracies or incompleteness contained in any datasheet or in any other disclosure relating to any product.

Vishay makes no warranty, representation or guarantee regarding the suitability of the products for any particular purpose or the continuing production of any product. To the maximum extent permitted by applicable law, Vishay disclaims (i) any and all liability arising out of the application or use of any product, (ii) any and all liability, including without limitation special, consequential or incidental damages, and (iii) any and all implied warranties, including warranties of fitness for particular purpose, non-infringement and merchantability.

Statements regarding the suitability of products for certain types of applications are based on Vishay's knowledge of typical requirements that are often placed on Vishay products in generic applications. Such statements are not binding statements about the suitability of products for a particular application. It is the customer's responsibility to validate that a particular product with the properties described in the product specification is suitable for use in a particular application. Parameters provided in datasheets and / or specifications may vary in different applications and performance may vary over time. All operating parameters, including typical parameters, must be validated for each customer application by the customer's technical experts. Product specifications do not expand or otherwise modify Vishay's terms and conditions of purchase, including but not limited to the warranty expressed therein.

Except as expressly indicated in writing, Vishay products are not designed for use in medical, life-saving, or life-sustaining applications or for any other application in which the failure of the Vishay product could result in personal injury or death. Customers using or selling Vishay products not expressly indicated for use in such applications do so at their own risk. Please contact authorized Vishay personnel to obtain written terms and conditions regarding products designed for such applications.

No license, express or implied, by estoppel or otherwise, to any intellectual property rights is granted by this document or by any conduct of Vishay. Product names and markings noted herein may be trademarks of their respective owners.

# **Mouser Electronics**

**Authorized Distributor** 

Click to View Pricing, Inventory, Delivery & Lifecycle Information:

### Vishay:

 MPMT1001AW
 MPM1001/1003AT1
 MPMT50011002AWS
 MPM10034003BTS
 MPM1001/1003AT5

 MPM1001/9001AT5
 MPM5002BT5
 MPM1001/9001AWS
 MPM2001/8001BT5
 MPMT10015002CWS
 MPM2002CT5

 MPM5001/1002DT5
 MPM5001/1002BWS
 MPM1001/1003AWS
 MPM1001/4001AWS
 MPM1001BWS

 MPM2001/8001AT5
 MPMT5001/1002DT5
 MPM1001/9001BWS
 MPM1001/5002CWS
 MPM2001/8001DT5

 MPM2001/1002AT5
 MPM1002/7002AT5
 MPM5001/1002AWS
 MPM10027002AWS
 MPM10011003AT5

 MPM20018001BTS
 MPM15000FTS
 MPM50011002DT5
 MPM20018001AT5
 MPM10011003AT5

 MPM20018001BT5
 MPM10015002CWS
 MPM10019001AWS
 MPM25021002BT1