Transient Voltage Suppression Diodes Surface Mount – 3000W > SMDJ-HRA Series

SMDJ-HRA Series





Description

The SMDJ-HRA High Reliability series is designed specifically to protect sensitive electronic equipment from voltage transients induced by lightning and other transient voltage events. These are available with a variety of upscreening options for enhanced reliability.

Agency Approvals

AGENCY	AGENCY FILE NUMBER
<i>I</i> R ®	E230531

Maximum Ratings and Thermal Characteristics (T_a =25°C unless otherwise noted)

Parameter	Symbol	Value	Unit
Peak Pulse Power Dissipation at T_A =25°C by 10/1000 μ s waveform (Fig.1)(Note 1), (Note 2)	P _{PPM}	3000	W
Power Dissipation on infinite heat sink at T_L =50°C	P _{M(AV)}	6.5	W
Peak Forward Surge Current, 8.3ms Single Half Sine Wave (Note 3)	I _{FSM}	300	А
Maximum Instantaneous Forward Voltage at 100A for Unidirectional only	V _F	3.5	V
Operating Junction and Storage Temperature Range	T _J , T _{STG}	-65 to 150	°C
Typical Thermal Resistance Junction to Lead	R _{wL}	15	°C/W
Typical Thermal Resistance Junction to Ambient	R _{uJA}	75	°C/W

Notes:

- 1. Non-repetitive current pulse , per Fig. 3 and derated above $\rm T_{\rm A} = 25^{\rm o}C$ per Fig. 2.
- 2. Mounted on copper pad area of 0.31x0.31" (8.0 x 8.0mm) to each terminal.
- Measured on 8.3ms single half sine wave or equivalent square wave for unidirectional components only, duty cycle=4 per minute maximum.

Features

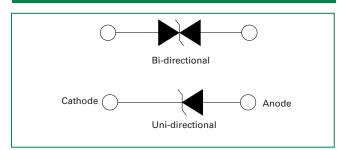
- High reliability devices with fabrication and assembly lots traceability
- Enhanced reliability screening options are available in reference to MIL-PRF-19500. Refer to screen process table for more detail on screening options
- SMT for minimal board footprint
- Low profile package
- Built-in strain relief
- $V_{BR} @T_J = V_{BR} @25^{\circ}C \times (1 + \alpha T \times (T_J 25))$

(αT:Temperature Coefficient)

- Glass passivated chip junction
- 3000W peak pulse power capability at 10/1000µs waveform, repetition rate (duty cycles):0.01%
- Fast response time: typically less than 1.0ps from 0V to BV min

- Excellent clamping capability
- Low incremental surge resistance
- Typical I_R ≤ 2µA for V_R > 10V
- High Temperature soldering guaranteed: 260°C/40 seconds at terminals
- UL Recognized compound meeting flammability rating V-0
- Meet MSL level1, per J-STD-020, LF maximun peak of 260°C
- Matte tin lead-free plated
- Halogen free and RoHS compliant
- 2nd level interconnect is Pb-free per IPC/JEDEC J-STD-609A.01

Functional Diagram



Applications

1

SMDJ-HRA components are ideal for the high reliability protection of I/O Interfaces, V_{cc} bus and other vulnerable circuits used in Telecom, Computer, Industrial and Consumer electronic applications.

Transient Voltage Suppression Diodes Surface Mount – 3000W > SMDJ-HRA Series



Electrical Characteristics

Part Number (Uni)	Part Number (Bi)	Mar	king	Reverse Stand off Voltage V	Volta	down ge V _{BR} s) @ I _T	Test Current I _⊤	Maximum Clamping Voltage V _c @	Maximum Peak Pulse Current I	Maximum Reverse Leakage I _R @ V_	Agency Approval
, , , , , , , , , , , , , , , , , , ,	` '	UNI	ВІ	(Volts)	MIN	MAX	(mA)	(V) ^{pp}	(A) pp	@ V̄	W /
SMDJ5.0A-HRA	SMDJ5.0CA-HRA	RDEH	DDEH	5.0	6.40	7.00	10	9.2	326.1	800	Χ
SMDJ6.0A-HRA	SMDJ6.0CA-HRA	RDGH	DDGH	6.0	6.67	7.37	10	10.3	291.3	800	Χ
SMDJ6.5A-HRA	SMDJ6.5CA-HRA	RDKH	DDKH	6.5	7.22	7.98	10	11.2	267.9	500	Χ
SMDJ7.0A-HRA	SMDJ7.0CA-HRA	PDMH	DDMH	7.0	7.78	8.60	10	12.0	250.0	200	X
SMDJ7.5A-HRA	SMDJ7.5CA-HRA	PDPH	DDPH	7.5	8.33	9.21	1	12.9	232.6	100	Χ
SMDJ8.0A-HRA	SMDJ8.0CA-HRA	PDRH	DDRH	8.0	8.89	9.83	1	13.6	220.6	50	Х
SMDJ8.5A-HRA	SMDJ8.5CA-HRA	PDTH	DDTH	8.5	9.44	10.40	1	14.4	208.3	20	Х
SMDJ9.0A-HRA	SMDJ9.0CA-HRA	PDVH	DDVH	9.0	10.00	11.10	1	15.4	194.8	10	Х
SMDJ10A-HRA	SMDJ10CA-HRA	PDXH	DDXH	10.0	11.10	12.30	1	17.0	176.5	5	X
SMDJ11A-HRA	SMDJ11CA-HRA	PDZH	DDZH	11.0	12.20	13.50	1	18.2	164.8	2	Х
SMDJ12A-HRA	SMDJ12CA-HRA	PEEH	DEEH	12.0	13.30	14.70	1	19.9	150.8	2	X
SMDJ13A-HRA	SMDJ13CA-HRA	PEGH	DEGH	13.0	14.40	15.90	1	21.5	139.5	2	Х
SMDJ14A-HRA	SMDJ14CA-HRA	PEKH	DEKH	14.0	15.60	17.20	1	23.2	129.3	2	Х
SMDJ15A-HRA	SMDJ15CA-HRA	PEMH	DEMH	15.0	16.70	18.50	1	24.4	123.0	2	Х
SMDJ16A-HRA	SMDJ16CA-HRA	PEPH	DEPH	16.0	17.80	19.70	1	26.0	115.4	2	Х
SMDJ17A-HRA	SMDJ17CA-HRA	PERH	DERH	17.0	18.90	20.90	1	27.6	108.7	2	X
SMDJ18A-HRA	SMDJ18CA-HRA	PETH	DETH	18.0	20.00	22.10	1	29.2	102.7	2	X
SMDJ20A-HRA	SMDJ20CA-HRA	PEVH	DEVH	20.0	22.20	24.50	1	32.4	92.6	2	Х
SMDJ22A-HRA	SMDJ22CA-HRA	PEXH	DEXH	22.0	24.40	26.90	1	35.5	84.5	2	Х
SMDJ24A-HRA	SMDJ24CA-HRA	PEZH	DEZH	24.0	26.70	29.50	1	38.9	77.1	2	Х
SMDJ26A-HRA	SMDJ26CA-HRA	PFEH	DFEH	26.0	28.90	31.90	1	42.1	71.3	2	Х
SMDJ28A-HRA	SMDJ28CA-HRA	PFGH	DFGH	28.0	31.10	34.40	1	45.4	66.1	2	Х
SMDJ30A-HRA	SMDJ30CA-HRA	PFKH	DFKH	30.0	33.30	36.80	1	48.4	62.0	2	Х
SMDJ33A-HRA	SMDJ33CA-HRA	PFMH	DFMH	33.0	36.70	40.60	1	53.3	56.3	2	Х
SMDJ36A-HRA	SMDJ36CA-HRA	PFPH	DFPH	36.0	40.00	44.20	1	58.1	51.6	2	Х
SMDJ40A-HRA	SMDJ40CA-HRA	PFRH	DFRH	40.0	44.40	49.10	1	64.5	46.5	2	Х
SMDJ43A-HRA	SMDJ43CA-HRA	PFTH	DFTH	43.0	47.80	52.80	1	69.4	43.2	2	Х
SMDJ45A-HRA	SMDJ45CA-HRA	PFVH	DFVH	45.0	50.00	55.30	1	72.7	41.3	2	Х
SMDJ48A-HRA	SMDJ48CA-HRA	PFXH	DFXH	48.0	53.30	58.90	1	77.4	38.8	2	X
SMDJ51A-HRA	SMDJ51CA-HRA	PFZH	DFZH	51.0	56.70	62.70	1	82.4	36.4	2	Х
SMDJ54A-HRA	SMDJ54CA-HRA	RGEH	DGEH	54.0	60.00	66.30	1	87.1	34.4	2	X
SMDJ58A-HRA	SMDJ58CA-HRA	PGGH	DGGH	58.0	64.40	71.20	1	93.6	32.1	2	X
SMDJ60A-HRA	SMDJ60CA-HRA	PGKH	DGKH	60.0	66.70	73.70	1	96.8	31.0	2	X
SMDJ64A-HRA	SMDJ64CA-HRA	PGMH	DGMH	64.0	71.10	78.60	1	103.0	29.1	2	X
SMDJ70A-HRA	SMDJ70CA-HRA	PGPH	DGPH	70.0	77.80	86.00	1	113.0	26.5	2	X
SMDJ75A-HRA	SMDJ75CA-HRA	PGRH	DGRH	75.0	83.30	92.10	1	121.0	24.8	2	X
SMDJ78A-HRA	SMDJ78CA-HRA	PGTH	DGTH	78.0	86.70	95.80	1	126.0	23.8	2	X
SMDJ85A-HRA	SMDJ85CA-HRA	PGVH	DGVH	85.0	94.40	104.00	1	137.0	21.9	2	X
SMDJ90A-HRA	SMDJ90CA-HRA	PGXH	DGXH	90.0	100.00	111.00	1	146.0	20.5	2	X
SMDJ100A-HRA	SMDJ100CA-HRA	PGZH	DGZH	100.0	111.00	123.00	1	162.0	18.5	2	X
SMDJ110A-HRA	SMDJ110CA-HRA	PHEH	DHEH	110.0	122.00	135.00	1	177.0	16.9	2	X
SMDJ120A-HRA	SMDJ120CA-HRA	PHGH	DHGH	120.0	133.00	147.00	1	193.0	15.5	2	X
SMDJ130A-HRA	SMDJ130CA-HRA	PHKH	DHKH	130.0	144.00	159.00	1	209.0	14.4	2	X

^{1.} For bidirectional type having $V_{_{\rm R}}$ of 10 volts and less, the $I_{_{\rm R}}$ limit is double.

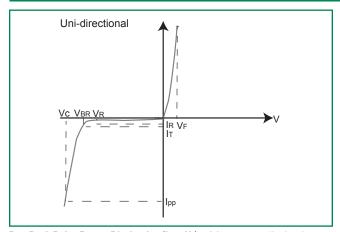
^{2.}SMDJ-HRA voltage binning can be specified by customer's request via contacting Littlefuse service

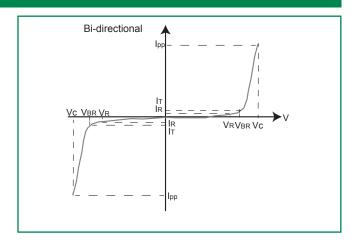
Screen Process

100% Vision Inspection	MIL-STD-750 method 2074
100% High Temperature Storage Life (168hrs,150°C)	MIL-STD-750 method 1031
100% X-RAY inspection	MIL-STD-750 method 2076
100% Temperature Cycle Test (-55 to 150°C, 20 cycles, dwell time 15 min)	MIL-STD-750 method 1051
100% Reflow (2X)	JEDEC J-STD-020
100% Surge Test (2x)	MIL-STD-750 method 4066
100% HTRB 150°C Bias=VR(80% breakdown voltage, 96hrs, and each direction at 96 hrs for Bi-directional products)	MIL-STD-750 method 1038
Final Electrical Test(100% 3 sigma limit, 100% dynamic test and PAT limit)	MIL-STD-750 method 4016.4021.4011

Note: Up-screen program can be specified by customer's request by contacting Littlefuse customer service

I-V Curve Characteristics





- $\mathbf{P}_{_{\mathbf{PPM}}}$ Peak Pulse Power Dissipation ($\mathbf{I}_{\mathbf{PP}} \mathbf{x} \mathbf{V}_{\mathbf{C}}$) Max power dissipation
- V_s Stand-off Voltage Maximum voltage that can be applied to the TVS without operation
- Vs. Breakdown Voltage -- Maximum voltage that flows though the TVS at a specified test current (I,)
- V. Clamping Voltage Peak voltage measured across the suppressor at a specified Ippm (peak impulse current)
- I Reverse Leakage Current -- Current measured at V_B
- V, Forward Voltage Drop for Uni-directional

Ratings and Characteristic Curves (T_A=25°C unless otherwise noted)

Figure 1 - TVS Transients Clamping Waveform

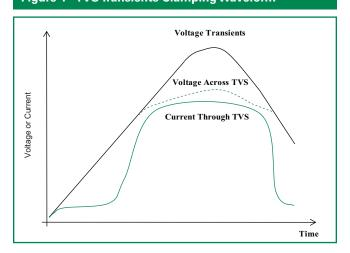
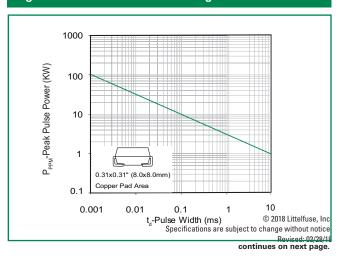


Figure 2 - Peak Pulse Power Rating





Ratings and Characteristic Curves (T_A=25°C unless otherwise noted) (Continued)

Figure 3 - Peak Pulse Power

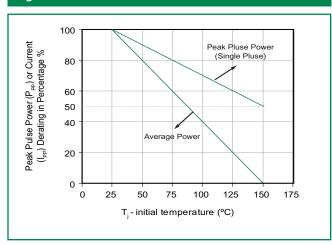


Figure 4 - Pulse Waveform

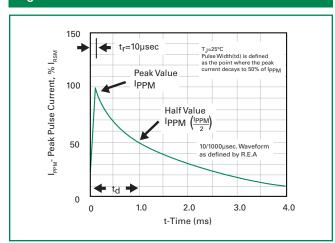


Figure 5 - Typical Junction Capacitance

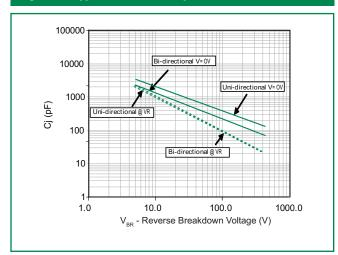


Figure 6 - Steady State Power Derating Curve

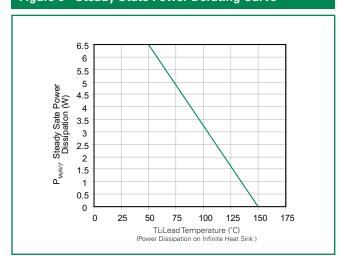
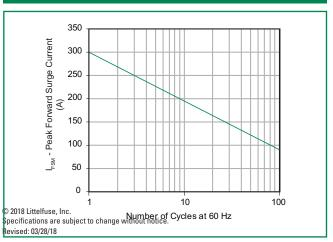


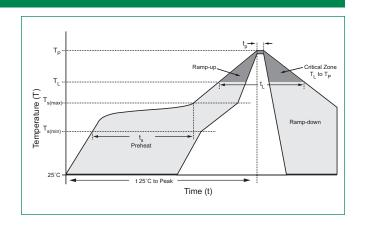
Figure 7 - Maximum Non-Repetitive Peak Forward Surge Current Uni-Directional only





Soldering Parameters

Reflow Co	ndition	Lead-free assembly	
	-Temperature Min (T _{s(min)})	150°C	
Pre Heat	-Temperature Max (T _{s(max)})	200°C	
	-Time (min to max) (t _s)	60 – 180 secs	
Average ra	amp up rate (Liquidus Temp k	3°C/second max	
T _{S(max)} to T _L	- Ramp-up Rate	3°C/second max	
Reflow	-Temperature (T _L) (Liquidus)	217°C	
	-Time (min to max) (t _s)	60 – 150 seconds	
PeakTemp	perature (T _P)	260 ^{+0/-5} °C	
Time with Temperatu	in 5°C of actual peak ure (t _p)	20 - 40 seconds	
Ramp-dov	vn Rate	6°C/second max	
Time 25°C	to peakTemperature (T _P)	8 minutes Max.	
Do not exc	ceed	280°C	



Physical Specifications

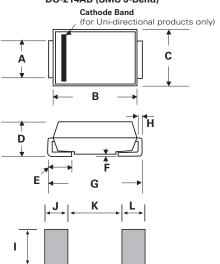
Weight	0.007 ounce, 0.21 grams
Case	JEDEC DO214AB. Molded plastic body over glass passivated junction
Polarity	Color band denotes positive end (cathode) except Bidirectional.
Terminal	Matte Tin-plated leads, Solderable per JESD22-B102

Environmental Specifications

High Temp. Storage	JESD22-A103
HTRB	JESD22-A108
Thermal Shock	JESD22-A106
MSL	JEDEC-J-STD-020, Level 1
H3TRB	JESD22-A101
RSH	JESD22-B106

Dimensions

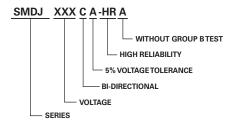
DO-214AB (SMC J-Bend)



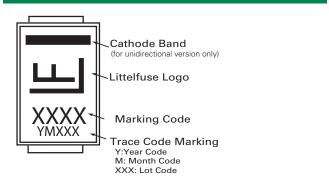
Dimensions	Inc	hes	Millimeters		
Difficusions	Min	Max	Min	Max	
А	0.114	0.126	2.900	3.200	
В	0.260	0.280	6.600	7.110	
С	0.220	0.245	5.590	6.220	
D	0.079	0.103	2.060	2.620	
Е	0.030	0.060	0.760	1.520	
F	0.002	0.008	0.051	0.203	
G	0.305	0.320	7.750	8.130	
Н	0.006	0.012	0.152	0.305	
1	0.129	-	3.300	-	
J	0.094	-	2.400	-	
K	-	0.165		4.200	
L	0.094	-	2.400	-	



Part Numbering System



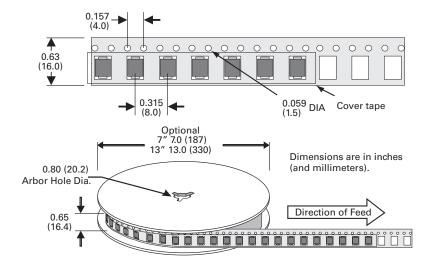
Part Marking System

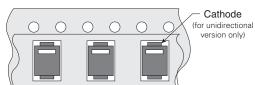


Packaging

Part number	Component Package	Quantity	Packaging Option	Packaging Specification	
SMDJxxxXX-HRA	DO-214AB	3000	Tape & Reel – 16mm tape /13" reel	EIA STD RS-481	
SMDJxxxXX-HRAT7	DO-214AB	500	Tape & Reel – 16mm tape/7" reel	EIA STD RS-481	

Tape and Reel Specification





6

Mouser Electronics

Authorized Distributor

Click to View Pricing, Inventory, Delivery & Lifecycle Information:

Littelfuse:

SMDJ14.0A-HRA SMDJ100.0CA-HRA SMDJ60.0CA-HRA SMDJ30.0CA-HRA SMDJ24.0CA-HRA SMDJ78.0CA-HRA SMDJ51.0CA-HRA SMDJ170.0CA-HRA SMDJ90.0A-HRA SMDJ85.0A-HRA SMDJ43.0CA-HRA SMDJ130.0CA-HRA SMDJ8.5A-HRA SMDJ45.0A-HRA SMDJ43.0A-HRA SMDJ6.5A-HRA SMDJ160.0CA-HRA SMDJ14.0CA-HRA SMDJ40.0A-HRA SMDJ26.0A-HRA SMDJ8.0A-HRA SMDJ30.0A-HRA SMDJ5.0A-HRA SMDJ36.0A-HRA SMDJ24.0A-HRA SMDJ160.0A-HRA SMDJ51.0A-HRA SMDJ100.0A-HRA SMDJ75.0A-HRA SMDJ6.0A-HRA SMDJ8.0CA-HRA SMDJ28.0A-HRA SMDJ54.0CA-HRA SMDJ54.0A-HRA SMDJ22.0CA-HRA SMDJ26.0CA-HRA SMDJ13.0A-HRA SMDJ20.0CA-HRA SMDJ6.5CA-HRA SMDJ16.0A-HRA SMDJ28.0CA-HRA SMDJ7.0CA-HRA SMDJ11.0A-HRA SMDJ78.0A-HRA SMDJ15.0A-HRA SMDJ7.5CA-HRA SMDJ64.0A-HRA SMDJ70.0A-HRA SMDJ33.0A-HRA SMDJ58.0A-HRA SMDJ150.0CA-HRA SMDJ36.0CA-HRA SMDJ130.0A-HRA SMDJ150.0A-HRA SMDJ7.5A-HRA SMDJ5.0CA-HRA SMDJ13.0CA-HRA SMDJ18.0A-HRA SMDJ120.0CA-HRA SMDJ70.0CA-HRA SMDJ10.0A-HRA SMDJ110.0CA-HRA SMDJ75.0CA-HRA SMDJ120.0A-HRA SMDJ48.0CA-HRA SMDJ10.0CA-HRA SMDJ12.0A-HRA SMDJ170.0A-HRA SMDJ17.0CA-HRA SMDJ90.0CA-HRA SMDJ110.0A-HRA SMDJ18.0CA-HRA SMDJ12.0CA-HRA SMDJ48.0A-HRA SMDJ22.0A-HRA SMDJ40.0CA-HRA SMDJ45.0CA-HRA SMDJ17.0A-HRA SMDJ7.0A-HRA SMDJ11.0CA-HRA SMDJ58.0CA-HRA SMDJ9.0CA-HRA SMDJ20.0A-HRA SMDJ6.0CA-HRA SMDJ33.0CA-HRA SMDJ64.0CA-HRA SMDJ8.5CA-HRA SMDJ60.0A-HRA SMDJ85.0CA-HRA SMDJ9.0A-HRA SMDJ16.0CA-HRA SMDJ15.0CA-HRA SMDJ36A-HRA SMDJ10A-HRAT7 SMDJ51CA-HRAT7 SMDJ51CA-HRA SMDJ36A-HRAT7 SMDJ10A-HRA SMDJ14CA-HRA SMDJ85A-HRA