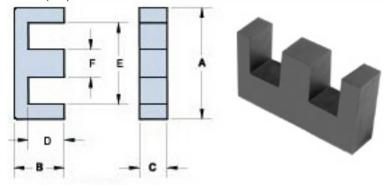
# Fair-Rite Products Corp. Your Signal Solution®

Fair-Rite Products Corp. PO Box J,One Commercial Row, Wallkill, NY 12589-0288 Phone: (888) 324-7748 www.fair-rite.com

#### Fair-Rite Product's Catalog Part Data Sheet, 9478115002 Printed: 2013-07-03





Part Number:	9478115002
Frequency Range:	Dimensions
Description:	78 E CORE
Application:	Inductive Components
Where Used:	Closed Magnetic Circuit
Part Type:	E Cores
Generic Name:	E42/20

## **Mechanical Specifications**

Weight: 112.000(g) per Set

# Part Type Information

EF12.6, EF16, E 187, EF20, EF25, EF32, E33/13, E 375, E42/15, E42/20, E55/21, E65/27

The E core geometry offers an economical design approach for inductive applications in a variety of power designs.

-E cores can be supplied with the center post gapped to a mechanical dimension or an AL value.

-AL value is measured at 1 kHz, B < 10 gauss.

-Weight indicated is per pair or set.

Fair-Rite Products Corp. Your Signal Solution®

# Ferrite Components for the Electronics Industry

Fair-Rite Products Corp. PO Box J.One Commercial Row, Wallkill, NY 12589-0288 Phone: (888) 324-7748 www.fair-rite.com

#### Fair-Rite Product's Catalog Part Data Sheet, 9478115002 Printed: 2013-07-03



## **Mechanical Specifications**

Dim	mm	mm	nominal	inch
		tol	inch	misc.
А	42.00	±0.7	1.654	-
В	21.20	±0.3	0.835	-
С	19.85	±0.35	0.781	-
D	15.15	±0.3	0.596	-
E	29.50	min	1.161	min
F	11.90	±0.3	0.469	-
G	-	-	-	-
Н	-	-	-	-
J	-	-	-	-
К	-	-	-	-

## **Electrical Specifications**

Typical Impedance (Ω)		
Electrical Properties		
A <sub>L</sub> (nH)	5200 ±25%	
Ae(cm <sup>2</sup> )	2.35000	
ΣI/A(cm <sup>-1</sup> )	4.17	
l <sub>e</sub> (cm)	9.79	
V <sub>e</sub> (cm <sup>3</sup> )	23.10000	
A <sub>min</sub> (cm <sup>2</sup> )	2.310	

## Land Patterns

$\vee$	W	Х	Υ	Z
	ref			
-	-	-	-	-
-	-	-	-	-

#### Winding Information

Turns	Wire	1st Wire	2nd Wire
Tested	Size	Length	Length
-	-	-	-

#### **Reel Information**

Tape Width	Pitch	Parts 7 "	Parts 13 "	Parts 14 "
mm	mm	Reel	Reel	Reel
-	-	-	-	-

#### Package Size

Pkg Size
- (-)
(-)

### **Connector Plate**

# Holes	# Rows
-	-

#### Legend

+ Test frequency

Preferred parts, the suggested choice for new designs, have shorter lead times and are more readily available.

The column H(Oe) gives for each bead the calculated dc bias field in oersted for 1 turn and 1 ampere direct current. The actual dc H field in the application is this value of H times the actual NI (ampere-turn) product. For the effect of the dc bias on the impedance of the bead material, see figures 18-23 in the application note How to choose Ferrite Components for EMI Suppression.

A  $\frac{1}{2}$  turn is defined as a single pass through a hole.

I/A - Core Constant

A<sub>e</sub>: Effective Cross-Sectional Area

 $A_{I}$  - Inductance Factor  $\left(\frac{L}{N^{2}}\right)$ 

N/AWG - Number of Turns/Wire Size for Test Coil

I e: Effective Path Length

V<sub>e</sub>: Effective Core Volume

NI - Value of dc Ampere-turns




Fair-Rite Product's Catalog Part Data Sheet, 9478115002 Printed: 2013-07-03



# **Ferrite Material Constants**

Specific Heat	0.25 cal/g/ºC
Thermal Conductivity	3.5 - 4.5 mW/cm - °C
Coefficient of Linear Expansion	8 - 10x10 <sup>-6</sup> /ºC
Tensile Strength	4.9 kgf/mm <sup>2</sup>
Compressive Strength	42 kgf/mm <sup>2</sup>
Young's Modulus	15x10 <sup>3</sup> kgf/mm <sup>2</sup>
Hardness (Knoop)	650
Specific Gravity	$\approx$ 4.7 g/cm <sup>3</sup>
The above quoted properties are typical for Fair-Rit	e MnZn and NiZn ferrites.

See next page for further material specifications.



Fair-Rite Products Corp. PO Box J One Commercial Row, Wallkill, NY 12589-0288 Phone: (888) 324-7748 www.fair-rite.com

A MnZn ferrite specifically designed for power applications for frequencies up to 200 kHz.

RFID rods, toroids, U cores, and E&I cores are all available in 78 material.

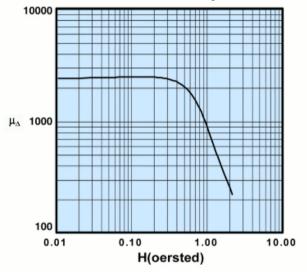
#### Fair-Rite Product's Catalog Part Data Sheet, 9478115002 Printed: 2013-07-03



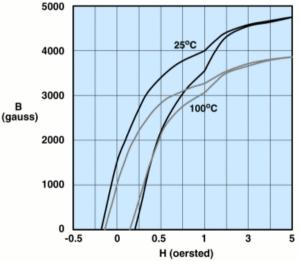
#### claration 78 Material Characteristics:

Property	Unit	Symbol	Value
Initial Permeability @ B < 10 gauss		μ	2300
Flux Density	gauss	в	4800
@ Field Strength	oersted	н	5
Residual Flux Density	gauss	B,	1500
Coercive Force	oersted	Hc	0.20
Loss Factor	10-6	tan δ/μ	4.5
@ Frequency	MHz		0.1
Temperature Coefficient of Initial Permeability (20 -70°C)	%/°C		1.0
Curie Temperature	°C	Tc	>200
Resistivity	Ωcm	ρ	2x10 <sup>2</sup>

Incremental Permeability vs. H



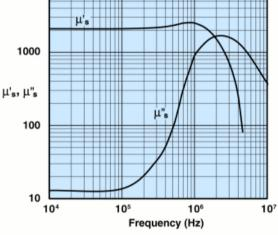
Hysteresis Loop



# µ's 1000

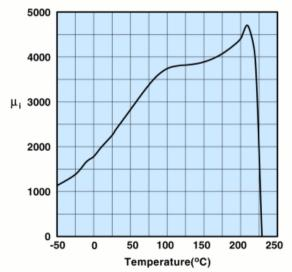
10000

**Complex Permeability vs. Frequency** 



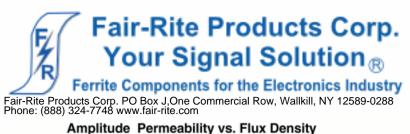
Measured on an 18/10/6mm toroid using the HP 4284A and the HP 4291A.

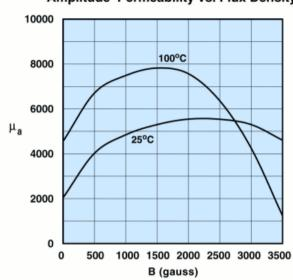




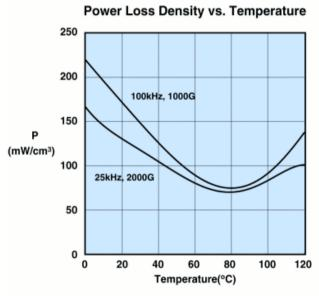
Measured on an 18/10/6mm toroid at 100kHz.

Measured on an 18/10/6mm toroid at 10kHz.





Measured on an 18/10/6mm toroid at 10kHz.

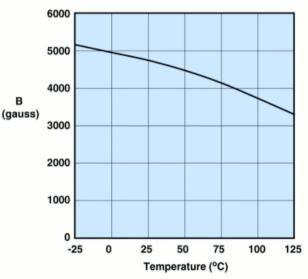


Measured on an 18/10/6mm toroid using the Clarke Hess 258 VAW.

#### Fair-Rite Product's Catalog Part Data Sheet, 9478115002 Printed: 2013-07-03 Material Declaration Power Loss Density vs. Flux Density 10000 200kHz 1000 100kHz 50kHz Ρ 100 (mW/cm<sup>3</sup>) 25kHz 10 1 100 1000 10000 B (gauss)

Measured on an 18/10/6mm toroid using the Clarke Hess 258 VAW at 100°C

Flux Density vs. Temperature



Measured on an 18/10/6 mm toroid at 10kHz and H=5 oersted.

# **Mouser Electronics**

Authorized Distributor

Click to View Pricing, Inventory, Delivery & Lifecycle Information:

Fair-Rite: 9478115002