Circuit Breaker for Equipment thermal, Rocker actuation, 2 pole



illuminated Green transparent White, lettered



non-illuminated white



illuminated Red transparent

See below:

Approvals and Compliances

Description

- Thermal circuit breaker
- 2-pole
- Snap-in version
- Positively trip-free release
- Method of operation acc. to IEC: S-type
- Different rocker colours
- Wide current range

Unique Selling Proposition

- Unique UL rating of 277 VAC
- Finely graded rated currents
- High configurability (rocker colours, lettering, illumination)
- IP65 with optional cover

Applications

- Power tools
- Medical and laboratory equipment
- Industrial appliances
- Equipment for construction
- Cleaning equipment
- Commercial and household kitchen appliances
- Industrial Power
- Industrial lighting arrays

Other versions on request

- White front cover

Weblinks

pdf data sheet, html datasheet, General Product Information, Distributor-Stock-Check, Detailed request for product, Product News

Technical Data

Rated Voltage AC	IEC: 240 VAC
	UL/CSA: 277 VAC
Rated Voltage DC	60 VDC
Rated current range AC	0.05 - 20 A
Conditional short circuit capacity Inc	IEC 60934: 0.0520 A: 2 kA, SC (C1) @ 240 VAC
Degree of Protection	from front side IP40 acc. to IEC 60529
Dielectric Strength	50 Hz: > 2.5 kV Impulse 1.2/50 μs: > 4 kV
Insulation Resistance	500 VDC > 100 MΩ
Lifetime	mechanical: 50'000 switching cycles
	AC: 1 x lr, cos φ 0.6: 50'000 switching cycles
	DC: 1 x Ir, L/R = 2 - 3 ms: 50'000 switching cycles

Overload	IEC: min. 40 trips
	@ 6 x lr, cos φ 0.6
	UL / CSA: min. 50 trips
	@ 1.5 x lr, cos φ 0.75
Allowable Operation Temp.	-30 °C to 60 °C
Vibration Resistance	± 0.75 mm @ 10 - 60 Hz
	acc. to IEC 60068-2-6, test Tc
	10 G @ 60 - 500 Hz
	acc. to IEC 60068-2-6, test Tc
Shock Resistance	30 G / 18ms
	acc. to IEC 60068-2-27, test Ea
Tripping Type	Thermal
Actuation Type	Rocker
Weight	29.0 - 31.5g

Approvals and Compliances

Detailed information on product approvals, code requirements, usage instructions and detailed test conditions can be looked up in Details about Approvals

SCHURTER products are designed for use in industrial environments. They have approvals from independent testing bodies according to national and international standards. Products with specific characteristics and requirements such as required in the automotive sector according to IATF 16949, medical technology according to ISO 13485 or in the aerospace industry can be offered exclusively with customer-specific, individual agreements by SCHURTER.

Approvals

The approval mark is used by the testing authorities to certify compliance with the safety requirements placed on electronic products. Approval Reference Type: TA35

Approval Logo	Certificates	Certification Body	Description
_DVE	VDE Approvals	VDE	VDE Certificate Number: 40019754
c FU °us	UL Approvals	UL	UL File Number: E71572
(W)	CCC Approvals	CCC	CCC Certificate Number: 2013010307598660

Product standards

Product standards that are referenced

Organization	Design	Standard	Description
<u>IEC</u>	Designed according to	IEC 60934	Circuit-breakers for equipment (CBE)
(UL)	Designed according to	UL 1077	Standard for Supplementary Protectors for Use in Electrical Equipment
GF Group	Designed according to	CSA C22.2 No. 235	Supplementary Protectors
(W)	Designed according to	GB 17701	Circuit-breaker for equipment

Application standards

Application standards where the product can be used

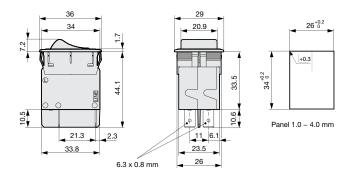
Organization	Design	Standard	Description
<u>IEC</u>	Designed for applications acc.	IEC/UL 60950	IEC 60950-1 includes the basic requirements for the safety of information technology equipment.

Compliances

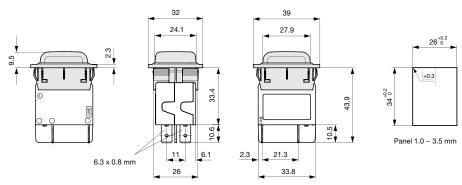
The product complies with following Guide Lines

Identification	Details	Initiator	Description
C€	CE declaration of conformity	SCHURTER AG	The CE marking declares that the product complies with the applicable requirements laid down in the harmonisation of Community legislation on its affixing in accordance with EU Regulation 765/2008.
RoHS	RoHS	SCHURTER AG	Directive RoHS 2011/65/EU, Amendment (EU) 2015/863
5 0	China RoHS	SCHURTER AG	The law SJ $/T$ 11363-2006 (China RoHS) has been in force since 1 March 2007. It is similar to the EU directive RoHS.
REACH	REACH	SCHURTER AG	On 1 June 2007, Regulation (EC) No 1907/2006 on the Registration, Evaluation, Authorization and Restriction of Chemicals 1 (abbreviated as "REACH") entered into force.

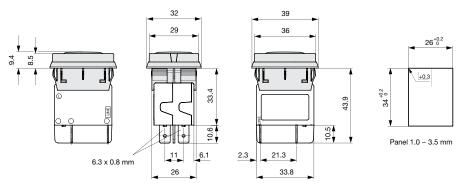
Dimension [mm]



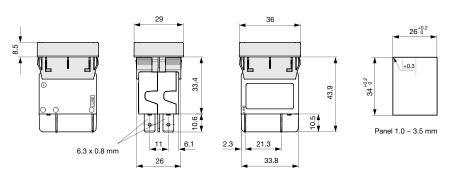
TA35 without protection cover



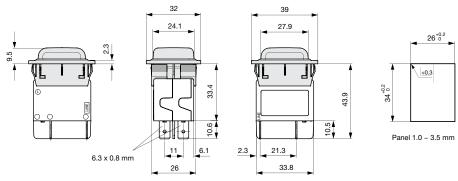
TA35 with factory mounted transparent protection cover CZM21, IP65



TA35 with factory mounted transparent protection cover and raised collar CZM23, IP65



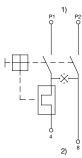
TA35 with factory mounted raised collar CZM24, IP40



TA35 with factory mounted transparent antibacterial protection cover CZM25, IP65

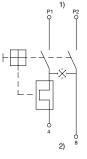
Diagrams

2-pole, 1 bimetal, illuminated

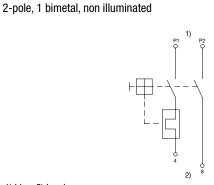


1) Line, 2) Load Codepos AAA = C12, C14, C17, C18, C19

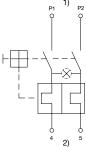
2-pole, 2 bimetal, illuminated



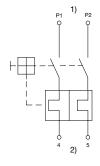
1) Line, 2) Load Codepos AAA = CBT, CET



2-pole, 2 bimetal, non illuminated



1) Line, 2) Load Codepos AAA = C32, C34, C37, C38, C39



1) Line, 2) Load Codepos AAA = CBD, CED

The keys / codepos are listed in the key table of the basic function for selection.

CRUS CSA C22.2 235 IEC 60934 O.0520 A 277 V 60 V 277 V 60 V 60 V 60 V 60 V 60 V 60 V	Approval		Rated current	Rated Voltage AC	Rated Voltage DC
IEC 60934 0.0520 A 240 V 60 V	c FL °us	UL 1077	0.0520 A	277 V	60 V
	c FL °us		0.0520 A	277 V	60 V
GB 17701 0.0520 A 240 V 60 V	Ô ^V E	IEC 60934	0.0520 A	240 V	60 V
	(W)	GB 17701	0.0520 A	240 V	60 V

Typical internal resistance per pole

Rated Current [A]	Internal Resistance [Ω]
0.05	200.000
0.1	70.000
0.5	2.750
1.0	0.720
1.5	0.340
2.0	0.187
2.5	0.115
2.8	0.089
3.0	0.059
4.0	0.059
5.0	0.044
6.0	0.028
7.0	0.0142
8.0	0.0142
10.0	0.0109
12.0	0.0086
13.0 *	0.0072
14.0 *	0.0072
15.0 *	0.0056
16.0 *	0.0056
18.0 *	0.0052
20.0 *	0.0052
* 3-Pole max. 12 A	

Effect of ambient temperature

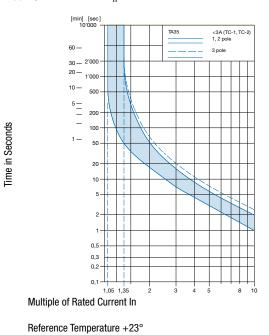
The units are calibrated for an ambient temperature of +23°C. To determine the rated current for a lower or higher ambient temperature, use a correction factor (typical value) from the table below:

Ambient Temperature [°C]	Correction factor
-30	0.76
-20	0.81
0	0.90
+23	1.00
+40	1.03
+50	1.04
+60	1.06

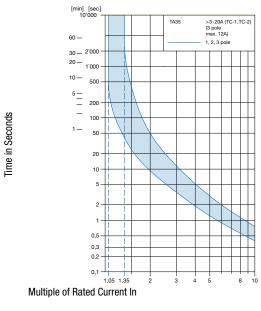
Example: Rated current = 5 A, Environmental temperature = 50 °C --> Correction factor = 1.04, Resulting current = $5.2 \text{ A} \longrightarrow \text{Fount to next higher rated current: } 6 \text{ A}$

Time-Current-Curves

Tripping Characteristics $I_n < 3 A$



Tripping Characteristics I_n 3 -20 A



Reference Temperature +23°

Config. Code

TA35 - CBD B F 120 C0 - CZMXX

The characters are placeholders for the correspondingly keys of selections from the key tables.

TA35 - CBD B F 120 CO - CZMXX = Basic function	1	Rocker colour		Configuration key
Basic function	Configuration	Red		R
	key	White		W
2-pole, 1 bimetal, illuminated 240 V	C12	Orange		Х
2-pole, 1 bimetal, illuminated 120 V	C14	Yellow		Υ
2-pole, 1 bimetal, illuminated 24 V	C17	TAGE ODD D = 100 00 07	A ANOV	
2-pole, 1 bimetal, illuminated 12 V	C18	TA35 - CBD B F 120 C0 - CZ	IVIXX = Legena	
2-pole, 1 bimetal, illuminated 5 V	C19	Legend		Configuration
2-pole, 2 bimetal, illuminated 240 V	C32			key
2-pole, 2 bimetal, illuminated 120 V	C34			
2-pole, 2 bimetal, illuminated 24 V	C37	embossed	- 0	F
2-pole, 2 bimetal, illuminated 12 V	C38			
2-pole, 2 bimetal, illuminated 5 V	C39	white printed	N H	Н
2-pole, 2 bimetal, without illumination	CBD	······································	٥١٥	
2-pole, 1 bimetal, without illumination	CBT		الله الله	
2-pole, 2 bimetal, momentary switch, without illumination	CED	black printed	OFF	K
2-pole, 1 bimetal, momentary switch, without illumination	CET			
TA35 - CBD B F 120 C0 - CZMXX = Rocker colour		white printed	- 0	L
Rocker colour	Configuration key	black printed	- 0	М
Clear transparent	1	400		
Red transparent	3	TA35 - CBD B F 120 C0 - C2	ZMXX = Rated current	
Green transparent	4	Rated current		Configuration
Orange transparent	6			key
Blue transparent	7	0.05 A		Z05
Black	В	0.1 A		J01

Other rated currents on request

Green

Rated current	Configuration key
0.2 A	J02
0.3 A	Jos
0.4 A	J04
0.5 A	JOS
0.8 A	J08
1.0 A	J10
1.2 A	J12
1.5 A	J1!
2.0 A	J2
2.5 A	J25
3.0 A	030
3.5 A	03
4.0 A	04
5.0 A	050
6.0 A	060
7.0 A	070
8.0 A	080
10.0 A	10
12.0 A	120
13.0 A	13

Rated current	Configuration key
14.0 A	140
15.0 A	150
16.0 A	160
18.0 A	180
20.0 A	200
Other rated currents on request	
TA35 - CBD B F 120 CO - CZMXX = Reserve	
Reserve	Configuration key
reserve	C0
TA35 - CBD B F 120 CO - CZMXX = Accessories	
Factory mounted accessories	Configuration key
Without cover	
Transparent cover, IP65	CZM21
Raised collar with transparent cover, IP65	CZM23
Raised collar, IP40	
Raiseu Collai, 1P40	CZM24

For subsequent fitting accessories see:

https://www.schurter.com/pdf/english/typ_TA35_Accessories.pdf

All Variants

Basic function	Rocker colour	Legend	Rated current	Accessories	Config. Code	Order Number
2-pole, 2 bimetal, without illumination	White	embossed	3.0 A	Without cover	TA35-CBDWF030C0	4435.0022
2-pole, 2 bimetal, without illumination	White	black printed	3.0 A	Without cover	TA35-CBDWM030C0	4435.0374
2-pole, 2 bimetal, without illumination	Black	white printed	4.0 A	Without cover	TA35-CBDBH040C0	4435.0276
2-pole, 2 bimetal, without illumination	White	embossed	5.0 A	Without cover	TA35-CBDWF050C0	4435.0039
2-pole, 1 bimetal, without illumination	White	embossed	6.0 A	Without cover	TA35-CBTWF060C0	4435.0042
2-pole, 2 bimetal, illuminated 240 V	Green transparent	white printed	6.0 A	Without cover	TA35-C324H060C0	4435.0265
2-pole, 1 bimetal, without illumination	White	embossed	8.0 A	Without cover	TA35-CBTWF080C0	4435.0046
2-pole, 1 bimetal, without illumination	Black	white printed	8.0 A	Without cover	TA35-CBTBL080C0	4435.0067
2-pole, 2 bimetal, illuminated 240 V	Blue transparent	white printed	8.0 A	Transparent cover, IP65	TA35-C327L080C0-CZM21	4435.0483
2-pole, 1 bimetal, without illumination	Black	white printed	10.0 A	Without cover	TA35-CBTBL100C0	4435.0012
2-pole, 1 bimetal, without illumination	White	embossed	10.0 A	Without cover	TA35-CBTWF100C0	4435.0047
2-pole, 2 bimetal, without illumination	White	black printed	10.0 A	Without cover	TA35-CBDWM100C0	4435.0091
2-pole, 1 bimetal, illuminated 240 V	Green transparent	embossed	10.0 A	Without cover	TA35-C124F100C0	4435.0187
2-pole, 2 bimetal, without illumination	White	embossed	10.0 A	Without cover	TA35-CBDWF100C0	4435.0195
2-pole, 2 bimetal, without illumination	White	embossed	12.0 A	Without cover	TA35-CBDWF120C0	4435.0304
2-pole, 2 bimetal, without illumination	Black	embossed	15.0 A	Without cover	TA35-CBDBF150C0	4435.0347
2-pole, 2 bimetal, without illumination	White	black printed	15.0 A	Raised collar with trans- parent cover, IP65	TA35-CBDWM150C0- CZM23	4435.0423
2-pole, 1 bimetal, without illumination	White	embossed	20.0 A	Without cover	TA35-CBTWF200C0	4435.0002
2-pole, 2 bimetal, without illumination	White	embossed	20.0 A	Without cover	TA35-CBDWF200C0	4435.0013
2-pole, 2 bimetal, without illumination	Black	white printed	20.0 A	Without cover	TA35-CBDBL200C0	4435.0321

Most Popular.

Availability for all products can be searched real-time:https://www.schurter.com/en/Stock-Check/Stock-Check-SCHURTER

Packaging Unit

10 Pcs

Accessories

Description



TA35 Accessories Screw-on collar with cover, IP65

The specifications, descriptions and illustrations indicated in this document are based on current

product selected for their own applications.