

# **DIP Switch with a variety of assortment of Poles and Actuators in Piano Types**

- The sealed bottom prevents flux penetration.
- Gold-plated contacts and terminals ensure high reliability.

RoHS Compliant



### **List of Models**

#### Models in Tube Packages

Type (actuator color)		Piano actuator (short) (Orange)	Piano actuator (long) (Orange)
No. of poles	Quantity per tube	FREE SE	2 3 4 5 5 1 1 2 3 4 5 5 1 1 1 1 1 1 1 1 1 1 1 1 1 1 1 1 1
2	70	A6ER-2101	A6ER-2104
3	50	A6ER-3101	A6ER-3104
4	39	A6ER-4101	A6ER-4104
5	32	A6ER-5101	A6ER-5104
6	27	A6ER-6101	A6ER-6104
7	24	A6ER-7101	A6ER-7104
8	21	A6ER-8101	A6ER-8104
9	19	A6ER-9101	A6ER-9104
10	17	A6ER-0101	A6ER-0104

Note: Order in multiples of the package quantity.

# **Ratings / Characteristics**

Rating (resistive load)		25 mA at 24 VDC 10 μA (minimum current) at 3.5 VDC	
Ambient operating temperature		-20 to +70°C at 60% max. (with no icing or condensation)	
Ambient operating humidity		35% to 95% (at +5 to +35°C)	
Insulation resistance		100 MΩ min. (at 250 VDC with insulation tester)	
Contact resistance (initial value)		200 mΩ max.	
Dielectric strength	Between terminals	500 VAC for 1 min	
Vibration resistance	Malfunction	10 to 55 Hz, 1.5-mm double amplitude	
Shock resistance	Malfunction	300 m/s² min.	
Durability	Electrical	1,000 operations min.	
Washing		Not possible	
Degree of protection		IEC IP40	
Operating force		0.29 to 9.8 N {30 to 1,000 gf}	
Weight		1.01 g (2 poles), 1.51 g (4 poles), 2.00 g (6 poles), 2.51 g (8 poles), 3.02 g (10 poles)	

Piano DIP Switch

#### **Dimensions** (Unit: mm)

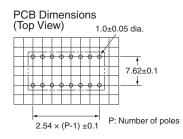


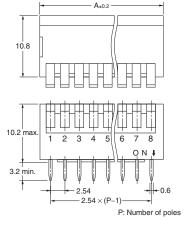


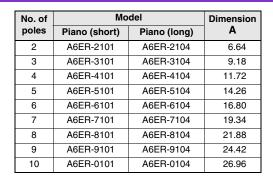


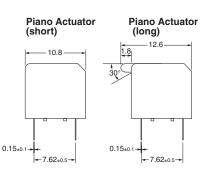
Piano Actuator (Long) A6ER-□104











Note: Unless otherwise specified, a tolerance of ±0.4 mm applies to all dimensions.

## **Internal Connections**

Contact Form (Top View)



# **Safety Precautions**

Be sure to read the Safety precautions common to all DIP Switches for correct use.

Contact: www.omron.com/ecb

Note: Do not use this document to operate the Unit.

**OMRON Corporation** 

**Electronic and Mechanical Components Company** 

Cat. No. A103-E1-06 0316(0207)(O)

Application examples provided in this document are for reference only. In actual applications, confirm equipment functions and safety before using the product.
Consult your OMRON representative before using the product under conditions which are not described in the manual or applying the product to nuclear control systems, railroad

systems, aviation systems, vehicles, combustion systems, medical equipment, amusement machines, safety equipment, and other systems or equipment that may have a serious influence on lives and property if used improperly. Make sure that the ratings and performance characteristics of the product provide a margin of safety for the system or equipment, and be sure to provide the system or equipment with double safety mechanisms.

# **Mouser Electronics**

**Authorized Distributor** 

Click to View Pricing, Inventory, Delivery & Lifecycle Information:

# Omron:

<u>A6ER-2101</u> <u>A6ER-3101</u> <u>A6ER-4101</u> <u>A6ER-5101</u> <u>A6ER-5101</u> <u>A6ER-6101</u> <u>A6ER-7101</u> <u>A6ER-8101</u> <u>A6ER-8101</u> <u>A6ER-0101</u> <u>A6ER-2104</u> A6ER-3104 A6ER-5104 A6ER-6104 A6ER-7104 A6ER-8104 A6ER-9104 A6ER-0104 A6ER-4104