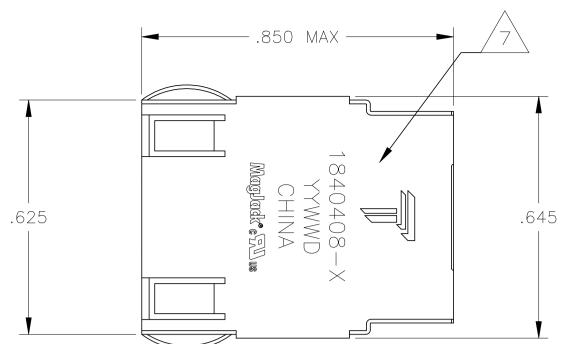
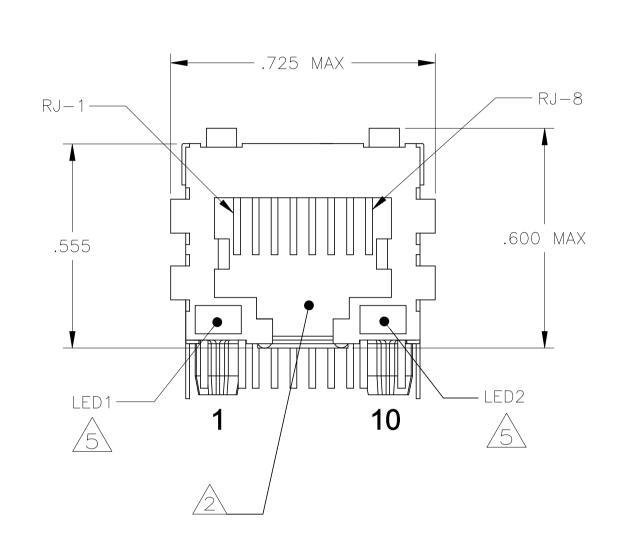
THIS DRAWING AND THE SUBJECT MATTER SHOWN THEREON ARE CONFIDENTIAL AND THE PROPERTY OF BEL/STEWART/TRP CONNECTOR AND SHALL NOT BE REPRODUCED, COPIED, OR USED IN ANY MANNER WITHOUT THE WRITTEN CONSENT OF TRP CONNECTOR.

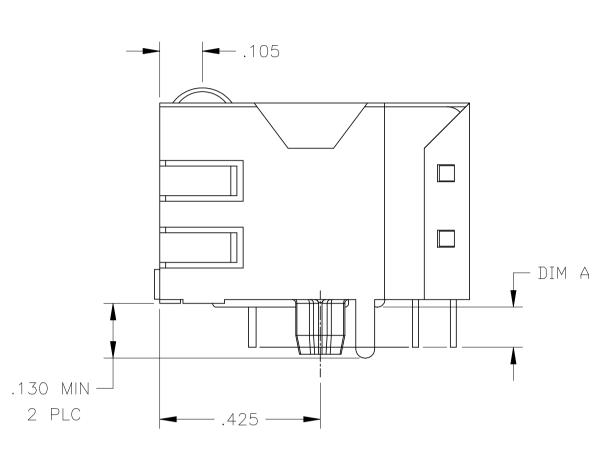
PRODUCT MAY BE PROTECTED BY ONE OR MORE OF THE FOLLOWING US PATENTS: 5736910 5939955 6425781 6428361 6554638 6840817 7123117 7429195 7717749 7808751 6217391 6149050 7924130

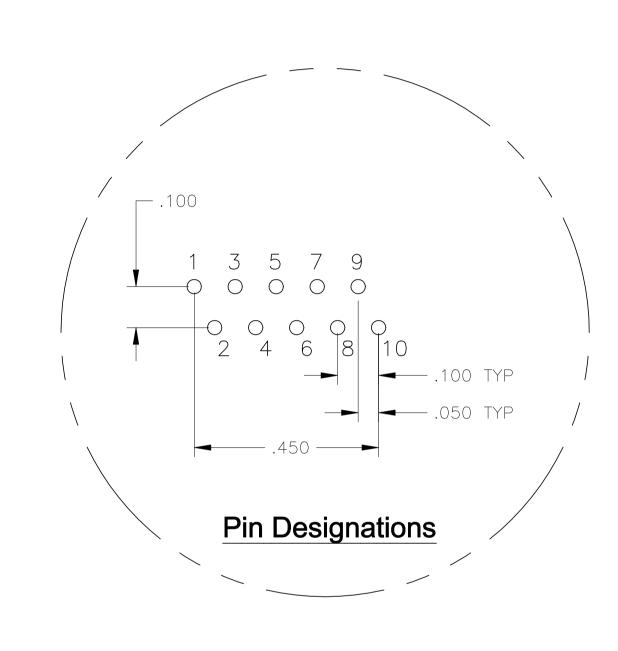
REVISIONS EC-1411035 COMPANY LOGO CHANGE 12JAN2015 | TL | KZ

MECHANICAL:





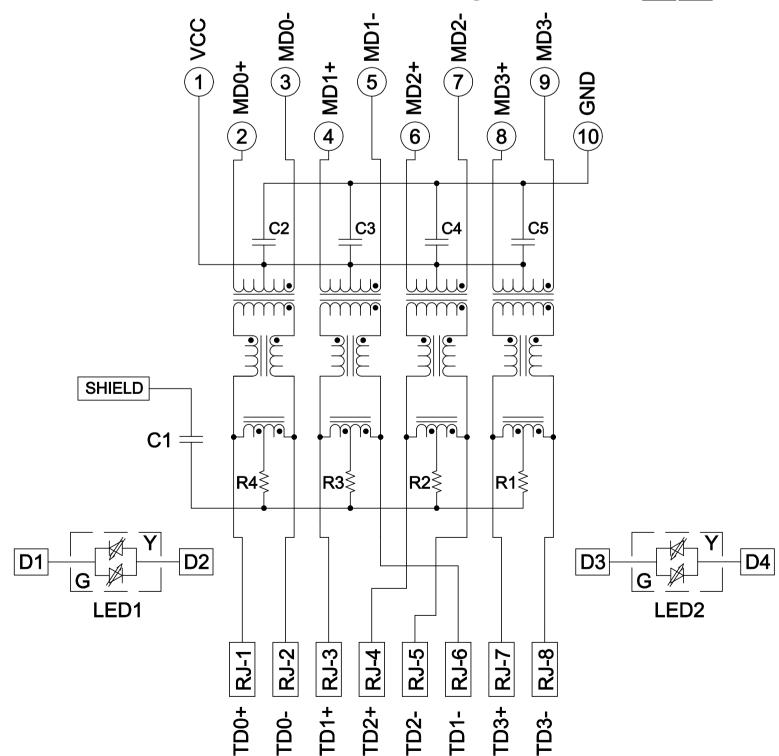


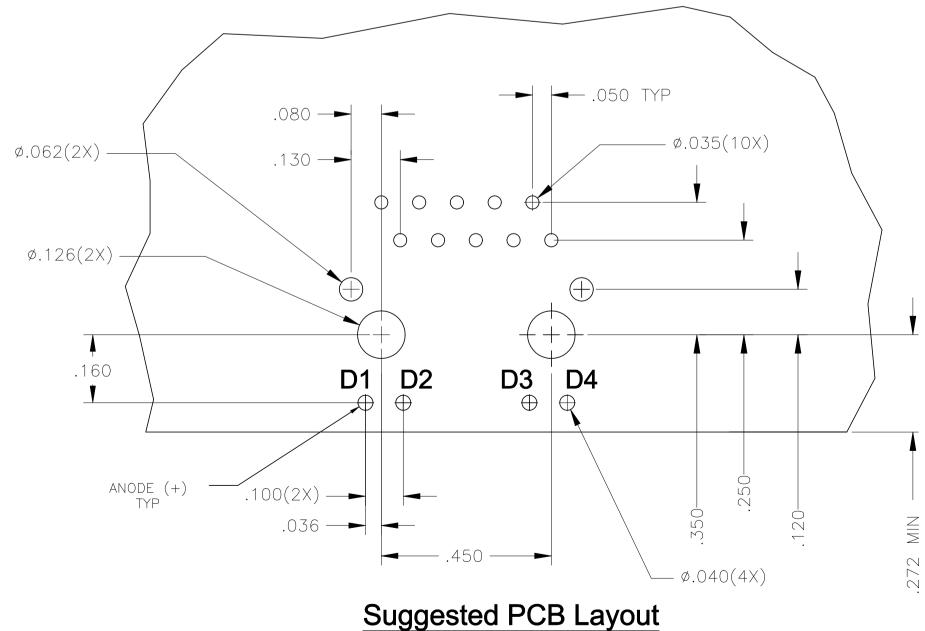


ELECTRICAL:

TRP Connector

4G05ETP1 Series GIGABIT Magnetic Circuit





R1-R4=75 OHMS,1/16W,5% RESISTORS. C1=1000 pF, 2kV DECOUPLING CAPACITOR. C2-C5=0.1uF,5%,50V,X7R,CAPACITORS

(Component Side)

MATERIALS:

HOUSING - THERMOPLASTIC PET POLYESTER FLAMMABILITY RATING UL 94V-0. SHIELD - .010" THICK, C26800 BRASS PREPLATED WITH 30μINCH SEMI-BRIGHT NICKEL. SOLDER TABS POST DIPPED WITH 100μINCH MIN SAC SOLDER. MOD JACK CONTACTS - 0.0157 X 0.018" PHOSPHOR BRONZE, 50μINCH MIN OVERALL NICKEL UNDERPLATE, WITH SELECT 50µINCH MIN HARD GOLD FINISH PLATE SOLDERTAILS WITH 100µINCH MIN MATTE TIN AND/OR SAC SOLDER DIP. LIGHT EMITTING DIODE(LED) - DIFFUSED EPOXY LENS, .020" x .020" CARBON STEEL WIREFRAME LEADS PRE-PLATED WITH 80uINCH SILVER OVER 40µINCH NICKEL UNDERPLATE OVER 40µINCH COPPER UNDERPLATE. POST-PLATED WITH 100uINCH MIN MATTE TIN AND/OR SAC SOLDER DIP OR PURE TIN SOLDER DIP.

RJ45 JACK CAVITY CONFORMS TO FCC RULES AND REGULATIONS PART 68, SUB PART F.

MAGNETICS

-APPLICATION: 10/100/1000 BASE-T, EXTENDED TEMPERATURE

-IMPEDANCE: 100 OHMS

-TURNS RATIO (CHIP:CABLE): 1:1 ALL FOUR PAIRS

-OPEN CIRCUIT INDUCTANCE (OCL): 350μH MIN @100kHz, 0.1VRMS, 8mADC BIAS FROM -40°C TO +85°C, ALL FOUR PAIRS

-ALL FOUR PAIRS BI-DIRECTIONAL

-PERFORMANCE @ 25°C:

INSERTION LOSS (IL): 1.1dB MAX FROM 0.5MHz TO 100MHz

RETURN LOSS (RL): 18dB MIN FROM 0.5MHz TO 40MHz

12-20LOG(f/80)dB MIN FROM 40.1MHz TO 100MHz

CROSSTALK ATTENUATION: 35dB MIN FROM 0.5MHz TO 40MHz

33-20LOG(f/50)dB MIN FROM 40.1MHz TO 100MHz COMMON MODE REJECTION RATIO (CMRR): 30dB MIN FROM 0.5MHz TO 100MHz

-ISOLATION VOLTAGE: COMPLIES WITH IEEE802.3 2002, PARA 40.6.1.1, ITEM a or b.

4. OPERATING TEMPERATURE: FROM -40°C TO +85°C

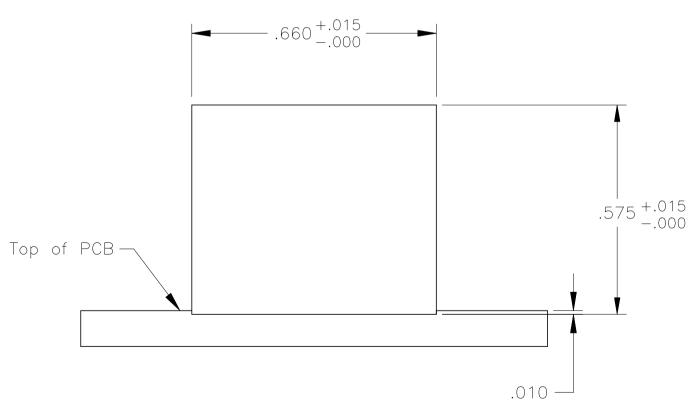
LED IS DRIVEN WITH CONSTANT CURRENT AT APPROX 20mA. LED COLOR: DOMINANT WAVELENGTH (λ D): GREEN 568 nm TYP. at IF=20mA FORWARD VOLTAGE (VF): GREEN 2.2V TYP. at IF=20mA

DOMINANT WAVELENGTH (λ D): YELLOW 588 nm TYP. at IF=20mA FORWARD VOLTAGE (VF): YELLOW 2.1V TYP. at IF=20mA

THE MAGNETICS ARE SYMMETRIC, AND SUPPORT AUTO-MDI/MDIX.

TRP CONNECTOR LOGO, TE CONNECTIVITY PART NUMBER, DATE CODE, COUNTRY OF ORIGIN AND AGENCY APPROVAL MARKING IN APPROXIMATE LOCATION SHOWN.

THESE PARTS ARE RECOMMENDED FOR WAVE SOLDERING PROCESS, PEAK WAVE SOLDERING TEMPERATURE IS 265°C MAX,10 SEC MAX.



Suggested Panel Cutout

.145±.010	GREEN/YELLOW	GREEN/YELLOW	2-1840408-6
.090±.010	GREEN/YELLOW	GREEN/YELLOW	1840408-6
DIMENSION A	LED1 5	LED2/5	PART NUMBER
THIS DRAWING IS A CONTROLLED DOCUMENT.	DWN 29MAY2006 CLOUD ZENG 29MAY2006	o tro	ECTOR DONGGUAN
DIMENSIONS: TOLERANCES UNLESS OTHERWISE SPECIFIED:	MICHAEL ZHANG APVD 29MAY2006 TEDDY XIONG	a bel group	CHINA
0 PLC	MODEL NAME DES	1X1 4G05ETP1 GIGABIT	TAB DOWN W/ LED
3 PLC ± .005 4 PLC ± .005 4 PLC ± -	MAGJACK SIZ	ZE CAGE CODE DRAWING NO	RESTRICTED TO
PRODUCT SPEC APPLICATION SPEC 108-2100 -	SINGLE NON-POE	1 G-184040	8 -
100-2100 -	CUSTOMER DRAWING	SCALE NT	S SHEET OF 1 REV D

Mouser Electronics

Authorized Distributor

Click to View Pricing, Inventory, Delivery & Lifecycle Information:

Bel:

1840408-6 2-1840408-6