Vishay General Semiconductor

High-Current Density Surface Mount Schottky Rectifier



www.vishay.com

DO-214AB (SMC)

PRIMARY CHARACTERISTICS					
Package	DO-214AB (SMC)				
I _{F(AV)}	5.0 A				
V _{RRM}	30 V, 40 V				
I _{FSM}	175 A				
V _F	0.38 V, 0.42 V				
T _J max.	150 °C				
Diode variations	Single die				

FEATURES

- Low profile package
- · Ideal for automated placement
- Guardring for overvoltage protection
- Low power losses, high efficiency
- Very low forward voltage drop
- High surge capability
- Meets MSL level 1, per J-STD-020, LF maximum peak of 260 °C
- Material categorization: for definitions of compliance please see <u>www.vishay.com/doc?99912</u>

TYPICAL APPLICATIONS

For use in low voltage high frequency inverters, freewheeling, DC/DC converters, and polarity protection applications.

MECHANICAL DATA

Case: DO-214AB (SMC)

Molding compound meets UL 94 V-0 flammability rating Base P/N-M3 - halogen-free, RoHS-compliant, and commercial grade

Terminals: Matte tin plated leads, solderable per J-STD-002 and JESD 22-B102

M3 suffix meets JESD 201 class 2 whisker test

Polarity: Color band denotes the cathode end

MAXIMUM RATINGS (T _A = 25 °C unless otherwise noted)						
PARAMETER	SYMBOL	SSC53L SSC54		UNIT		
Device marking code		53L \$54				
Maximum repetitive peak reverse voltage	V _{RRM}	30 40		V		
Maximum RMS voltage	V _{RMS}	21	28	V		
Maximum DC blocking voltage	V _{DC}	30	40	V		
Maximum average forward rectified current at T_L (fig. 1)	I _{F(AV)}	5.0		A		
Peak forward surge current 8.3 ms single half sine-wave superimposed on rated load	I _{FSM}	175		А		
Voltage rate of change (rated V _R)	dV/dt	10 000		V/µs		
Operating junction temperature range	TJ	-65 to +150		°C		
Storage temperature range	T _{STG}	-65 to	°C			





Vishay General Semiconductor

ELECTRICAL CHARACTERISTICS ($T_A = 25 \text{ °C}$ unless otherwise noted)								
PARAMETER	TEST CONDITIONS		SYMBOL	SSC53L		SSC54		UNIT
FARAMETER				TYP.	MAX.	TYP.	MAX.	
Maximum instantaneous forward voltage ⁽¹⁾	5.0 A	T _J = 25 °C	• V-	0.42	0.45	0.45	0.49	v
	5.0 A	T _J = 125 °C		0.33	0.38	0.36	0.42	
Maximum reverse current at rated $V_R^{(2)}$		T _J = 25 °C		-	0.7	-	0.5	mA
		T _J = 125 °C	IR	45	65	40	60	ШA

Notes

 $^{(1)}\,$ Pulse test: 300 μs pulse width, 1 % duty cycle

⁽²⁾ Pulse test: Pulse width \leq 40 ms

THERMAL CHARACTERISTICS ($T_A = 25$ °C unless otherwise noted)						
PARAMETER	SYMBOL	OL SSC53L SSC54				
Typical thermal resistance ⁽¹⁾	$R_{\theta JA}$	60		°C/W		
	$R_{\theta JL}$	20				

Note

⁽¹⁾ Aluminum substrate mounted

ORDERING INFORMATION (Example)						
PREFERRED P/N	UNIT WEIGHT (g)	PREFERRED PACKAGE CODE	BASE QUANTITY	DELIVERY MODE		
SSC53L-M3/57T	0.235	57T	850	7" diameter plastic tape and reel		
SSC53L-M3/9AT	0.235	9AT	3500	13" diameter plastic tape and reel		

RATINGS AND CHARACTERISTICS CURVES (T_A = 25 °C unless otherwise noted)

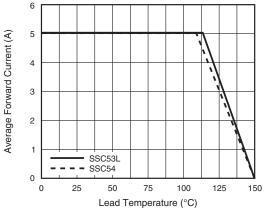


Fig. 1 - Forward Current Derating Curve

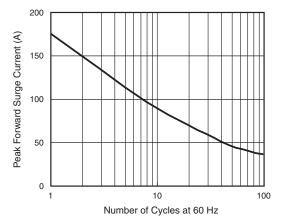


Fig. 2 - Maximum Non-Repetitive Peak Forward Surge Current



Vishay General Semiconductor

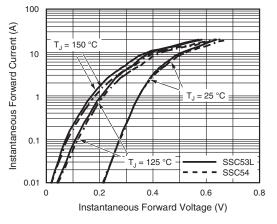


Fig. 3 - Typical Instantaneous Forward Characteristics

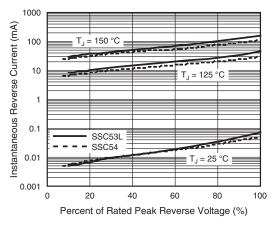
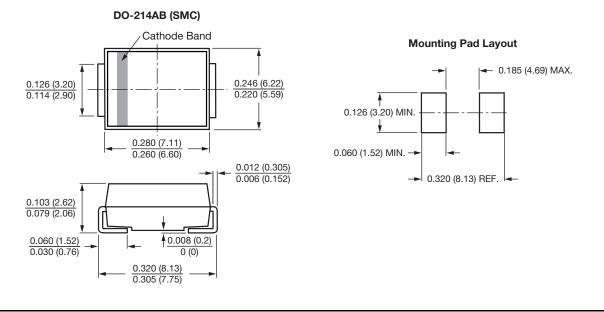


Fig. 4 - Typical Reverse Characteristics

PACKAGE OUTLINE DIMENSIONS in inches (millimeters)



(L0) $V_{sig} = 50 \text{ mV}_{pp}$ $V_{sig} = 10 \text{ mV}_{pp}$ $V_{sig} = 10 \text{ mV}_{pp$

10 000

Fig. 5 - Typical Junction Capacitance

Revision: 07-Jan-15

3

Document Number: 89499

For technical questions within your region: <u>DiodesAmericas@vishay.com</u>, <u>DiodesAsia@vishay.com</u>, <u>DiodesEurope@vishay.com</u> THIS DOCUMENT IS SUBJECT TO CHANGE WITHOUT NOTICE. THE PRODUCTS DESCRIBED HEREIN AND THIS DOCUMENT ARE SUBJECT TO SPECIFIC DISCLAIMERS, SET FORTH AT <u>www.vishay.com/doc?91000</u>



Vishay

Disclaimer

ALL PRODUCT, PRODUCT SPECIFICATIONS AND DATA ARE SUBJECT TO CHANGE WITHOUT NOTICE TO IMPROVE RELIABILITY, FUNCTION OR DESIGN OR OTHERWISE.

Vishay Intertechnology, Inc., its affiliates, agents, and employees, and all persons acting on its or their behalf (collectively, "Vishay"), disclaim any and all liability for any errors, inaccuracies or incompleteness contained in any datasheet or in any other disclosure relating to any product.

Vishay makes no warranty, representation or guarantee regarding the suitability of the products for any particular purpose or the continuing production of any product. To the maximum extent permitted by applicable law, Vishay disclaims (i) any and all liability arising out of the application or use of any product, (ii) any and all liability, including without limitation special, consequential or incidental damages, and (iii) any and all implied warranties, including warranties of fitness for particular purpose, non-infringement and merchantability.

Statements regarding the suitability of products for certain types of applications are based on Vishay's knowledge of typical requirements that are often placed on Vishay products in generic applications. Such statements are not binding statements about the suitability of products for a particular application. It is the customer's responsibility to validate that a particular product with the properties described in the product specification is suitable for use in a particular application. Parameters provided in datasheets and / or specifications may vary in different applications and performance may vary over time. All operating parameters, including typical parameters, must be validated for each customer application by the customer's technical experts. Product specifications do not expand or otherwise modify Vishay's terms and conditions of purchase, including but not limited to the warranty expressed therein.

Except as expressly indicated in writing, Vishay products are not designed for use in medical, life-saving, or life-sustaining applications or for any other application in which the failure of the Vishay product could result in personal injury or death. Customers using or selling Vishay products not expressly indicated for use in such applications do so at their own risk. Please contact authorized Vishay personnel to obtain written terms and conditions regarding products designed for such applications.

No license, express or implied, by estoppel or otherwise, to any intellectual property rights is granted by this document or by any conduct of Vishay. Product names and markings noted herein may be trademarks of their respective owners.

Mouser Electronics

Authorized Distributor

Click to View Pricing, Inventory, Delivery & Lifecycle Information:

Vishay:

<u>SSC54-M3/57T</u> <u>SSC53L-M3/57T</u> <u>SSC54-M3/9AT</u>