

NPH Series

Solid State Medium Pressure Sensors



Applications

- Process control, P-to-I converters
- Pneumatic control systems
- HVAC controls
- Biomedical: Infusion pumps, sphygmomanometers, respirators
- Aerospace: Altimeters, barometers, cabin pressure sensors
- Computer peripherals

Features

- Solid state, high reliability
- Standard TO-8 package suitable for PC board mount
- Low cost, small size
- Available in gauge, absolute, and differential pressure versions
- Media compatible with non-corrosive gases and dry air
- Typical FSO 100 mV @ 1.5 mA
- Thermal accuracy FSO 0.4% typical
- Overpressure capability to five times maximum rated pressure
- Three standard ranges: 15, 30 and 100 psi (1, 2 and 7 bar)
- Nonlinearity 0.05% FSO typical
- Standard 3/16 in OD pressure port
- Ceramic substrate with temperature compensation resistors



NPH Series Specifications

Description

An integrated circuit silicon sensor chip is housed in a standard TO-8 electrical package that is printed circuit board mountable.

The latest techniques in micromachining have been used to ion-implant piezoresistive strain gauges into a wheatstone bridge configuration that is integrally formed on a micromachined silicon diaphragm. As with all NovaSensor silicon sensors, the NPH Series employs SenStable® processing technology, providing excellent

output stability. Constant current excitation to the sensor produces a voltage output that is linearly proportional to the input pressure.

The user can provide standard signal conditioning circuitry to amplify the 100 mV output signal. The sensor is compatible with most non-corrosive gases and dry air.

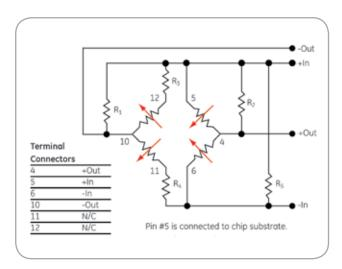
A laser-trimmed, thick-film resistor network on a hybrid ceramic substrate provides temperature compensation.

Parameter	Value	Units	Notes				
General							
Pressure Range	0 to 15	psi	(0 to 1 bar) 0 to 100 kPa				
	0 to 30	psi	(0 to 2 bar) 0 to 200 kPa				
	0 to 100	psi	(0 to 7 bar) 0 to 700 kPa				
Maximum Pressure	4x	rated pressure (8)					
Electrical @ 77°F (25°C) Unless Otherwise Stated							
Input Excitation	1.5	mA	2 mA maximum				
Insulation Resistance	108	Ω	@ 50 VDC				
Input Impedance	4000	Ω	±20%				
Output Impedance	5000	Ω	±20%				
Bridge Impedance	5000	Ω	±20%				
Environmental							
Temperature Range							
Operating ⁽⁹⁾	-40 to 257	°F	(-40°C to 125°C)				
Compensated	32 to 158	°F	(0°C to 70°C)				
Vibration	10	gRMS	20 to 2000 Hz				
Shock	100	g	11 milliseconds				
Life (Dynamic	1×10^{6}	cycles					
Pressure Cycle)							
Mechanical (1)							
Weight	<0.2	OZ	(<5 g)				
Media Compatibility	Non-corrosive gases and clean, dry air						
Wetted Materials							
Top Port	Nickel, gold	Nickel, gold plated Kovar, silicone gel, gold					
	wire, RTV, silicon and glass.						
Bottom Port							
	Gold plated Kovar, silicon, glass and RTV (10)						

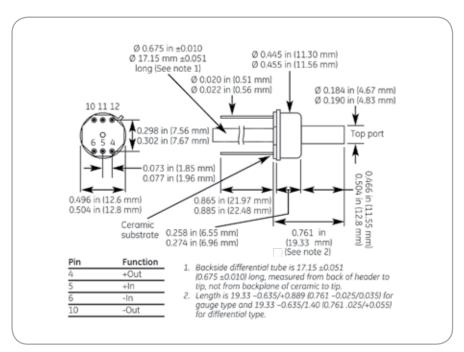
Parameter	Units	Min.	Туре	Max.	Notes		
Performance Parameters(7), Compensated(1), 100, 200 and 700 kPa							
Offset	mV	-2	1	2			
Full Scale Output	mV	75	100	125	2		
Linearity	%FSO	-0.1	0.05	0.1	3		
Hysteresis and Repeatability	%FSO	-0.05	0.01	0.05			
Thermal Accuracy of Offset							
100 kPa	%FSO	-0.6	0.4	0.6	4		
200 and 700 kPa	%FSO	-0.5	0.2	0.5	4		
Thermal Accuracy of FSO							
100 kPa	%FSO	-0.6	0.4	0.6	4		
200 & 700 kPa	%FSO	-0.5	0.2	0.5	4		
Thermal Hysteresis	%FSO	-0.1	0.05	0.1	5		
Short-Term Stability of Offset	μV/V		5		6, 11		
Short-Term Stability of FSO	μV/V		5		6, 11		

- Performance with offset , thermal accuracy of offset , and thermal accuracy of FSO compensation resistors.
- 2. FSO with 1.5 mA input excitation.
- 3. Best fit straight line.
- 4. 32°F to 158°F (0°C to 70°C) with reference to 77°F (25°C)
- 5. 32°F to 158°F (0°C to 70°C), by design.
- 6. Normalized offset/bridge voltage—100 hrs, typical value, not tested in production.
- 7. All values at 77°F (25°C) and at 1.5 mA, unless otherwise noted.
- 8. Topside pressure. Backside pressure maximum pressure is 250 psi (17.23 bar) or 4x rated pressure, whichever is less.
- 9. Reduced performance outside compensation range.
- 10. Backside differential tube is nickel or Kovar.
- 11. Typical specifications are for reference only; absolute values may vary.

NPH Series Specifications



NPH Series schematic diagram




NPH Series package diagram

NPH Series Specifications

Ordering Information

The code number to be ordered may be specified as follows:





Mouser Electronics

Authorized Distributor

Click to View Pricing, Inventory, Delivery & Lifecycle Information:

Amphenol:

<u>NPH-8-700DH NPH-8-700AH NPH-8-700GH NPH-8-100AH NPH-8-100GH NPH-8-100DH NPH-8-200DH NPH-8-200DH NPH-8-200GH</u>