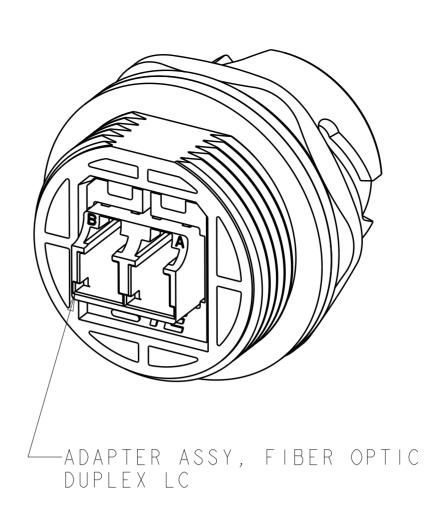


\cap	
1	

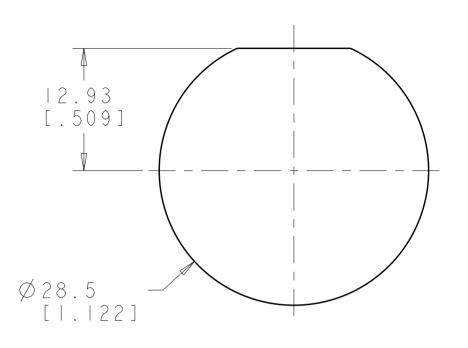


	REVISIONS						
Р	LTR	DESCRIPTION	DATE	DWN	APVD		
	A	REL TO ACTIVE PER ECR-08-029127	IDEC2008	DDE	DDE		
	AI	ECR-13-016190	180C2013	ΚZ	RZ		

1

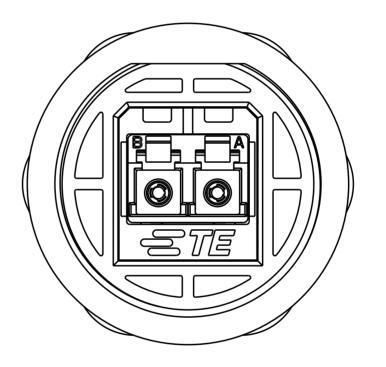
D

С



RECOMMENDED PANEL CUT-OUT MAX PANEL THICKNESS 3.2mm

Ø34 [|.339]



		MUL	LEMODE FIMODE RIPTION	8286 8286 PART	9 -
THIS DRAWING IS A CONTROLLI DIMENSIONS: MM [N] 0 PLC 1 PLC 2 PLC	L CHK CHK M GU APVD ±0.2 ±0.1 ±0.1 -	I 9MAY2005 2MAN I 9MAY2005 RERI I 9MAY2005 spec	KIT, REC	TE Conne	c t i v i t y
MATERIAL -	+- +- +- - - - CUSTOM	ER DRAWING	size cage code drawing $A \begin{array}{c} 2 \\ 0 \\ 0 \\ 7 \\ 7 \\ 9 \\ C \\ - 1 \\ $	NO 8286 9 Scale 5:2 Sheet	RESTRICTED TO

А

В

Mouser Electronics

Authorized Distributor

Click to View Pricing, Inventory, Delivery & Lifecycle Information:

TE Connectivity: <u>1828619-1</u>