

HALOGEN


FREE

Ultrafast Rectifier Surface-Mount

eSMP® Series

DESIGN SUPPORT TOOLS

SMF (DO-219AB)





FEATURES

- · For surface mounted applications
- · Low profile package
- · Ideal for automated placement
- Glass passivated pellet chip junction
- Meets MSL level 1, per J-STD-020, LF maximum peak of 260 °C
- Meets JESD 201 class 2 whisker test
- Wave and reflow solderable
- AEC-Q101 qualified
- Material categorization: for definitions of compliance please see www.vishay.com/doc?99912

MECHANICAL DATA

Case: SMF (DO-219AB)

Polarity: band denotes cathode end

Weight: approx. 15 mg
Packaging codes / options:
18/10K per 13" reel (8 mm tape)
08/3K per 7" reel (8 mm tape)
Circuit configuration: single

PARTS TABLE						
PART	ORDERING CODE	MARKING	REMARKS			
ES07B-M	ES07B-M-18 or ES07B-M-08	GB	Tape and reel			
ES07D-M	ES07D-M-18 or ES07D-M-08	GD	Tape and reel			

ABSOLUTE MAXIMUM RATINGS (T _{amb} = 25 °C, unless otherwise specified)						
PARAMETER	TEST CONDITION	PART	SYMBOL	VALUE	UNIT	
Maximum repetitive peak reverse voltage		ES07B-M	V_{RRM}	100	V	
iwaximum repetitive peak reverse voltage		ES07D-M	V_{RRM}	200	V	
Maximum RMS voltage		ES07B-M	V _{RMS}	70	V	
IMAXIITIUITI NIVIS VOItage		ES07D-M	V _{RMS}	140	V	
Maximum DC blocking voltage		ES07B-M	V_{DC}	100	V	
Maximum DC blocking voltage		ES07D-M	V_{DC}	200	V	
Maximum average forward rectified current	T _L = 109 °C		I _{F(AV)}	1.2	Α	
Maximum average forward rectified current	$T_A = 65 ^{\circ}C^{(1)}$		I _{F(AV)}	0.5	Α	
Peak forward surge current 8.3 ms single half sine-wave	T _L = 25 °C		I _{FSM}	30	Α	

Note

(1) Mounted on epoxy glass PCB with 3 mm x 3 mm Cu pads (≥ 40 µm thick)

THERMAL CHARACTERISTICS (T _{amb} = 25 °C, unless otherwise specified)					
PARAMETER	TEST CONDITION	SYMBOL	VALUE	UNIT	
Thermal resistance junction to ambient air (1)		R _{thJA}	180	K/W	
Operating junction and storage temperature range		T _j , T _{stg}	-55 to 150	°C	

Note

(1) Mounted on epoxy glass PCB with 3 mm x 3 mm Cu pads (≥ 40 µm thick)



ELECTRICAL CHARACTERISTICS (T _{amb} = 25 °C, unless otherwise specified)							
PARAMETER	TEST CONDITION	PART	SYMBOL	MIN.	TYP.	MAX.	UNIT
Instantaneous forward voltage	I _F = 1 A ⁽¹⁾	ES07B-M	V_{F}			0.98	V
		ES07D-M	V_{F}			0.98	V
Maximum DC reverse current at rated DC blocking voltage	T _A = 25 °C	ES07B-M	I _R			10	μΑ
		ES07D-M	I _R			10	μA
	T _A = 100 °C	ES07B-M	I _R			50	μA
		ES07D-M	I _R			50	μA
Reverse recovery time	I _F = 0.5 A, I _R = 1 A, I _{rr} = 0.25 A	ES07B-M	t _{rr}			25	ns
		ES07D-M	t _{rr}			25	ns
Typical capacitance	4 V, 1 MHz	ES07B-M	C _j		4		pF
		ES07D-M	C _j		4		pF

Note

TYPICAL CHARACTERISTICS (T_{amb} = 25 °C, unless otherwise specified)

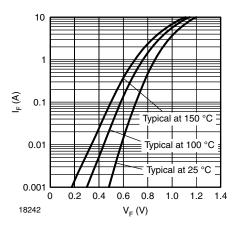


Fig. 1 - Typical Forward Characteristics

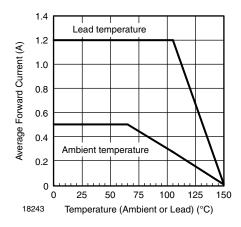


Fig. 2 - Forward Current Derating Curve

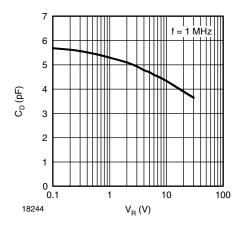


Fig. 3 - Typical Diode Capacitance vs. Reverse Voltage

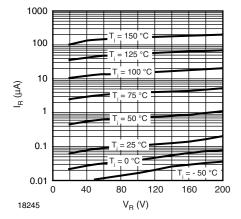
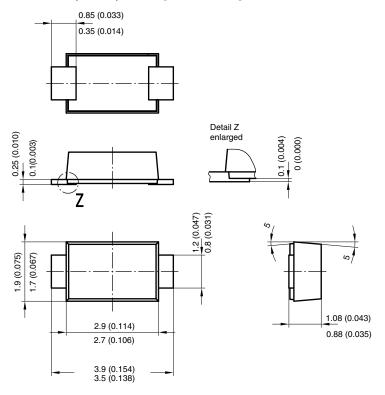


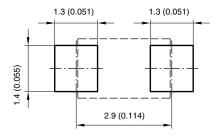
Fig. 4 - Typical Reverse Characteristics

 $^{^{(1)}}$ Pulse test: 300 μs pulse width, 1 % duty cycle

PACKAGE DIMENSIONS in millimeters (inches): SMF (DO-219AB)



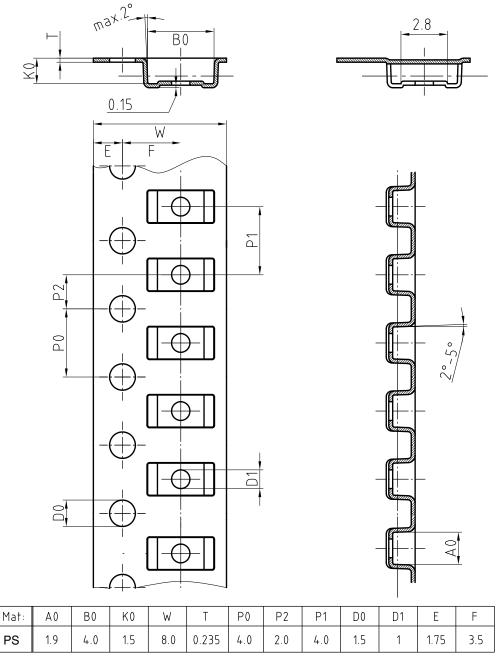
Foot print recommendation:



Created - Date: 15. February 2005 Rev. 3 - Date: 13. March 2007 Document no.: S8-V-3915.01-001 (4)

17247

BLISTER TAPE DIMENSIONS in millimeters: **SMF (DO-219AB)**

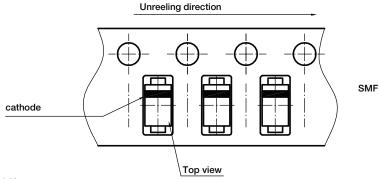


Document-No.: S8-V-3717.02-001 (3)

18513



ORIENTATION IN CARRIER TAPE - SMF (DO-219AB)



Document no.: S8-V-3717.02-003 (4) Created - Date: 09. Feb. 2010

22670



Legal Disclaimer Notice

Vishay

Disclaimer

ALL PRODUCT, PRODUCT SPECIFICATIONS AND DATA ARE SUBJECT TO CHANGE WITHOUT NOTICE TO IMPROVE RELIABILITY, FUNCTION OR DESIGN OR OTHERWISE.

Vishay Intertechnology, Inc., its affiliates, agents, and employees, and all persons acting on its or their behalf (collectively, "Vishay"), disclaim any and all liability for any errors, inaccuracies or incompleteness contained in any datasheet or in any other disclosure relating to any product.

Vishay makes no warranty, representation or guarantee regarding the suitability of the products for any particular purpose or the continuing production of any product. To the maximum extent permitted by applicable law, Vishay disclaims (i) any and all liability arising out of the application or use of any product, (ii) any and all liability, including without limitation special, consequential or incidental damages, and (iii) any and all implied warranties, including warranties of fitness for particular purpose, non-infringement and merchantability.

Statements regarding the suitability of products for certain types of applications are based on Vishay's knowledge of typical requirements that are often placed on Vishay products in generic applications. Such statements are not binding statements about the suitability of products for a particular application. It is the customer's responsibility to validate that a particular product with the properties described in the product specification is suitable for use in a particular application. Parameters provided in datasheets and / or specifications may vary in different applications and performance may vary over time. All operating parameters, including typical parameters, must be validated for each customer application by the customer's technical experts. Product specifications do not expand or otherwise modify Vishay's terms and conditions of purchase, including but not limited to the warranty expressed therein.

Except as expressly indicated in writing, Vishay products are not designed for use in medical, life-saving, or life-sustaining applications or for any other application in which the failure of the Vishay product could result in personal injury or death. Customers using or selling Vishay products not expressly indicated for use in such applications do so at their own risk. Please contact authorized Vishay personnel to obtain written terms and conditions regarding products designed for such applications.

No license, express or implied, by estoppel or otherwise, to any intellectual property rights is granted by this document or by any conduct of Vishay. Product names and markings noted herein may be trademarks of their respective owners.

Mouser Electronics

Authorized Distributor

Click to View Pricing, Inventory, Delivery & Lifecycle Information:

Vishay:

ES07D-M-08 ES07B-M-18 ES07D-M-18 ES07B-M-08