

R.T SERIES CURRENT CONTROL RELAY

UL listed CSA recognized

- **Automatic or Manual Control**
- Start-up Inhibit
- Adjustable Hysteresis
- Multiple Voltages
- **LED Relay Status Indicator**



1. AC Current Control Without Latching:

The output relay is energized when the current (peak current on AC) overshoots the level selected on the potentiometer. It de-energizes when the current falls below the normal current by 5 to 50% or when input power breaks. The hysteresis is controlled by a top mounted potentiometer and its selection does not change the chosen current level.

2. AC Current Control With Latching:

The output relay is energized when the current reaches the selected value and stays latched. The contact between terminal B1 and B2 (or 11 and 9) should be opened or input power to the device interrupted to reset. In this case, it is preferable to reduce the hysteresis 5%.

SPECIFICATIONS:

Input 24 VDC, 24, 48, 110, 220 VAC ±15%, 50/60 Hz 3 VA maximum Power consumption

| CONTROL RANGE | | | PERMITTED | OVERLOAD |
|---|------------------|------------|-------------|------------|
| DC | AC | INPUT | | LESS THAN |
| CURRENT | CURRENT | RESISTANCE | PERMANENTLY | 1 sec Peak |
| 5 to 100 mA | 3.5 to 70.7 mA | 1 ohm | 1.5 V | 5 A |
| 0.05 to 1 A | 0.035 to 0.707 A | 0.1 ohm | 5 A | 17 A |
| 0.5 to 10 A | 0.35 to 7.07 A | 0.01 ohm | 15 A | 55 A |
| Hysteresis selection 5 to 50% of input current | | | | t |

Repeat accuracy ±2% at a constant ambient Response time 100 ms On Make

200 ms On Break SPDT Relav Output Relay ...

Contact material AgCdO

Maximum loading 10 A AC resistive 1 A DC inductive

Maximum switching voltage 250 VAC or DC Relay maximum power rating 2500 VA

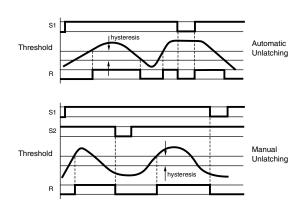
Mechanical life of relay 30 x 10⁴ operations

Electrical life of relay 2 x 10⁵ at 2500 VA resistive load Operating temperature $\dots +14^{\circ}F$ to $+140^{\circ}F$ $-10^{\circ}C$ to $+60^{\circ}C$ Weight 7 oz. (200g)

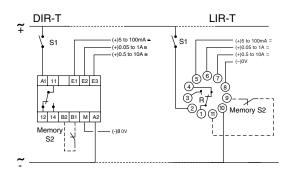
Option: 24 VDC power - the voltage and the measured current must be from separate sources.

Note: It is recommended that the unit be adequately fused.






WIRING DIAGRAM:



Note: Upon energization of the current control IR.T Series Relay, the time delay, which is adjustable from .1 to 10 seconds, inhibits the output relay during start-up periods. The delay time is adjustable via a potentiometer located on the side of the case. Applies to both versions, with and without latching.

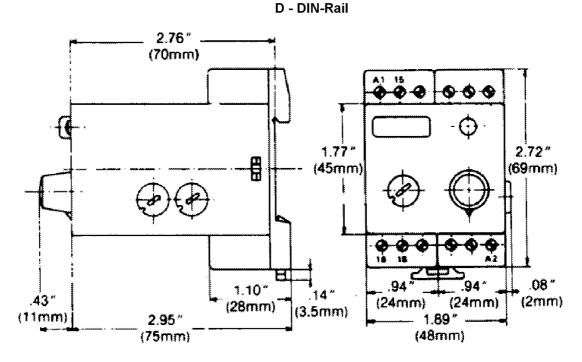


Products and specifications subject to change without notice. Consult factory for application assistance.

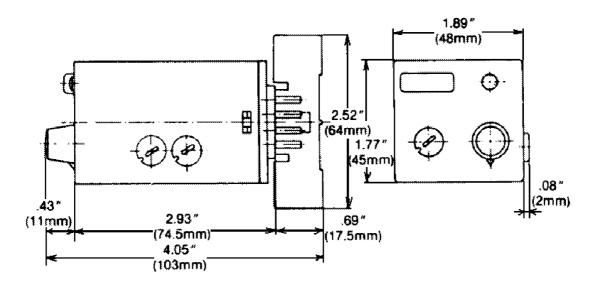
220A = 220VAC

DIMENSIONS:





L & P - Sockets



Products and specifications subject to change without notice.

Consult factory for application assistance.

Mouser Electronics

Authorized Distributor

Click to View Pricing, Inventory, Delivery & Lifecycle Information:

Crouzet:

<u>DIRT110A</u> <u>LIRT110A</u> <u>LIRT220A</u> <u>DIRT220A</u> <u>DIRT24A</u> <u>DIRT24D</u> <u>LIRT24D</u> <u>LIRT24A</u> <u>DIRTSP82110A</u>

DIRTSP8224D