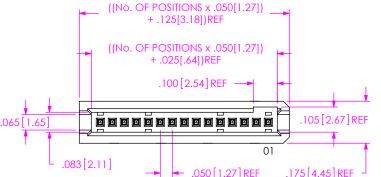
REVISION AL

DO NOT SCALE FROM THIS PRINT

NOTES:

- REPRESENTS A CRITICAL DIMENSION.
- 2. MINIMUM PUSHOUT FORCE: 16 OZ FOR TERMINALS, 12 OZ FOR WELD TABS, AND 8 OZ FOR LOCKING CLIPS.
- 3. MEASURED FROM BEND.
- 4. MAXIMUM TERMINAL BURR: .003 [.08]
- 5. MAXIMUM HEIGHT VARIATION BÈTWÉEN ANY TWO PINS: .005 [.13]. 6. DUE TO THE HIGH AMOUNT OF INSERTION FORCE NEEDED, THE -LC OPTION IS NOT COMPATIBLE WITH AUTO PLACEMENT. SAMTEC RECOMMENDS MANUAL PLACEMENT FOR ALL ASSEMBLIES WITH THE -LC OPTION.



No OF POSITIONS

ALL POSITIONS AVAILABLE -02 THRU -50

LEAD STYLE

-01: T-1R16-01-X-2 THROUGH HOLE -02: T-1R16-01-X-2 SURFACE MOUNT -03: T-1R16-10-X THROUGH HOLE

TFM-1XX-XX-X-S-XX

PLATING SPECIFICATIONS

- -S: 30µ" SELECTIVE GOLD IN CONTACT AREA, MÂTTE TIN ON TAIL
- -F: 3µ" FLASH GOLD IN CONTACT AREA, MATTE TIN ON TAIL
- -L: 15µ" LIGHT GOLD IN CONTACT AREA, MATTE TIN ON TAIL
- -H: 30u" HEAVY GOLD IN CONTACT AREA. 3µ" GOLD ON TAIL
- -T: MATTE TIN CONTACT AND TAIL

OPTION

- -A: ALIGNMENT PIN (USE TFM-XX-S-01-A) (NOT AVAILABLE` WITH -WT OPTION) (SEE FIG 5, SHEET 2)
- -LC: LOCKING CLIP (USE LC-05-TM) (NOT AVAILABLE WITH -WT OPTION) SEE FIG 7, SHEET 3) (SEE NOTE 6)
- -P: PICK AND PLACE PAD (USE PPP-15)
- (SEE FIG 6, SHEET 2) (ONLY AVAILABLE ON -08 THRU -50 POSITIONS, -07 THRU -50 POSITIONS WITH -WT OPTION)
- -K: POLYIMIDE FILM (SEE FIG 3, SHEET 2) (USE K-DOT-.217-.313-.005)
- -WT: WELD TABS (USE WT-25-07-T)
 - (SEE FIG 4, SHEET 2) (AVAILABLE ON -02 THRU -30 POS ONLY) NOT AVAILABLE WITH -A OR -LC OPTIONS)
- -TR: TAPE & REEL
- (SEE SHEET 3, TAPE AND REEL VIEW) ** -SN: SOLDER NAIL (USE WT-27-03)
 - (NOT AVAILABLE WITH -A, -LC, OR -WT OPTIONS) (SEE FIG 8, SHEET 3)

BODY SPECIFICATION -S: SINGLE ROW (USE TFM-XX-S-XX-XX)

** NOT TOOLED

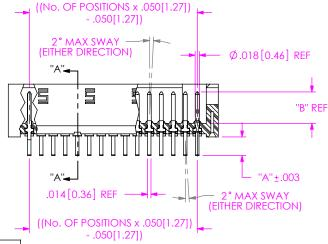
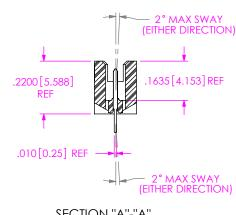
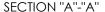


TABLE 1				
POSITION	COPLANARITY			
-02 THRU -29	.004 [.10]			
-030 THRU -39	.006 [.15]			
-40 THRU -50	008 [20]			

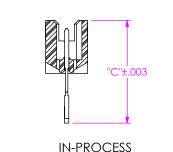
FIG 1 (TFM-115-01-X-S-XX SHOWN)

TABLE 2						
LEAD STYLE	BODY	"A"	"B"	"C"	"E"	
-01	TFM-XX-S-01-XX	.078 [1.98]	.131 [3.33]	.428 [10.87]	.303 [7.70]	
-02	TFM-XX-S-01-XX	N/A	.131 [3.33]	.428 [10.87]	.231 [5.87]	
-03	TFM-XX-S-01-XX	.111 [3.33]	.139 [3.53]	.645 [16.38]	.356 [9.04]	





WRITTEN CONSENT OF SAMTEC, INC.



UNLESS	OTHE	RWISE	SPECIFI	ED,
DIMENS	IONS A	ARE IN	INCHES	
TOLFRA	NCES	ARF.		

DECIMALS ANGLES .XX: ±.01 [.3] .XXX: ±.005 [.13] 2° .XXXX: ±.0020 [.051]

PROPRIETARY NOTE THIS DOCUMENT CONTAINS CONFIDENTIAL AND PROPRIETARY INFORMATION AND ALL DESIGN. MANUFACTURING, REPRODUCTION, USE, PATENT RIGHTS AND SALES RIGHTS ARE EXPRESSLY RESERVED BY SAMTEC, INC. THIS DOCUMENT SHALL NOT BE DISCLOSED, IN WHOLI OR PART, TO ANY UNAUTHORIZED PERSON OR ENTITY NOR REPRODUCED, TRANSFERRED OR INCORPORATED IN ANY OTHER PROJECT IN ANY MANNER WITHOUT THE EXPRESS

DO NOT SCALE DRAWING INSULATOR: LCP, UL 94 V0, COLOR: BLACK TERMINAL: PHOSPHOR BRONZE

SHEET SCALE: 1:0.4

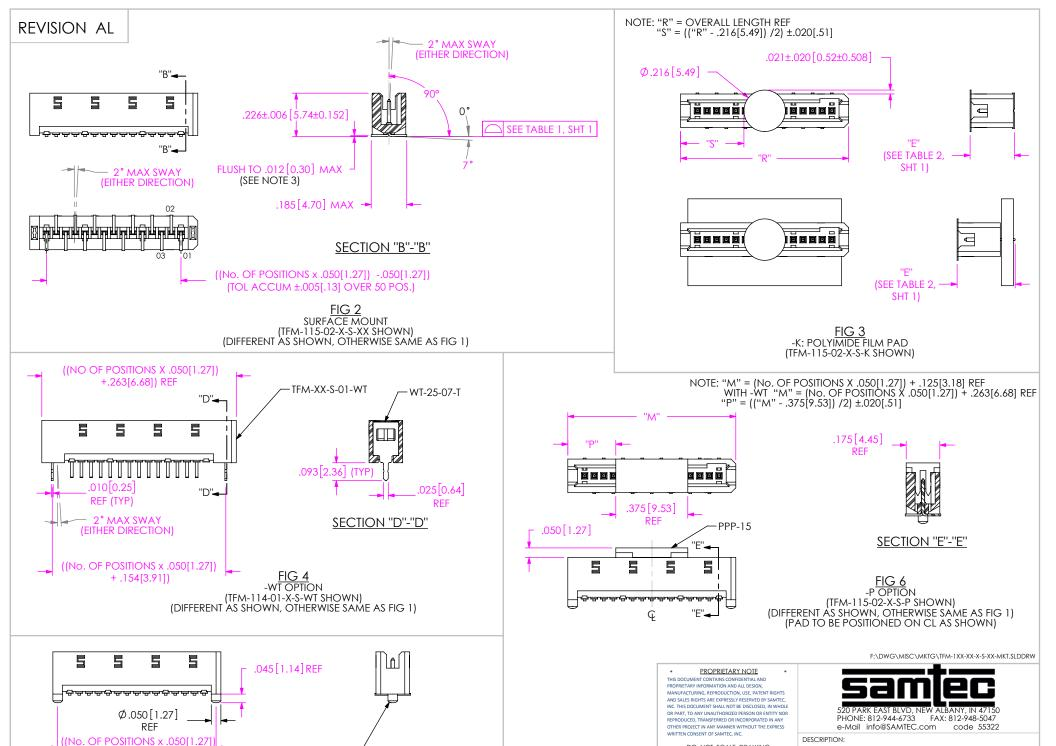
520 PARK EAST BLVD, NEW ALBANY, IN 47150 PHONE: 812-944-6733 FAX: 812-948-5047 e-Mail info@SAMTEC.com code 55322

.050 C.L. SINGLE ROW SHROUDED TERMINAL STRIP

TFM-1XX-XX-X-S-XX

BY: D. SCHMELZ 8/21/2008 SHEET 1 OF 3

F:\DWG\MISC\MKTG\TFM-1XX-XX-X-S-XX-MKT.SLDDRW



R.025 [0.64]

FIG 5 -A OPTION

(TFM-115-02-X-S-A SHOWN) (DIFFERENT AS SHOWN, OTHERWISE SAME AS FIG 1)

+ .075[1.91])

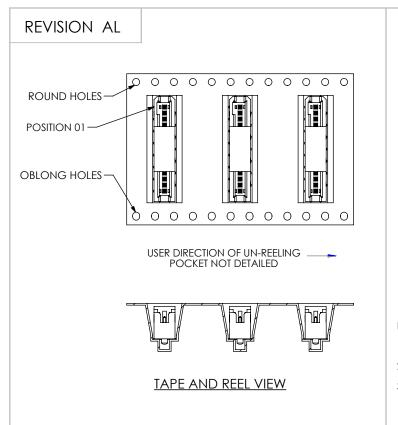
DO NOT SCALE DRAWING

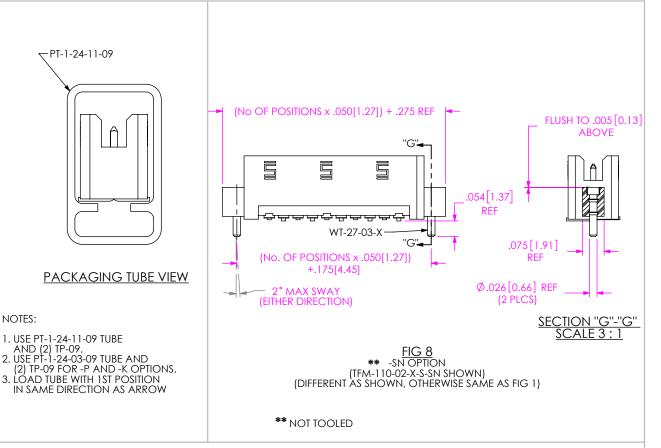
SHEET SCALE: 2:1

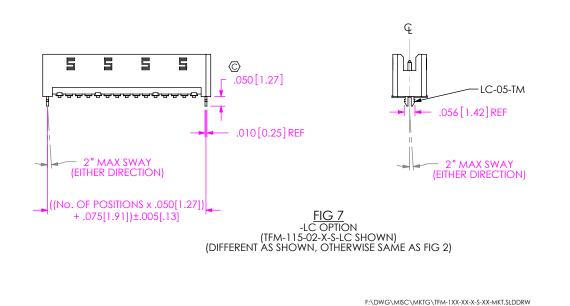
.050 C.L. SINGLE ROW SHROUDED TERMINAL STRIP

TFM-1XX-XX-X-S-XX

BY: D. SCHMELZ 8/21/2008 SHEET 2 OF 3







* INSPECT ONLY WHEN APPLICABLE WITH RESPECT TO ASSEMBLY OPTION PROPRIETARY NOTE THIS DOCUMENT CONTAINS CONFIDENTIAL AND PROPRIETARY INFORMATION AND ALL DESIGN, MANUFACTURING, REPRODUCTION, USE, PATENT RIGHTS AND SALES RIGHTS ARE EXPRESSLY RESERVED BY SAMTEC. INC. THIS DOCUMENT SHALL NOT BE DISCLOSED, IN WHOLE OR PART, TO ANY UNAUTHORIZED PERSON OR ENTITY NOR REPRODUCED, TRANSFERRED OR INCORPORATED IN ANY 520 PARK EAST BLVD, NEW ALBANY, IN 47150 PHONE: 812-944-6733 FAX: 812-948-5047 OTHER PROJECT IN ANY MANNER WITHOUT THE EXPRESS e-Mail info@SAMTEC.com code 55322 WRITTEN CONSENT OF SAMTEC, INC. DO NOT SCALE DRAWING .050 C.L. SINGLE ROW SHROUDED TERMINAL STRIP SHEET SCALE: 2:1 TFM-1XX-XX-X-S-XX BY: D. SCHMELZ 8/21/2008 SHEET 3 OF 3