JAC series (6-30A

-30



1 Model Name

②Rated Current ③Line to ground capacitor code:See table 1.1.

table1.1 Line to ground capacitor code

Code	Leakage Current (Input 250/500V 60Hz) (Only "224" is 250/400V 60Hz)	Line to ground capacitor (nominal value)	
103	0.5mA / 1.0mA max	10,000pF	
223	1.0mA / 2.0mA max	22,000pF	
683	2.5mA / 5.0mA max	68,000pF	
224	15mA / 24mA max	220,000pF	

*When the line to ground capacitor code is different, the attenuation characteristic is different.

(4)Option

D:DIN rail installation type

* The dimensions change when the option is set. Refer to External view.

H:Ultra high-attenuation type

"103","223","683" is applied.

U:Improve differential mode attenuation (Rated voltage 250V)

Features of JAC series

Compact and low profile, common mode EMI/EMC filters in 150kHz to 1MHz (1-stage filter)

- Three Phase 500 VAC · Push down type terminal block
- Selectable leakage current value, Ultra high-attenuation type "224" for EU (Y type with neutral earth system)

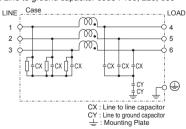
Specifications

No.	Items	JAC-06-683	JAC-10-683	JAC-20-683	JAC-30-683	
1	Rated Voltage[V]	AC Three Phase 500 (voltage range:528 max) 50/60Hz *1 *2				
2	Rated Current[A]	6	10	20	30	
3	Test Voltage (Terminal-Mounting Plate)	2,500 VAC (Cutoff Current = 100mA), 1minute at room temperature and humidity *3				
4	Isolation Resistance (Terminal-Mounting Plate)	500 VDC 100M Ω min at room temperature and humidity *4				
5	Leakage current 250/500V 60Hz	2.5mA/5.0mA max				
6	DC resistance	100 m Ω max	45mΩ max	15mΩ max	8mΩ max	
7	Safety agency approval temperatures	-25 to +85℃ (Refer to Derating Curve)				
8	Operating temperature	-40 to +85℃ (Refer to Derating Curve)				
9	Operating humidity	20 to 95%RH (Non condensing)				
10	Storage temperature/humidity	-40 to +85℃/20 to 95%RH (Non condensing)				
11	Vibration	10 to 55Hz, 19.6m/s² (2G), 3min. Period, 1hour each X, Y and Z axis				
12	Impact	196.1m/s² (20G), 11ms Once each X, Y and Z axis				
13	Safety agency approvals	UL1283, CSA C22.2 No.8 (C-UL) , DIN EN60939 VDE0565 Teil3-1, ENEC				
14	Case size (without projection)	63×44×132 mm (W×H×D) (Option: -D refer to external view)				
	Case size (without projection)	[2.48 X 1.73 X 5.20 inches] (W X H X D)				
15	Weight	440g max				

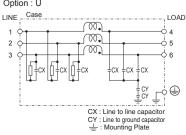
- Capacitor code "224" : Three Phase Δ -connection 400 (440 max), Y-connection 500 (528 max).
- "JAC-DD-DDD-U" : Three Phase 250 (275 max).
- Capacitor code "224" : 2,800VDC (Cutoff Current = 10mA), 1 minute at room temperature and humidity
- Capacitor code "224" : Isolation resistance specification is deleted.

Circuit Diagram

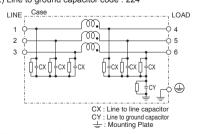
(1) Line to ground capacitor code: 103, 223, 683



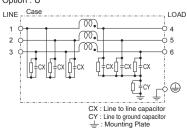
(3) Line to ground capacitor code: 103, 223, 683 Option: U



(2) Line to ground capacitor code: 224

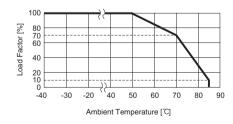


(4) Line to ground capacitor code: 224 Option: U



July 08, 2020

Derating Curve



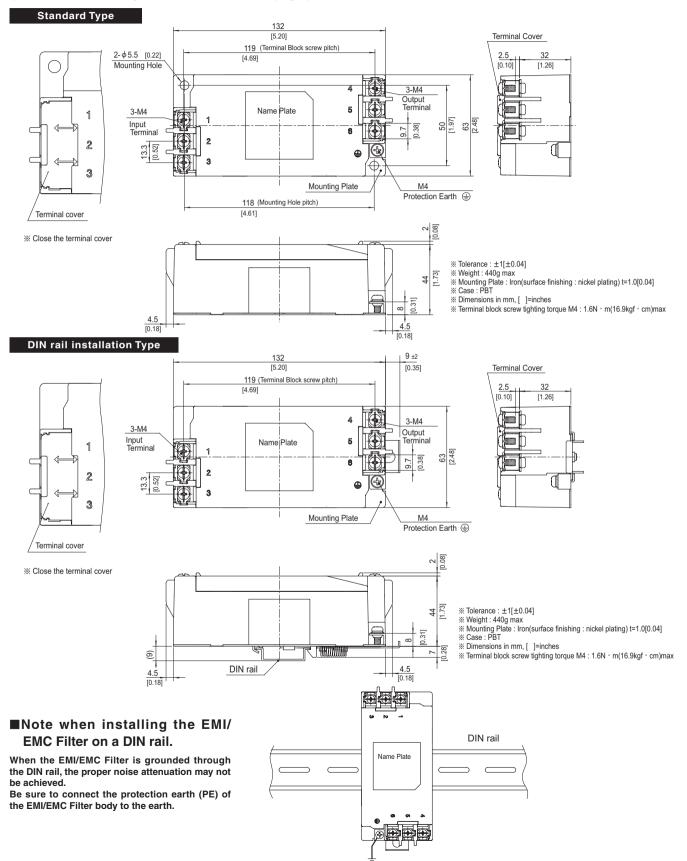
JAC series(6-30A)



External view

As this product is adopted push-down type terminal block, this appearance is as follows.

- 1)The terminal cover is retracted inside the unit.
- 2)The screws for connecting the terminals are held in the up right position.



July 08, 2020 JAC-2