

LISA2-W-PIN

~35° wide beam. 6.8 mm high variant with location pin installation.

TECHNICAL SPECIFICATIONS:

Dimensions Ø 9.9 mm
Height 6.8 mm
Fastening glue, pin
Colour black

Box size

Box weight 1.4 kg

Quantity in Box 2000 pcs

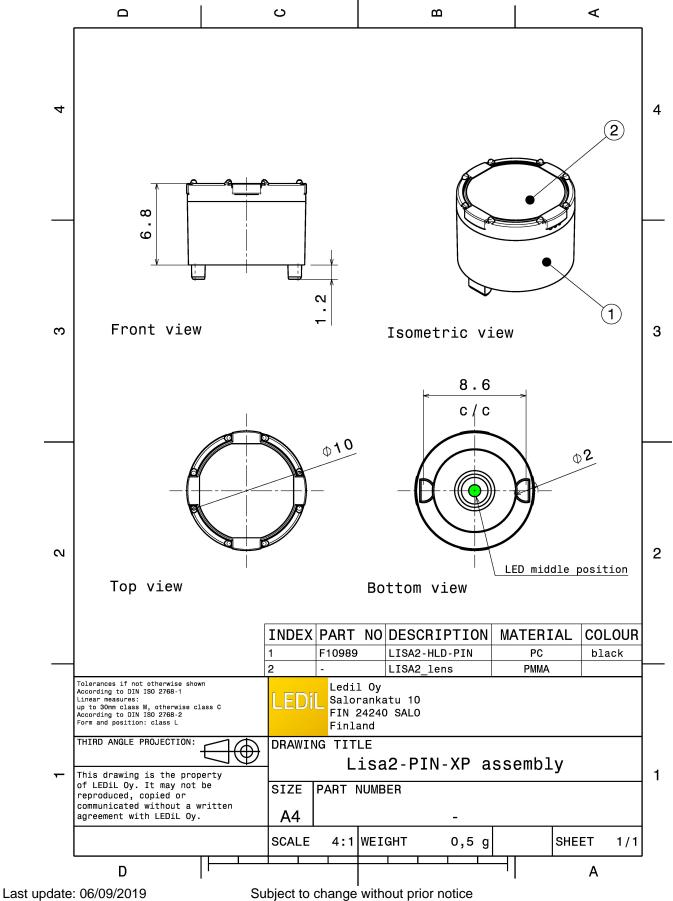
ROHS compliant yes (1)



MATERIAL SPECIFICATIONS:

ComponentTypeMaterialColourLISA2-WSingle lensPMMALISA2-HLD-PINHolderPC





PHOTOMETRIC DATA (MEASURED):

CREE 💠

LED XB-D
FWHM 32.0°
Efficiency 86 %
Peak intensity 1.930 cd/lm

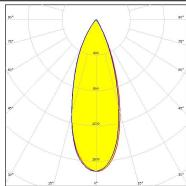
LEDs/each optic 1 Light colour White Required components:

CREE 🕏

LED XD16
FWHM 37.0°
Efficiency 77 %
Peak intensity 1.700 cd/lm

LEDs/each optic 1 Light colour White Required components:

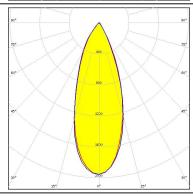




CREE 💠

LED XP-E
FWHM 37.0°
Efficiency 90 %
Peak intensity 1.960 cd/lm

LEDs/each optic 1 Light colour White Required components:



CREE \$

LED XP-G
FWHM 48.0°
Efficiency 92 %
Peak intensity cd/lm
LEDs/each optic 1
Light colour White
Required components:



PHOTOMETRIC DATA (MEASURED):

MUMILEDS

LED LUXEON A
FWHM 46.0°
Efficiency 88 %
Peak intensity 1.200 cd/lm
LEDs/each optic 1
Light colour White



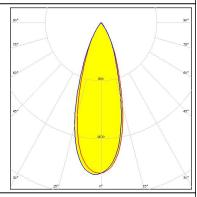
MUMILEDS

Required components:

LED LUXEON C
FWHM 34.0°
Efficiency 88 %
Peak intensity 2.100 cd/lm

LEDs/each optic 1
Light colour White
Required components:





MUMILEDS

LED LUXEON Rebel ES

FWHM 46.0°
Efficiency 93 %
Peak intensity cd/lm
LEDs/each optic 1
Light colour White
Required components:



DIVIDITION

LED LUXEON Z FWHM 27.0° Efficiency 87 % Peak intensity 2.860 cd/lm

LEDs/each optic 1 Light colour White Required components:



PHOTOMETRIC DATA (MEASURED):

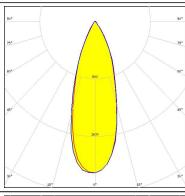
MUMILEDS

Required components:

LED LUXEON Z ES

FWHM 35.0°
Efficiency 87 %
Peak intensity 2.100 cd/lm
LEDs/each optic 1
Light colour White



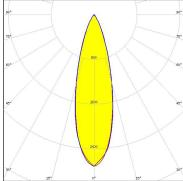


WNICHIA

LED NCSxE17A
FWHM 29.0°
Efficiency 80 %
Peak intensity 2.400 cd/lm

LEDs/each optic 1
Light colour White
Required components:



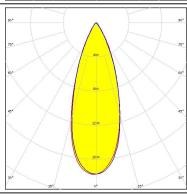


SAMSUNG

LED LH181B
FWHM 36.0°
Efficiency 80 %
Peak intensity 1.800 cd/lm

LEDs/each optic 1
Light colour White
Required components:





SHARP

LED Double Dome (GM2BB)

FWHM 44.0°
Efficiency 88 %
Peak intensity cd/lm
LEDs/each optic 1
Light colour White
Required components:

PHOTOMETRIC DATA (SIMULATED):

CREE 💠

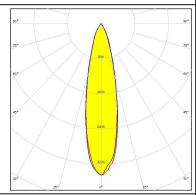
LED XQ-E HD
FWHM 49.0°
Efficiency 90 %
Peak intensity 1.250 cd/lm

LEDs/each optic 1 Light colour White Required components:

CREE 🕏

LED XQ-E HI
FWHM 23.0°
Efficiency 89 %
Peak intensity 3.600 cd/lm

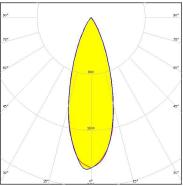
LEDs/each optic 1
Light colour White
Required components:



WNICHIA

LED NVSxE21A
FWHM 34.0°
Efficiency 87 %
Peak intensity 2.160 cd/lm

LEDs/each optic 1
Light colour White
Required components:





GENERAL INFORMATION:

NOTE: The typical beam angle will be changed by different color, chip size and chip position tolerance. The typical total beam angle is the full angle measured where the luminous intensity is half of the peak value.

MATERIALS:

As part of our continuous research and improvement processes, and to ensure the best possible quality and availability of our products, LEDiL reserves the right to change material grades without notice.

PRODUCT DATA USER AGREEMENT AND DISCLAIMER:

The measured data in the provided downloadable LEDiL Product Datasheets and Mechanical 2D-Drawings is rounded and provided as reference for planning. LEDiL Oy's optical specifications have been verified by conducting performance testing of the products in accordance with the company's quality system. The reported data are averaged results of multiple measurements with typical variation. LEDiL Oy reserves the right to without prior notification make changes and improvements to its products.

LEDiL Oy assumes neither warranty, nor guarantee nor any other liability of any kind for the contents and correctness of the provided data. The provided data has been generated with highest diligence but the provided data may in reality not represent the complete possible variation range of all intrinsic parameters. Therefore, in certain cases a deviation from the provided data could occur.

LEDiL Oy reserves the right to undertake technical changes of its products without further notification which could lead to changes in the provided data. LEDiL Oy assumes no liability of any kind for the possible deviation from any provided data or any other damage resulting from the usage of the provided data.

The user agrees to this disclaimer and user agreement with the download or usage of the provided files.

LEDIL Oy

Joensuunkatu 13 FI-24240 SALO Finland

LEDIL Inc.

228 West Page Street Suite D Sycamore IL 60178 USA

Local sales and technical support

www.ledil.com/ where_to_buy

Shipping locations

Salo, Finland Hong Kong, China

Distribution Partners

www.ledil.com/ where_to_buy

Mouser Electronics

Authorized Distributor

Click to View Pricing, Inventory, Delivery & Lifecycle Information:

Ledil:

FP10996_LISA2-W-PIN