



RFBPF 2012(0805) Series – RoHS Compliance

MULTILAYER CERAMIC BAND PASS FILTER

Halogens Free Product

5GHz ISM Band Working Frequency

P/N:RFBPF2012100KST

*Contents in this sheet are subject to change without prior notice

Approval sheet



FEATURES

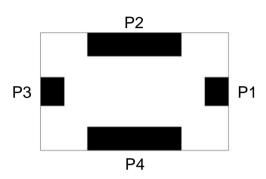
- 1. Multilayer LTCC (Low Temperature Cofired Ceramics) Technology
- 2. Reflow solderable
- 3. Miniatured Size 2.0 x 1.25 x 0.95 mm³
- 4. Low Insertion Loss 0.8dB designed for 5GHz application
- 5. High rejection rate at 2nd harmonics (-20dB @ 11GHz)
- 6. Broad bandwidth coverage from 4.9GHz to 5.9GHz

APPLICATIONS

- 1. Frequency selection and noise suppresion
- 2. 5GHz WLAN 802.11a, HiperLAN2

CONSTRUCTION

Top view



PIN	Connection		
P1	Input/Output port		
P2	GND		
P3	Input/Output port		
P4	GND		

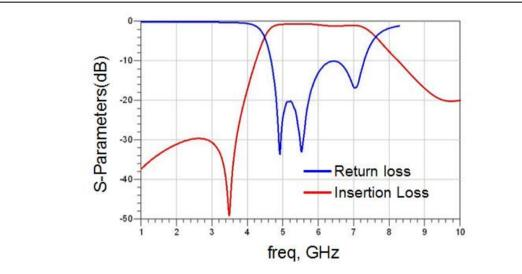
DIMENSIONS

Figure	Symbol	Dimension (mm)
	L	2.00 ± 0.15
Top view ≥	W	1.25 ± 0.15
	т	0.95 ± 0.10
Bottom view	A	0.25 ± 0.15
	В	0.25 ± 0.10
E Side view	С	0.25 ± 0.10
Side view	D	0.25 ± 0.15
	E	1.00 ± 0.15

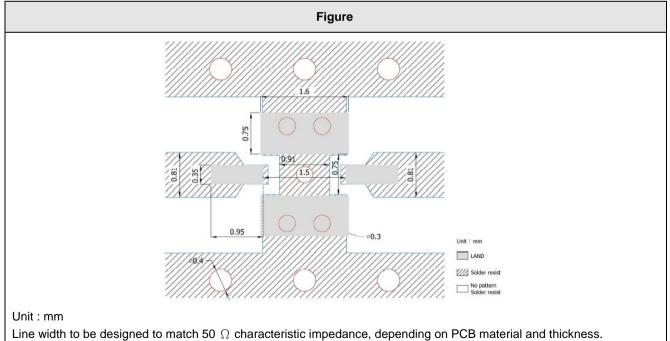
ELECTRICAL CHARACTERISTICS

RFBPF2012100KST	Specification
Frequency range	4900 ~ 5900 MHz
	1.5dB @ 4.90GHz
Insertion Loss	1.5dB @ 5.25GHz
	1.5dB @ 5.85GHz
Attenuation	30 dB min. @ 3450 MHz
Allendation	20 dB min. @ 11000 MHz
VSWR	2.0 max.
Ripple	0.6 dB
Operation Temperature Range	-40°C ~ +100°C
Moisture sensitivity levels	MSL is LEVEL 1 (Refer to : IPC/JEDEC J-STD-020)

Typical Electrical Chart



SOLDER LAND PATTERN





Approval sheet

RELIABILITY TEST

Test item	Test condition / Test method	Specification
Solderability	*Solder bath temperature : $235 \pm 5^{\circ}C$	At least 95% of a surface of each terminal
JIS C 0050-4.6	*Immersion time $\stackrel{:}{\cdot} 2 \pm 0.5$ sec	electrode must be covered by fresh solder.
JESD22-B102D	Solder : Sn3Ag0.5Cu for lead-free	
Leaching	*Solder bath temperature : $260 \pm 5^{\circ}C$	Loss of metallization on the edges of each
(Resistance to	*Leaching immersion time : 30 ± 0.5 sec	electrode shall not exceed 25%.
dissolution of	Solder : SN63A	
metallization)		
EC 60068-2-58		
Resistance to soldering heat	*Preheating temperature : 120~150 $^\circ\!\!\mathbb{C}$,	No mechanical damage.
JIS C 0050-5.4	1 minute.	Electrical specification shall satisfy the
	*Solder temperature : 270±5°C	descriptions in electrical characteristics under
	*Immersion time : 10±1 sec	the operational temperature range within -40
		~ 85°C.
	Solder : Sn3Ag0.5Cu for lead-free	Loss of metallization on the edges of each
	Measurement to be made after keeping at	electrode shall not exceed 25%.
	room temperature for 24±2 hrs	
Drop Test	*Height:75 cm	No mechanical damage.
IIS C 0044	*Test Surface : Rigid surface of concrete or	Electrical specification shall satisfy the
Customer's specification.	steel.	descriptions in electrical characteristics under
		the operational temperature range within -40
	*Times : 6 surfaces for each units ; 2 times	~ 85°C.
	for each side.	
Vibration	*Frequency:10Hz~55Hz~10Hz(1min)	No mechanical damage.
JIS C 0040	*Total amplitude : 1.5mm	Electrical specification shall satisfy the
	*Test times : 6hrs.(Two hrs each in three	descriptions in electrical characteristics under
	mutually perpendicular directions)	the operational temperature range within -40
		~ 85°C.
Adhesive Strength		
of Termination	*Pressurizing force :	No remarkable damage or removal of the
JIS C 0051- 7.4.3	5N(≦0603)	termination.
	*Test time : 10±1 sec	
Bending test	The middle part of substrate shall be	No mechanical damage.
JIS C 0051- 7.4.1	pressurized by means of the pressurizing rod	Electrical specification shall satisfy the
	at a rate of about 1 mm/s per second until the	descriptions in electrical characteristics under
	deflection becomes 1mm/s and then pressure	the operational temperature range within -40
	shall be maintained for 5 ± 1 sec.	~ 85°C.
	Measurement to be made after keeping at	
	room temperature for 24±2 hours	

PSA 華新科技股份有限公司 Walsin Technology Corporation

Approval sheet

Temperature cycle JIS C 0025	 30±3 minutes at -40°C±3°C, 10~15 minutes at room temperature, 30±3 minutes at +85°C±3°C, 10~15 minutes at room temperature, Total 100 continuous cycles Measurement to be made after keeping at room temperature for 24±2 hrs 	No mechanical damage. Electrical specification shall satisfy the descriptions in electrical characteristics under the operational temperature range within -40 ~ 85°C.
High temperature JIS C 0021 Humidity (steady conditions) JIS C 0022	 *Temperature : 85°C±2°C *Test duration : 1000+24/-0 hours Measurement to be made after keeping at room temperature for 24±2 hrs *Humidity : 90% to 95% R.H. *Temperature : 40±2°C *Time : 1000+24/-0 hrs. Measurement to be made after keeping at room temperature for 24±2 hrs % 500hrs measuring the first data then 1000hrs data 	No mechanical damage. Electrical specification shall satisfy the descriptions in electrical characteristics under the operational temperature range within -40 ~ 85°C. No mechanical damage. Electrical specification shall satisfy the descriptions in electrical characteristics under the operational temperature range within -40 ~ 85°C.
Low temperature JIS C 0020	*Temperature : -40°C±2°C *Test duration : 1000+24/-0 hours Measurement to be made after keeping at room temperature for 24±2 hrs	No mechanical damage. Electrical specification shall satisfy the descriptions in electrical characteristics under the operational temperature range within -40 ~ 85°C.

Typical examples of soldering processes that provide reliable joints without any damage are given in Fig 2,

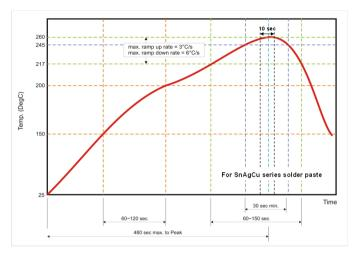


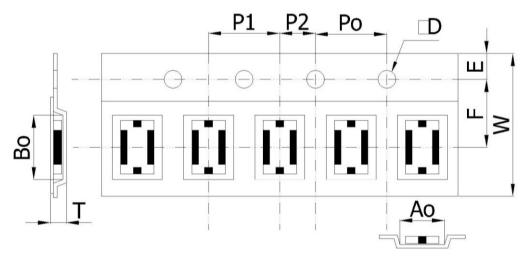
Fig 2. Infrared soldering profile

ORDERING CODE

RF	BPF	201210	0	К	S	Т
Walsin	Product Code	Dimension code	Unit of	Application	Specification	Packing
RF device	BPF:	Per 2 digits of	dimension	K: ISM 5.2/5.8	Design Code	T : Reeled
	Band Pass Filter	Length, Width,	0: 0.1 mm	Dual Band		
		Thickness:	1: 1.0 mm			
		e.g. :				
		201210 =				
		Length 20,				
		Width 12,				
		Thickness 10				

Minimum Ordering Quantity: 2000 pcs per reel.

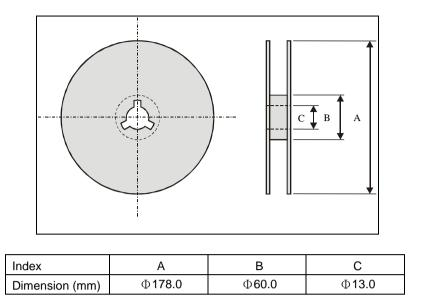
PACKAGING



Plastic Tape specifications (unit :mm)

Index	Ao	Во	ΦD	Т	W
Dimension (mm)	1.40 ± 0.10	2.30 ± 0.10	1.55 ± 0.10	1.10 ± 0.10	8.0 ± 0.30
Index	E	F	Po	P1	P2
Dimension (mm)	1.75 ± 0.10	3.50 ± 0.05	4.00 ± 0.10	4.00 ± 0.10	2.00 ± 0.10

Reel dimensions



Taping Quantity:2000 pieces per 7" reel

CAUTION OF HANDLING

Limitation of Applications

Please contact us before using our products for the applications listed below which require especially high reliability for the prevention of defects, which might directly cause damage to the third party's life, body or property.

- (1) Aircraft equipment
- (2) Aerospace equipment
- (3) Undersea equipment
- (4) Medical equipment
- (5) Disaster prevention / crime prevention equipment
- (6) Traffic signal equipment
- (7) Transportation equipment (vehicles, trains, ships, etc.)
- (8) Applications of similar complexity and /or reliability requirements to the applications listed in the above.

Storage condition

- (1) Products should be used in 6 months from the day of WALSIN outgoing inspection, which can be confirmed.
- (2) Storage environment condition.
 - Products should be storage in the warehouse on the following conditions.
 - Temperature : -10 to +40°C
 - Humidity : 30 to 70% relative humidity
 - Don't keep products in corrosive gases such as sulfur. Chlorine gas or acid or it may cause oxidization of electrode, resulting in poor solderability.
 - Products should be storage on the palette for the prevention of the influence from humidity, dust and son on.
 - Products should be storage in the warehouse without heat shock, vibration, direct sunlight and so on.
 - Products should be storage under the airtight packaged condition.