
# 3M<sup>™</sup> D Sub Socket, 8300 Series

Socket Connector 8300 Series



- Available in either open or closed end cover
- Available in preassembled open cover
- Improved metal strain relief hooks directly to metal shell
- Low profile
- Four mounting options
- See Regulatory Information Appendix (RIA) in the "RoHS compliance" section www.3Mconnectors. com for compliance information (RIA E1 & C1 apply)

Date Modified: March 15, 2017

TS-0235-G Sheet 1 of 4

## **Physical**

**Insulation:** 

Material: Glass Filled Polyester (PBT)

Flammability: UL 94V-0

Color: Gray

**Contact Material:** Copper Alloy

**Plating:** 

Underplating: 50 μ" [1.27 μm] min Nickel Wiping Area: 30 μ" [0.76 μm] Gold

**Shell:** 

Material: Steel Plating: Tin

**Strain Relief Material:** Stainless Steel .016 [ 0.40 ] Thick **Wire Accommodation:** 26 and 28 AWG Solid or Stranded

Marking: 3M Logo and Contact Position Numbers

#### **Electrical**

**Current Rating:** 1A

**Insulation Resistance:**  $> 1 \times 10^9 \Omega$  at  $500 \text{ V}_{DC}$ **Withstanding Voltage:**  $1000 \text{ V}_{RMS}$  at Sea Level

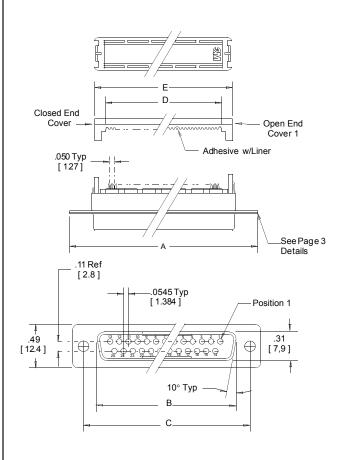
#### **Environmental**

**Temperature Rating:** -55°C to +105°C

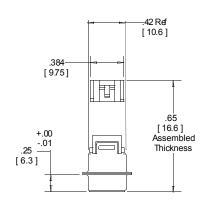
UL File No.: E68080

Socket Connector 8300 Series

Contact Quantity	Dimensions										
	Α	В	С	D	E	F ± .008	G				
9	1.23 [31.2]	0.64 [16.33]	0.98 [25.0]	0.46 [11.75]	0.67 [16.92]	0.70 [17.9]	0.04 [1.0]				
15	1.54 [39.2]	0.97 [24.67]	1.31 [33.3]	0.76 [19.4]	0.99 [25.2]	1.03 [26.1]	0.05 [1.2]				
25	2.09 [53.0]	1.51 [38.37]	1.85 [47.0]	1.27 [32.2]	1.54 [39.0]	1.56 [39.7]	0.06 [1.4]				
37	2.73 [69.4]	2.16 [54.82]	2.50 [63.5]	1.87 [47.6]	2.19 [55.56]	2.22 [56.3]	0.07 [1.8]				







 [mm]

 Tolerance Unless Noted

 .0
 .00
 .000

 Inch
 ±.1
 ±.01
 ±.005

Inch

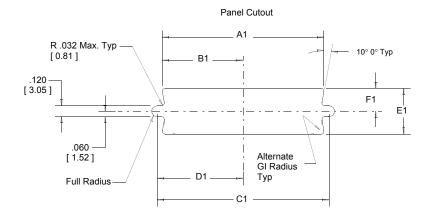
[] Dimensions for Reference Only

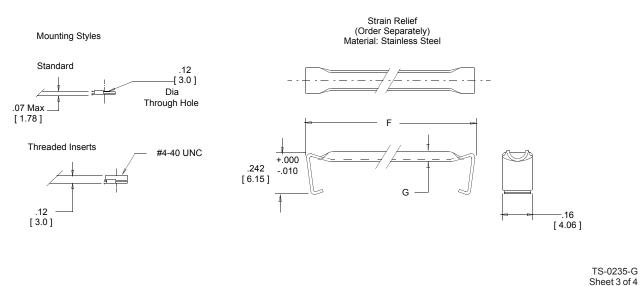


Socket Connector 8300 Series

Mounting Method*	Contact Quantity	Dimensions							
		A1	B1	C1	D1	E1	F1	G1	
Front	9	.87 [ 22.0 ]	.44 [ 11.2 ]	.98 [ 24.9 ]	.49 [ 12.5 ]	51 [13.0]	.26 [6.6]	.12 [3.0]	
	15	1.20 [ 30.5 ]	.60 [ 15.2 ]	1.31 [ 33.3 ]	.66 [ 16.8 ]				
	25	1.74 [ 44.2 ]	.87 [ 22.1 ]	1.85 [ 47.0 ]	.93 [ 23.6 ]				
	37	2.39 [ 60.7 ]	1.20 [ 30.5 ]	2.50 [ 63.5 ]	1.25 [ 31.8 ]				
Rear	9	0.81 [ 20.6 ]	.40 [ 10.2 ]	.98 [ 25.0 ]	.49 [ 12.5 ]	0.45 [11.4]	0.22 [5.6]	.12 [3.0]	
	15	1.13 [ 28.7 ]	.57 [ 14.5 ]	1.31 [ 33.3 ]	.66 [ 16.8 ]				
	25	1.67 [ 42.4 ]	.84 [ 21.3 ]	1.85 [ 47.0 ]	.93 [ 23.6 ]				
	37	2.33 [ 59.2 ]	1.16 [ 29.5 ]	2.50 [ 63.5 ]	1.25 [ 31.8 ]				

Front Mount-The connector is mounted in front of the panel. Rear Mount-The connector is mounted behind the panel.





Regulatory: For regulatory information about this product, contact your 3M representative.

Technical Information: The technical information, recommendations and other statements contained in this document are based upon tests or experience that 3M believes are reliable, but the accuracy or completeness of such information is not guaranteed.

Product Use: Many factors beyond 3M's control and uniquely within user's control can affect the use and performance of a 3M product in a particular application. Given the variety of factors that can affect the use and performance of a 3M product, user is solely responsible for evaluating the 3M product and determining whether it is fit for a particular purpose and suitable for user's method of application.

Warranty, Limited Remedy, and Disclaimer: Unless an additional warranty is specifically stated on the applicable 3M product packaging or product literature, 3M warrants that each 3M product meets the applicable 3M product specification at the time 3M ships the product. 3M MAKES NO OTHER WARRANTIES OR CONDITIONS, EXPRESS OR IMPLIED, INCLUDING, BUT NOT LIMITED TO, ANY IMPLIED WARRANTY OR CONDITION OF MERCHANTABILITY OR FITNESS FOR A PARTICULAR PURPOSE OR ANY IMPLIED WARRANTY OR CONDITION ARISING OUT OF A COURSE OF DEALING, CUSTOM OR USAGE OR TRADE. If the 3M product does not conform to this warranty, then the sole and exclusive remedy is, at 3M's option, replacement of the 3M product or refund of the purchase price.

Limitation of Liability: Except where prohibited by law, 3M will not be liable for any loss or damage arising from the 3M product, whether direct, indirect, special, incidental or consequential, regardless of the legal theory asserted, including warranty, contract, negligence or strict liability.



3M Electronics Materials Solutions Division 6801 River Place Blvd. Austin, TX 78726-9000 U.S.A. 1-800-225-5373 www.3Mconnectors.com

3M is a trademark of 3M Company. Please recycle. Printed in USA. © 3M 2017. All rights reserved. RIA-2217B-E

## **Mouser Electronics**

**Authorized Distributor** 

Click to View Pricing, Inventory, Delivery & Lifecycle Information:

### 3M:

<u>8337-6003</u> <u>8309-6003</u> <u>8309-6000</u> <u>8337-6000</u> <u>8315-6000</u> <u>8325-6000</u> <u>8325-6003</u> <u>8315-6003</u> <u>8315-6003</u> <u>8325-7000</u> <u>8337-7000</u> <u>8309-7000</u> <u>8337-6009</u> <u>8337-6009</u> <u>8309-7000</u> <u>8337-6009</u> <u>8337-6009</u> <u>8337-6009</u> <u>8337-6009</u> <u>8337-6009</u> <u>8337-7003</u> <u>8337-7009</u>