


# High voltage resistance chip resistors

KTR series Datasheet

#### Features

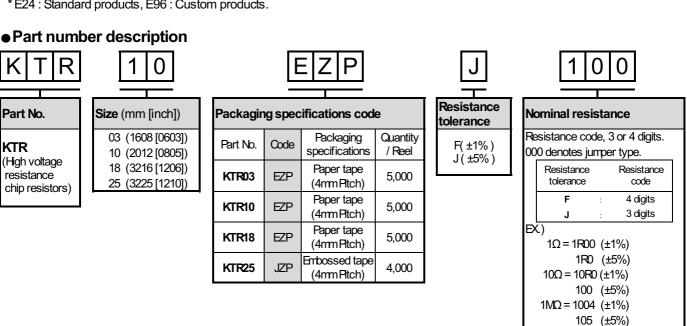
- 1) Twice the rated voltage of conventional products...
- 2) Perfect for use in high voltage circuit. (Camera Flash circuit, etc)
- 3) ROHM resistors have obtained ISO9001 / ISO / TS16949 certification.
- 4) Corresponds to AEC-Q200. (KTR18)



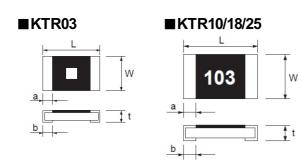
#### Products list

Part No.	Siz	ze	Rated power	Limiting plement	Temperature coefficient	Resistance tolerance	Resistano	ce range	Operating temperature	Automotive grade									
Tait No.	(	(in ala)	(70°C)	voltage	000111010111	10.0. 0.100			range	available									
	(mm)	(inch)	(W)	(V)	(ppm/°C)	(%)	Ω)	)	(°C)										
					±200	F(±1%)	1≦R≦10	(E24/96 series)											
KTR03	1608	0603	0.10	350	±100	F(±1%)	10≦R≦10M	(E24/96 series)	-55 ~ +155	Yes									
														±200	J(±5%)	1≦R≦10M	(E24 series)		
KTR10	2012	0805	0.125	400	±100	F(±1%)	1≦R≦10M	(E24/96 series)	-55 ~ +155	Yes									
KIKIU			0.125	400	±200	J(±5%)	1≦R≦10M	(E24 series)	-55 ~ +155	res									
KTR18	2246	1206	0.05	500	±100	F(±1%)	1≦R≦10M	(E24/96 series)	-55 ~ +155	Voc									
KIKIO	3216	1206	0.25 500	0.25	500	±200	J(±5%)	1≦R≦10M	(E24 series)	-55 ~ +155	Yes								
I/TENS	15505 4040	±100	±100	F(±1%)	1≦R≦10M	(E24/96 series)	EE 11EE	Yes											
KTR25 3225 121	1210	0.33	600	±200	J(±5%)	1≦R≦10M	(E24 series)	-55 ~ +155	res										

<sup>\*</sup> E24 : Standard products, E96 : Custom products.



### •Chip resistor dimensions and markings



<Marking method>

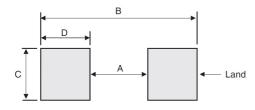
There are three or four digits used for the calculation number waccording to IEC code and "R" is used for the decimal point.

(Unit:mm)

Part No.	(mm)	(inch)	L	W	t	а	b	Marking existence
KTR03	1608	0603	1.60 ±0.10	0.80±0.10	0.45±0.10	0.30±0.20	0.30±0.20	No*
KTR10	2012	0805	2.00 ±0.10	1.25±0.10	0.55±0.10	0.30±0.20	0.40±0.20	Yes
KTR18	3216	1206	3.20±0.15	1.60 ±0.15	0.55±0.10	0.30±0.25	0.50±0.25	Yes
KTR25	3225	1210	3.20±0.15	2.50 ±0.15	0.55±0.10	0.30±0.25	0.50±0.25	Yes

\*Only with spuare mark

#### ● Land pattern example



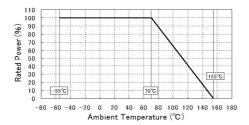
(Unit:mm)

Dimensions Part No.	Α	В	С	D
KTR03	1.0	2.0	0.8	0.5
KTR10	1.2	2.6	1.15	0.7
KTR18	2.2	4.0	1.5	0.9
KTR25	2.2	4.0	2.3	0.9

#### Derating curve

When the ambient temperature exceeds 70°C, power dissipation must be adjusted according to the derating curves below.

#### ■KTR03/10/18/25



#### Characteristics

Test items	Guaranteed >	Test conditions	
icottenio	Resistor type	loot of lattorio	
Resistance	See P.1	20°C	
Variation of resistance with temperature	See P.1	Measurement: +25/-55, +25/+125°C	
Overload	±(2.0%+0.1Ω)	Test voltage is the smaller one of ① or ② ①Rated voltage(current)×2.5, 2s ②Maximum overload voltage ※	
Solderability	Anew uniform coating of minimum of 95% of the surface being immersed and no soldering damage.	Rosin-ethanol solution(25% weight) Soldering condition: 245±5°C Duration of immersion: 2.0±0.5s	
Resistance to soldering heat	$\pm (1.0\% + 0.05\Omega)$ No remarkable abnormality on the appearance.	Soldering condition: 260±5°C Duration of immersion: 10±1s	
Rapid change of temperature	±(1.0%+0.05Ω)	Test temp:-55°C ~+125°C 5cycle	
Damp heat, steady state	±(3.0%+0.1Ω)	40°C, 93%(Relative humidity) Test time: 1,000h	
Endurance at 70°C	±(3.0%+0.1Ω)	Rated voltage(current),70°C 1.5h:ON-0.5h:OFF Test time: 1,000h	
Endurance	±(3.0%+0.1Ω)	155°C Test time: 1,000h	
Resistance to solvent	±(1.0%+0.05Ω)	23±5°C Immersion cleaning, Solvent: 2-propanol	
Bend strength of the end face plating	$\pm (1.0\% + 0.05\Omega)$ Without mechanical damage such as breaks.	-	

Compliance Standard(s): IEC60115-8

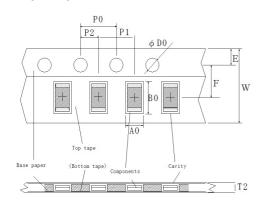
JISC 5201-8

※Maximum of the second of	overload volta	age (Test volt	age)

71(1110)3111101111	0.000.0	290 ( 1001 1014	-9-7	
KTR03 KTR10		KTR18	KTR25	
500V 800V		1000V	1200V	

### ●Tape dimensions

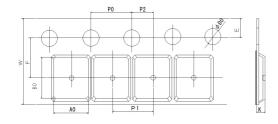
#### ■Paper tape



_		_			(Unit:mm)
Part No.	W	F	Е	A0	B0
KTR03	8.0±0.3	3.5±0.05	1.75±0.1	1.1±0.1	1.9±0.1
KTR10	8.0±0.3	3.5±0.05	1.75±0.1	+0.2 1.65 -0.1	+0.2 2.4 -0.1
KTR18	8.0±0.3	3.5±0.05	1.75±0.1	+0.1 1.95 -0.05	+0.15 3.5 -0.05

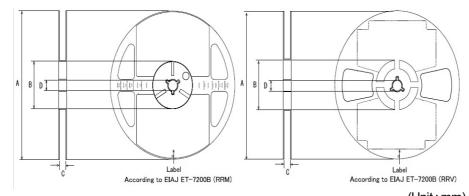
Part No.	D0	P0	P1	P2	T2
KTR03	+0.1 Φ1.5 0	4.0±0.1	4.0±0.1	2.0±0.05	MAX1.1
KTR10	+0.1 Φ1.5 0	4.0±0.1	4.0±0.1	2.0±0.05	MAX1.1
KTR18	+0.1 Φ1.5 0	4.0±0.1	4.0±0.1	2.0±0.05	MAX1.1

### **■**Embossed tape



					(Unit:mm)
Part No.	W	F	Е	A0	B0
	8.0±0.3	3.5±0.05	1.75±0.1	3.0±0.1	3.5±0.1
KTR25	D0	P0	P1	P2	T2
	+0.1 Ф1.5 0	4.0 ±0.1	4.0±0.1	2.0±0.05	MAX1.1

#### Reel dimensions



				(Unit:mm)
Part No.	Α	В	С	D
KTR03				
KTR10	0	+1	+1.0	M2102
KTR18	Ф180 -1.5	Ф60 О	0	Ф13±0.2
KTR25		•	•	

### **Notice**

#### **Precaution on using ROHM Products**

1. If you intend to use our Products in devices requiring extremely high reliability (such as medical equipment<sup>(Note 1)</sup>, aircraft/spacecraft, nuclear power controllers, etc.) and whose malfunction or failure may cause loss of human life, bodily injury or serious damage to property ("Specific Applications"), please consult with the ROHM sales representative in advance. Unless otherwise agreed in writing by ROHM in advance, ROHM shall not be in any way responsible or liable for any damages, expenses or losses incurred by you or third parties arising from the use of any ROHM's Products for Specific Applications.

(Note1) Medical Equipment Classification of the Specific Applications

JAPAN	USA	EU	CHINA
CLASSIII	CLASSIII	CLASS II b	CLASSIII
CLASSIV	CLASSIII	CLASSIII	CLASSIII

- 2. ROHM designs and manufactures its Products subject to strict quality control system. However, semiconductor products can fail or malfunction at a certain rate. Please be sure to implement, at your own responsibilities, adequate safety measures including but not limited to fail-safe design against the physical injury, damage to any property, which a failure or malfunction of our Products may cause. The following are examples of safety measures:
  - [a] Installation of protection circuits or other protective devices to improve system safety
  - [b] Installation of redundant circuits to reduce the impact of single or multiple circuit failure
- 3. Our Products are not designed under any special or extraordinary environments or conditions, as exemplified below. Accordingly, ROHM shall not be in any way responsible or liable for any damages, expenses or losses arising from the use of any ROHM's Products under any special or extraordinary environments or conditions. If you intend to use our Products under any special or extraordinary environments or conditions (as exemplified below), your independent verification and confirmation of product performance, reliability, etc, prior to use, must be necessary:
  - [a] Use of our Products in any types of liquid, including water, oils, chemicals, and organic solvents
  - [b] Use of our Products outdoors or in places where the Products are exposed to direct sunlight or dust
  - [c] Use of our Products in places where the Products are exposed to sea wind or corrosive gases, including Cl2, H2S, NH3, SO2, and NO2
  - [d] Use of our Products in places where the Products are exposed to static electricity or electromagnetic waves
  - [e] Use of our Products in proximity to heat-producing components, plastic cords, or other flammable items
  - [f] Sealing or coating our Products with resin or other coating materials
  - [g] Use of our Products without cleaning residue of flux (even if you use no-clean type fluxes, cleaning residue of flux is recommended); or Washing our Products by using water or water-soluble cleaning agents for cleaning residue after soldering
  - [h] Use of the Products in places subject to dew condensation
- 4. The Products are not subject to radiation-proof design.
- 5. Please verify and confirm characteristics of the final or mounted products in using the Products.
- 6. In particular, if a transient load (a large amount of load applied in a short period of time, such as pulse. is applied, confirmation of performance characteristics after on-board mounting is strongly recommended. Avoid applying power exceeding normal rated power; exceeding the power rating under steady-state loading condition may negatively affect product performance and reliability.
- 7. De-rate Power Dissipation (Pd) depending on Ambient temperature (Ta). When used in sealed area, confirm the actual ambient temperature.
- 8. Confirm that operation temperature is within the specified range described in the product specification.
- ROHM shall not be in any way responsible or liable for failure induced under deviant condition from what is defined in this document.

#### Precaution for Mounting / Circuit board design

- 1. When a highly active halogenous (chlorine, bromine, etc.) flux is used, the residue of flux may negatively affect product performance and reliability.
- 2. In principle, the reflow soldering method must be used on a surface-mount products, the flow soldering method must be used on a through hole mount products. If the flow soldering method is preferred on a surface-mount products, please consult with the ROHM representative in advance.

For details, please refer to ROHM Mounting specification

#### **Precautions Regarding Application Examples and External Circuits**

- 1. If change is made to the constant of an external circuit, please allow a sufficient margin considering variations of the characteristics of the Products and external components, including transient characteristics, as well as static characteristics.
- 2. You agree that application notes, reference designs, and associated data and information contained in this document are presented only as guidance for Products use. Therefore, in case you use such information, you are solely responsible for it and you must exercise your own independent verification and judgment in the use of such information contained in this document. ROHM shall not be in any way responsible or liable for any damages, expenses or losses incurred by you or third parties arising from the use of such information.

#### **Precaution for Electrostatic**

This Product is electrostatic sensitive product, which may be damaged due to electrostatic discharge. Please take proper caution in your manufacturing process and storage so that voltage exceeding the Products maximum rating will not be applied to Products. Please take special care under dry condition (e.g. Grounding of human body / equipment / solder iron, isolation from charged objects, setting of lonizer, friction prevention and temperature / humidity control).

#### Precaution for Storage / Transportation

- 1. Product performance and soldered connections may deteriorate if the Products are stored in the places where:
  - [a] the Products are exposed to sea winds or corrosive gases, including Cl2, H2S, NH3, SO2, and NO2
  - [b] the temperature or humidity exceeds those recommended by ROHM
  - [c] the Products are exposed to direct sunshine or condensation
  - [d] the Products are exposed to high Electrostatic
- Even under ROHM recommended storage condition, solderability of products out of recommended storage time
  period may be degraded. It is strongly recommended to confirm solderability before using Products of which
  storage time is exceeding the recommended storage time period.
- 3. Store / transport cartons in the correct direction, which is indicated on a carton with a symbol. Otherwise bent leads may occur due to excessive stress applied when dropping of a carton.
- 4. Use Products within the specified time after opening a humidity barrier bag. Baking is required before using Products of which storage time is exceeding the recommended storage time period.

#### **Precaution for Product Label**

QR code printed on ROHM Products label is for ROHM's internal use only.

#### **Precaution for Disposition**

When disposing Products please dispose them properly using an authorized industry waste company.

#### Precaution for Foreign Exchange and Foreign Trade act

Since concerned goods might be fallen under listed items of export control prescribed by Foreign exchange and Foreigntrade act, please consult with ROHM in case of export.

#### **Precaution Regarding Intellectual Property Rights**

- 1. All information and data including but not limited to application example contained in this document is for reference only. ROHM does not warrant that foregoing information or data will not infringe any intellectual property rights or any other rights of any third party regarding such information or data.
- 2. ROHM shall not have any obligations where the claims, actions or demands arising from the combination of the Products with other articles such as components, circuits, systems or external equipment (including software).
- 3. No license, expressly or implied, is granted hereby under any intellectual property rights or other rights of ROHM or any third parties with respect to the Products or the information contained in this document. Provided, however, that ROHM will not assert its intellectual property rights or other rights against you or your customers to the extent necessary to manufacture or sell products containing the Products, subject to the terms and conditions herein.

#### **Other Precaution**

- 1. This document may not be reprinted or reproduced, in whole or in part, without prior written consent of ROHM.
- 2. The Products may not be disassembled, converted, modified, reproduced or otherwise changed without prior written consent of ROHM.
- 3. In no event shall you use in any way whatsoever the Products and the related technical information contained in the Products or this document for any military purposes, including but not limited to, the development of mass-destruction weapons.
- 4. The proper names of companies or products described in this document are trademarks or registered trademarks of ROHM, its affiliated companies or third parties.

Notice-PAA-E Rev.001

#### **General Precaution**

- Before you use our Pro ducts, you are requested to care fully read this document and fully understand its contents. ROHM shall not be in any way responsible or liable for failure, malfunction or accident arising form the use of any ROHM's Products against warning, caution or note contained in this document.
- All information contained in this document not is current as of the issuing date and subject to change without any prior notice. Before purchasing or using ROHM's Products, please confirm the la test information with a ROHM sales representative.
- The information contained in this document is provided on an "as in" basis and ROHM does not warrant that all information contained in this document is accurate and/or error-free. ROHM shall not be in any way responsible or liable for any damages, expenses or losses incurred by you or third parties resulting form inaccuracy or errors of or concerning such information.

Rev.001 Notice – WE



# KTR25JZPF - Web Page

**Distribution Inventory** 

Part Number	KTR25JZPF
Package	
Unit Quantity	4000
Minimum Package Quantity	4000
Packing Type	Taping
Constitution Materials List	inquiry
RoHS	Yes

# **Mouser Electronics**

**Authorized Distributor** 

Click to View Pricing, Inventory, Delivery & Lifecycle Information:

## **ROHM Semiconductor:**

KTR25JZPF1604	KTR25JZPF3301	KTR25JZPF3900	KTR25JZPF8201	KTR25JZPF1200	KTR25JZPF1100
KTR25JZPF4R30	KTR25JZPF4704	KTR25JZPF1304	KTR25JZPF5603	KTR25JZPF16R0	KTR25JZPF12R0
KTR25JZPF2700	KTR25JZPF5101	KTR25JZPF68R0	KTR25JZPF1001	KTR25JZPF3901	KTR25JZPF5604
KTR25JZPF3601	KTR25JZPF3902	KTR25JZPF3302	KTR25JZPF1804	KTR25JZPF51R0	KTR25JZPF3004
KTR25JZPF1600	KTR25JZPF2004	KTR25JZPF3003	KTR25JZPF6201	KTR25JZPF5100	KTR25JZPF8203
KTR25JZPF1601	KTR25JZPF75R0	KTR25JZPF3R30	KTR25JZPF9R10	KTR25JZPF1800	KTR25JZPF1301
KTR25JZPF3604	KTR25JZPF1102	KTR25JZPF3R60	KTR25JZPF6804	KTR25JZPF6203	KTR25JZPF2202
KTR25JZPF1103	KTR25JZPF1101	KTR25JZPF1801	KTR25JZPF56R0	KTR25JZPF5600	KTR25JZPF15R0
KTR25JZPF3R00	KTR25JZPF4300	KTR25JZPF7500	KTR25JZPF1501	KTR25JZPF9102	KTR25JZPF4302
KTR25JZPF1503	KTR25JZPF1R20	KTR25JZPF36R0	KTR25JZPF1002	KTR25JZPF2001	KTR25JZPF2703
KTR25JZPF4303	KTR25JZPF7504	KTR25JZPF2R40	KTR25JZPF1R50	KTR25JZPF3602	KTR25JZPF2R70
KTR25JZPF3000	KTR25JZPF7R50	KTR25JZPF1502	KTR25JZPF1104	KTR25JZPF1R10	KTR25JZPF1204
KTR25JZPF3303	KTR25JZPF2201	KTR25JZPF4301	KTR25JZPF3600	KTR25JZPF3304	KTR25JZPF1302
KTR25JZPF2003	KTR25JZPF3904	KTR25JZPF6202	KTR25JZPF1803	KTR25JZPF9104	KTR25JZPF1201
KTR25JZPF2402	KTR25JZPF30R0	KTR25JZPF5103	KTR25JZPF2401	KTR25JZPF4304	KTR25JZPF6803
KTR25JZPF1R00	KTR25JZPF8202	KTR25JZPF2000	KTR25JZPF2204	KTR25JZPF1802	KTR25JZPF6204
KTR25JZPF11R0	KTR25JZPF5602	KTR25JZPF5601	KTR25JZPF3603		