

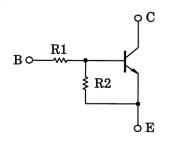
TOSHIBA Transistor Silicon NPN Epitaxial Type (PCT Process) (Bias Resistor built-in Transistor)

RN1301, RN1302, RN1303 RN1304, RN1305, RN1306

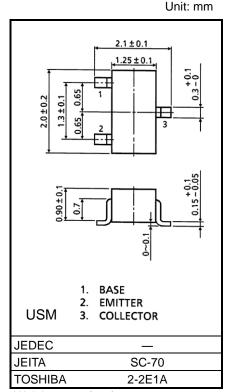
Switching, Inverter Circuit, Interface Circuit and Driver Circuit

- With built-in bias resistors.
- Simplify circuit design
- Reduce a quantity of parts and manufacturing process and miniaturize equipment.
- Various resistance values are available to suit various circuit designs.
- Complementary to RN2301 to RN2306

Equivalent Circuit and Bias Resistor Values



Part No.	R1 (kΩ)	R2 (kΩ)
RN1301	4.7	4.7
RN1302	10	10
RN1303	22	22
RN1304	47	47
RN1305	2.2	47
RN1306	4.7	47



Weight: 6 mg (typ.)

Absolute Maximum Ratings (Ta = 25°C)

Characterist	Symbol	Rating	Unit		
Collector-base voltage	RN1301 to RN1306	Vсво	50	V	
Collector-emitter voltage	KINTSUT TO KINTSUO	VCEO	50	V	
Emitter-base voltage	RN1301 to RN1304	VEBO	10	V	
	RN1305, RN1306	VEBO	5		
Collector current		Ic	100	mA	
Collector power dissipation	RN1301 to RN1306	PC	100	mW	
Junction temperature	KINTSUT 10 KINTSUB	Tj	150	°C	
Storage temperature range		T _{stg}	−55 to 150	°C	

Note: Using continuously under heavy loads (e.g. the application of high temperature/current/voltage and the significant change in temperature, etc.) may cause this product to decrease in the reliability significantly even if the operating conditions (i.e. operating temperature/current/voltage, etc.) are within the absolute maximum ratings.

Please design the appropriate reliability upon reviewing the Toshiba Semiconductor Reliability Handbook ("Handling Precautions"/"Derating Concept and Methods") and individual reliability data (i.e. reliability test report and estimated failure rate, etc).

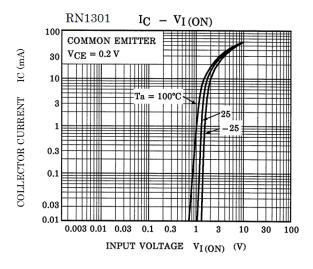
Start of commercial production 1987-09

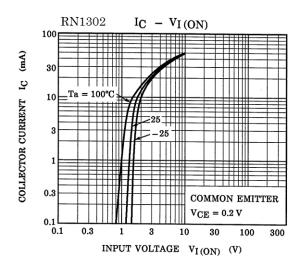


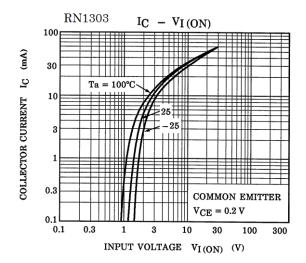
Electrical Characteristics (Ta = 25°C)

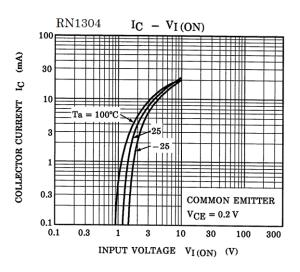
Characte	eristic	Symbol	Test Circuit	Test Condition	Min	Тур.	Max	Unit
Collector cut-off current	DN4204 to 4200	ICBO	_	VCB = 50 V, IE = 0 mA	_	_	100	nA
	RN1301 to 1306	ICEO	_	VCE = 50 V, IB = 0 mA	_	_	500	
Emitter cut-off current	RN1301	- Ієво	_	VEB = 10 V, IC = 0 mA	0.82	_	1.52	- mA
	RN1302		_		0.38	_	0.71	
	RN1303		_		0.17	_	0.33	
	RN1304		_		0.082	_	0.15	
	RN1305		_	VEB = 5 V, IC = 0 mA	0.078	_	0.145	
	RN1306		_		0.074	_	0.138	
	RN1301		_	_	30	_	_	_
	RN1302		_		50	_	_	
	RN1303		_		70	_	_	
DC current gain	RN1304	hFE	_	V _{CE} = 5 V, I _C = 10 mA	80	_	_	
	RN1305		_		80	_	_	
	RN1306		_		80	_	_	
Collector-emitter saturation voltage	RN1301 to RN1306	VCE (sat)	_	I _C = 5 mA, I _B = 0.25 mA	_	0.1	0.3	٧
Input voltage (ON)	RN1301	Vi (ON)	_	V _{CE} = 0.2 V, I _C = 5 mA	1.1	_	2.0	V
	RN1302		_		1.2	_	2.4	
	RN1303		_		1.3	_	3.0	
	RN1304		_		1.5	_	5.0	
	RN1305		_		0.6	_	1.1	
	RN1306		_		0.7	_	1.3	
Lamest and Lames (OFF)	RN1301 to RN1304	VI (OFF)	_	V _{CE} = 5 V, I _C = 0.1 mA	1.0	_	1.5	V
Input voltage (OFF)	RN1305, RN1306		_		0.5	_	0.8	
Transition frequency	RN1301 to RN1306	f _T	_	V _{CE} = 10 V, I _C = 5 mA	_	250	_	MHz
Collector output capacitance	RN1301 to RN1306	C_{ob}	_	VCB = 10 V, IE = 0 mA, f = 1 MHz	_	3	6	pF
	RN1301	R1	_	_	3.29	4.7	6.11	κΩ
	RN1302		_		7	10	13	
Input resistor	RN1303		_		15.4	22	28.6	
	RN1304		_		32.9	47	61.1	
	RN1305		_		1.54	2.2	2.86	
	RN1306		_		3.29	4.7	6.11	
Resistor ratio	RN1301 to RN1304	R1/R2	_		0.9	1.0	1.1	
	RN1305		_	_	0.0421	0.0468	0.0515	_
	RN1306		_	1	0.09	0.1	0.11	

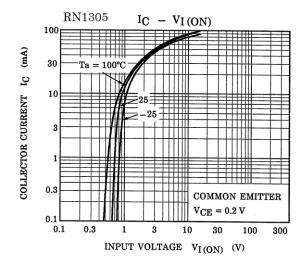


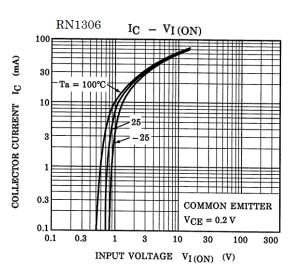




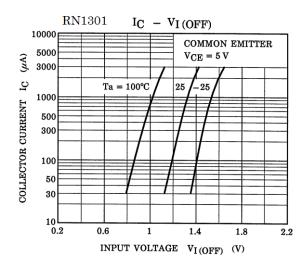


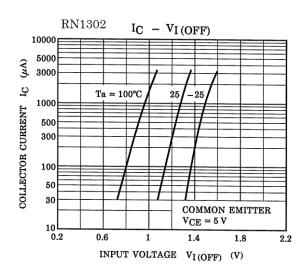


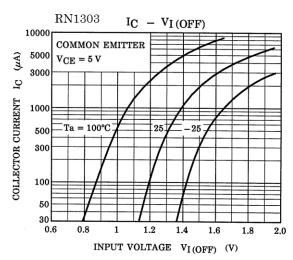


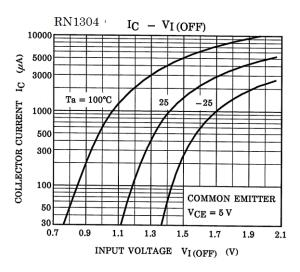


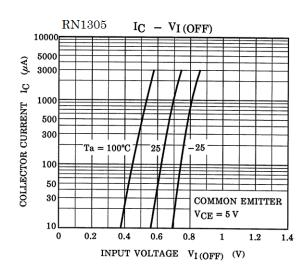


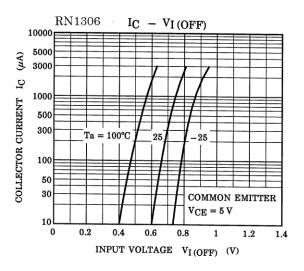




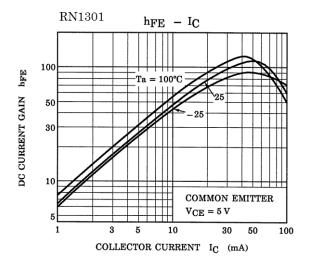


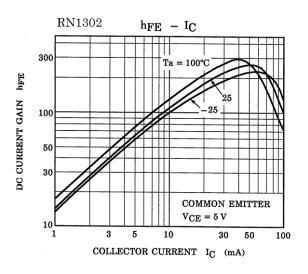


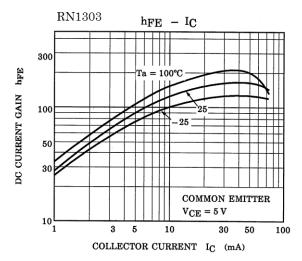


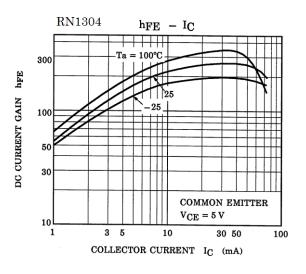


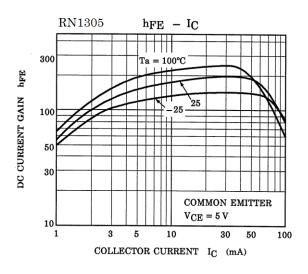


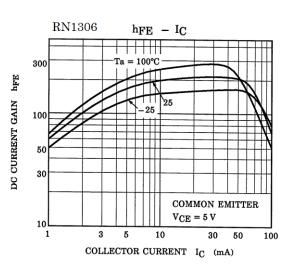




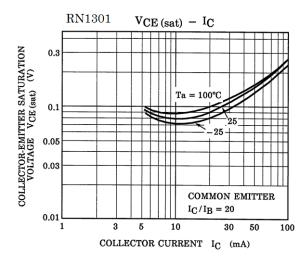


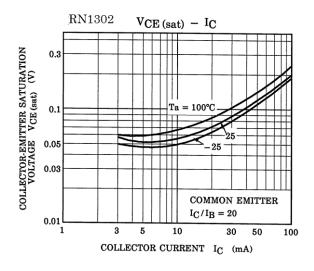


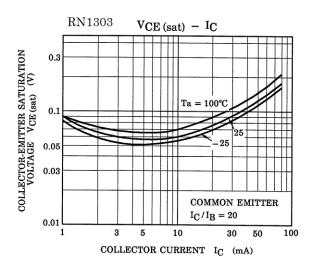


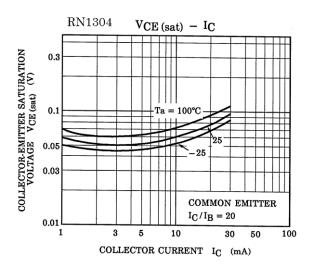


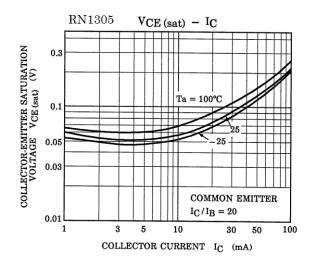


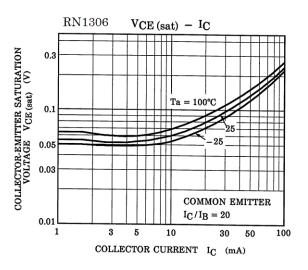














Marking

Part No.	Marking	
RN1301	Part No.(abbreviation code)	
RN1302	Part No.(abbreviation code)	
RN1303	Part No.(abbreviation code)	
RN1304	Part No.(abbreviation code)	
RN1305	Part No.(abbreviation code)	
RN1306	Part No.(abbreviation code)	



RESTRICTIONS ON PRODUCT USE

Toshiba Corporation and its subsidiaries and affiliates are collectively referred to as "TOSHIBA". Hardware, software and systems described in this document are collectively referred to as "Product".

- TOSHIBA reserves the right to make changes to the information in this document and related Product without notice.
- This document and any information herein may not be reproduced without prior written permission from TOSHIBA. Even with TOSHIBA's written permission, reproduction is permissible only if reproduction is without alteration/omission.
- Though TOSHIBA works continually to improve Product's quality and reliability, Product can malfunction or fail. Customers are responsible for complying with safety standards and for providing adequate designs and safeguards for their hardware, software and systems which minimize risk and avoid situations in which a malfunction or failure of Product could cause loss of human life, bodily injury or damage to property, including data loss or corruption. Before customers use the Product, create designs including the Product, or incorporate the Product into their own applications, customers must also refer to and comply with (a) the latest versions of all relevant TOSHIBA information, including without limitation, this document, the specifications, the data sheets and application notes for Product and the precautions and conditions set forth in the "TOSHIBA Semiconductor Reliability Handbook" and (b) the instructions for the application with which the Product will be used with or for. Customers are solely responsible for all aspects of their own product design or applications, including but not limited to (a) determining the appropriateness of the use of this Product in such design or applications; (b) evaluating and determining the applicability of any information contained in this document, or in charts, diagrams, programs, algorithms, sample application circuits, or any other referenced documents; and (c) validating all operating parameters for such designs and applications. TOSHIBA ASSUMES NO LIABILITY FOR CUSTOMERS' PRODUCT DESIGN OR APPLICATIONS.
- PRODUCT IS NEITHER INTENDED NOR WARRANTED FOR USE IN EQUIPMENTS OR SYSTEMS THAT REQUIRE
 EXTRAORDINARILY HIGH LEVELS OF QUALITY AND/OR RELIABILITY, AND/OR A MALFUNCTION OR FAILURE OF WHICH MAY
 CAUSE LOSS OF HUMAN LIFE, BODILY INJURY, SERIOUS PROPERTY DAMAGE AND/OR SERIOUS PUBLIC IMPACT
 ("UNINTENDED USE"). Except for specific applications as expressly stated in this document, Unintended Use includes, without limitation,
 equipment used in nuclear facilities, equipment used in the aerospace industry, lifesaving and/or life supporting medical equipment,
 equipment used for automobiles, trains, ships and other transportation, traffic signaling equipment, equipment used to control combustions or
 explosions, safety devices, elevators and escalators, and devices related to power plant. IF YOU USE PRODUCT FOR UNINTENDED USE,
 TOSHIBA ASSUMES NO LIABILITY FOR PRODUCT. For details, please contact your TOSHIBA sales representative or contact us via our
 website.
- · Do not disassemble, analyze, reverse-engineer, alter, modify, translate or copy Product, whether in whole or in part.
- Product shall not be used for or incorporated into any products or systems whose manufacture, use, or sale is prohibited under any
 applicable laws or regulations.
- The information contained herein is presented only as guidance for Product use. No responsibility is assumed by TOSHIBA for any
 infringement of patents or any other intellectual property rights of third parties that may result from the use of Product. No license to any
 intellectual property right is granted by this document, whether express or implied, by estoppel or otherwise.
- ABSENT A WRITTEN SIGNED AGREEMENT, EXCEPT AS PROVIDED IN THE RELEVANT TERMS AND CONDITIONS OF SALE FOR
 PRODUCT, AND TO THE MAXIMUM EXTENT ALLOWABLE BY LAW, TOSHIBA (1) ASSUMES NO LIABILITY WHATSOEVER,
 INCLUDING WITHOUT LIMITATION, INDIRECT, CONSEQUENTIAL, SPECIAL, OR INCIDENTAL DAMAGES OR LOSS, INCLUDING
 WITHOUT LIMITATION, LOSS OF PROFITS, LOSS OF OPPORTUNITIES, BUSINESS INTERRUPTION AND LOSS OF DATA, AND (2)
 DISCLAIMS ANY AND ALL EXPRESS OR IMPLIED WARRANTIES AND CONDITIONS RELATED TO SALE, USE OF PRODUCT, OR
 INFORMATION, INCLUDING WARRANTIES OR CONDITIONS OF MERCHANTABILITY, FITNESS FOR A PARTICULAR PURPOSE,
 ACCURACY OF INFORMATION, OR NONINFRINGEMENT.
- Do not use or otherwise make available Product or related software or technology for any military purposes, including without limitation, for
 the design, development, use, stockpiling or manufacturing of nuclear, chemical, or biological weapons or missile technology products (mass
 destruction weapons). Product and related software and technology may be controlled under the applicable export laws and regulations
 including, without limitation, the Japanese Foreign Exchange and Foreign Trade Law and the U.S. Export Administration Regulations. Export
 and re-export of Product or related software or technology are strictly prohibited except in compliance with all applicable export laws and
 regulations.
- Please contact your TOSHIBA sales representative for details as to environmental matters such as the RoHS compatibility of Product. Please
 use Product in compliance with all applicable laws and regulations that regulate the inclusion or use of controlled substances, including
 without limitation, the EU RoHS Directive. TOSHIBA ASSUMES NO LIABILITY FOR DAMAGES OR LOSSES OCCURRING AS A RESULT
 OF NONCOMPLIANCE WITH APPLICABLE LAWS AND REGULATIONS.

TOSHIBA ELECTRONIC DEVICES & STORAGE CORPORATION

https://toshiba.semicon-storage.com/