Power & Line Voltage Select Slide Switches

Features/Benefits

- Ratings up to 10 AMPS
- Snap-in panel and PC mounting
- Actuators with screwdriver slot
- Quick connect terminals available
- RoHS compliant

Typical Applications

Appliances







Specifications

CONTACT RATING: 10 GPA @ 125 V AC 50/60 Hz T85; 5 GPA @ 250 V AC 50/60 Hz T85; 2 (0.5)A @ 250 VAC 50/60 Hz T85; 4RA @ 30 VDC T85

ELECTRICAL LIFE: 10,000 make-and-break cycles at full load. CONTACT RESISTANCE: Below 10 m Ω typ. initial

@ 2-4 V DC, 100 mA. INSULATION RESISTANCE: $10^9 \ \Omega$ min.

DIELECTRIC STRENGTH: 1,000 Vrms min. @ sea level.

OPERATING TEMPERATURE: -30°C to +85°C.

Materials

HOUSING: 6/6 nylon (UL94V-2), black. TOP PLATE: 6/6 nylon (UL94V-2), black.

ACTUATOR: Glass filled polyester (UL94V-0), '01 and 02' styles, black (standard); '12, 13 and 14' styles, red (standard).

CONTACTS: Copper, silver plated. TERMINALS: Copper, silver plated.

CONTACT SPRING: Music wire or stainless steel.

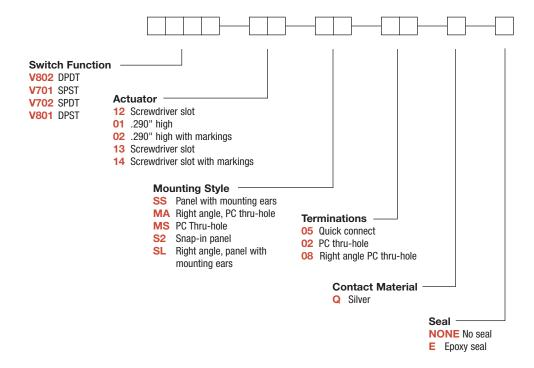
TERMINAL SEAL: Epoxy.

NOTE: Any models supplied with Q, B or G contact material are RoHS compliant.

NOTE: Specifications and materials listed above are for switches with standard options. For information on specific and custom switches, consult Customer Service Center.

Build-A-Switch

To order, simply select desired option from each category and place in the appropriate box. Available options are shown and described on pages I-34 through I-36. For additional options not shown in catalog, consult Customer Service Center.





Dimensions are shown: Inches (mm) Specifications and dimensions subject to change

Power & Line Voltage Select Slide Switches

SWITCH FUNCTION

NO. POLES	MODEL NO.	SWITCH FUNCTION	SCHEMATIC	AVAILABLE MOUNTING STYLES
0.0	V701	SPST	1A 1	ALL
SP	V702	SPDT	1A 1 1B	ALL

AVAILABLE SWITCH MODEL MOUNTING POLES SCHEMATIC **FUNCTION** STYLES V801 DPST ALL DP V802 DPDT ALL

All models





with all options

Contacts make on side actuator thrown.



12 SCREWDRIVER SLOT WITH MARKING

01 .290" HIGH

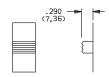
02 .290" HIGH WITH MARKINGS

SCREWDRIVER SLOT NO MARKING

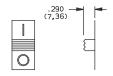
14 SCREWDRIVER SLOT WITH MARKINGS

ACTUATOR TOP FLUSH 230V 1150

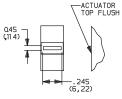
Actuator color is red with white 115V-230V markings (std.).



Actuator color is black.



markings are reversed on V702 and V802 models. Actuator color is black with white markings (std.).



Actuator color is red.



Markings are reversed on V702 and V802 models. Actuator color is red with actuator markings white markings (std.).



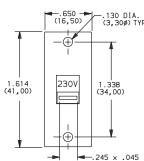
and terminals.

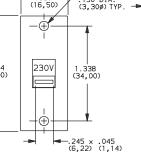
MOUNTING STYLE

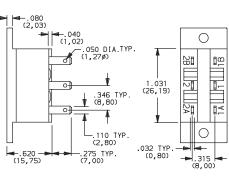
SS PANEL WITH MOUNTING EARS

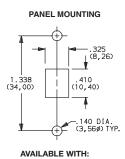


V80212SS05Q **DPDT**







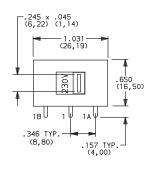


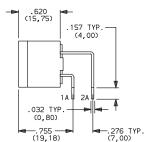
Models: All. Terminations: 02 and 05

MA RIGHT ANGLE, PC THRU-HOLE

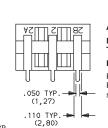


V80212MA08Q Horizontal Actuation





I-34



AVAILABLE WITH:

Models: All Terminations: 08 PC MOUNTING

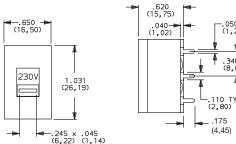
PC mount, side actuated. For mounting information, see TERMINATIONS section, page I-36.

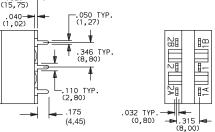


Third Anale

Dimensions are shown: Inch (mm) Specifications and dimensions subject to change

DPDT





AVAILABLE WITH:

All models with 02 terminations

PC MOUNTING

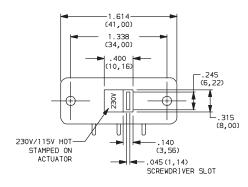
PC mount, top actuated. For mounting information, see TERMINATIONS section, page I-36.

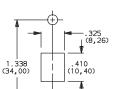


V80212MS02Q

DPDT

RIGHT ANGLE PANEL WITH MOUNTING EARS





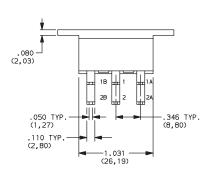
-.140 DIA. (3,56ø) TYP.

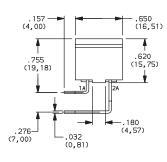
PANEL MOUNTING

AVAILABLE WITH: All models with 08 terminations

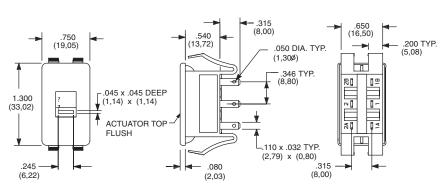


V80213SL08Q Horizontal Actuation **DPDT**

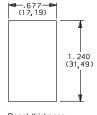




SNAP-IN PANEL MOUNT



PANEL MOUNTING



Panel thickness: .020-.200 THK. (0,50)(5,08)

AVAILABLE WITH:

All models with 02 & 05 terminations



V80212S205Q

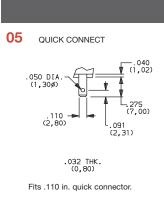
DPDT

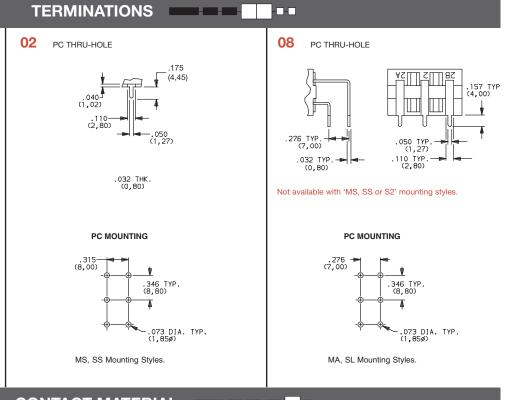


Third Angle

Dimensions are shown: Inches (mm) Specifications and dimensions subject to change







CONTACT	MATERIAL

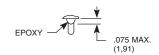
OPTION CODE	CONTACT MATERIAL	RATINGS	
Q	SILVER ¹	POWER	10 GPA @ 125 V AC 50/60 Hz T85; 5 GPA @ 250 V AC 50/60 Hz T85; 2 (0.5)A @ 250 VAC 50/60 Hz T85; 4RA @ 30 VDC T85

^{*} Note: See Technical Data section of this catalog for RoHS compliant and compatible definitions and specifications.

All models c 15 with all options.

NOTE: Any models supplied with Q contact material are RoHS compliant.







www.ck-components.com

¹ CONTACTS & TERMINALS: Copper, silver plated (standard with all termination options).

Mouser Electronics

Authorized Distributor

Click to View Pricing, Inventory, Delivery & Lifecycle Information:

C&K Switches:

V80201SS05Q V80212SS05Q V80201MA08Q V80213S205Q V80212MA08Q V70212MS02Q V80212MS02Q V80213SS05Q V80214SS05Q V80114SS05Q V70102SS05Q V70113SS05Q V70114S205Q V70212SS05Q V80212MS02QE V80212S205Q V80213MA08Q V80213MS02Q V80214MS02Q V80214S205Q V70213SS05Q V70212SS05QE V70113S205Q V70201MS02Q V80214S205QE V80202SS05Q V70114MA08Q V70213MA08Q V80102MS02QE V80102MS02QE V80202MS02QE V70214MA08Q V80212SL08Q V80213SL08Q V70212S205QE V80112MA08Q V70213S205QE V80112MA08Q V70212S205QE V80102SS05Q V70212S205QE V80202MS02QE V80202MA08Q V70212MA08QC V80214MS02QE V80212SS05QE V80202MA08Q V70212MA08QC V80214MA08Q V70214S205QE V70213S205QE V80214MS02QE V80212SS05QE V80202MA08Q V70212MA08QC V80214MA08Q V70214S205QE V70213S205QE V70213S205QE V70214S205QE V80214MS02QE V80212SS05QE V80202MA08Q V70212MA08QC V80214MA08Q V70214S205QE V70113S205QE