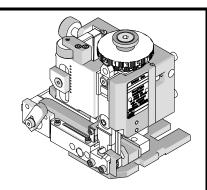


Mini-Mac Applicator Application Tooling Specification Mechanical Feed-Front Metal Strip Order No. 63895-0800



FEATURES

- Directly adapts to most automatic wire processing machines
- Applicator designed to industry standard mounting and shut height 135.80mm (5.346")
- Quick set-up time; plus the crimp height, track and feed adjustments can be set without removing the applicator from the press
- Fine adjustment allows users to achieve target with little effort by adjusting in increments of .015mm (.0006") for conductor crimp height and .063mm (.0025") for insulation height
- Independent adjustment rings allow users to quickly adjust the conductor or insulation crimp height without affecting each other.

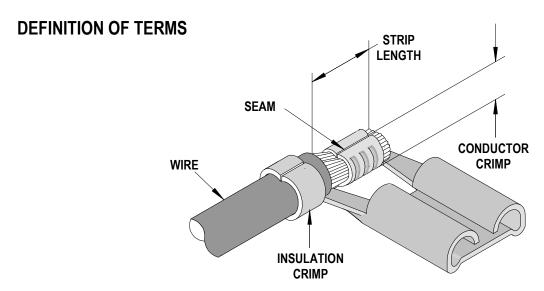
SCOPE

<u>Products:</u> Quick Disconnect, Female, Flag, for 0.50-1.00mm² (18-20 AWG) Wire, Accepts 6.35mm (.250") by 0.81mm (.032") Tab Crimp Terminals.

Terminal Series No.	Terminal Order No.		Wire Size		Insulation Diameter IPC/WHMA-A620 → Terminal (Max) → →				Strip Length	
Series No.			AWG	mm²	mm	ln.	mm	ĺn.	mm	ln.
			-	2.50						
94030	94030-5010	94030-5011	-	1.50	2.10-2.60	.083102	3.70	.146	6.00-7.00	.236276
			-	1.00						
◆To achieve optimum IPC-A620 insulation crimps, use this insulation OD range.										

To achieve optimum IPG-Aozo insulation crimps, use this insulation OD range.

◆ ◆ Overall insulation OD specification for terminal.



The above terminal drawing is a generic terminal representation. It is not an image of any terminal listed in the scope.

Doc No: ATS-638950800 Release Date: 10-07-08 **UNCONTROLLED COPY** Page 1 of 5 Revision: A Revision Date: 10-07-08

CRIMP SPECIFICATION

After crimping, the crimp profiles should measure the following:

	Wire Size		Conductor					Pull Force				
Terminal Series No.			Crimp Height		Crimp Width Maximum		Crimp Height (Ref)		Crimp Width Maximum		Minimum	
	AWG	mm ²	mm	ln.	mm	ln.	mm	ln.	mm	ln.	N	Lb.
94030	-	2.50	2.05-2.15	.081085	2.95	.116	3.35-3.45	.132136	4.50	.177	245.2	55.12
	-	1.50	1.85-1.95	.073077	2.95	.116	2.85-2.95	.112116	4.50	.177	196.1	44.09
	-	1.00	1.70-1.80	.067071	2.95	.116	2.70-2.80	.106110	4.50	.177	156.9	35.27

* Tool Qualification Notes:

- 1. Pull Force should be measured with no influence from the insulation crimp.
- 2. The above specifications are guidelines to an optimum crimp.

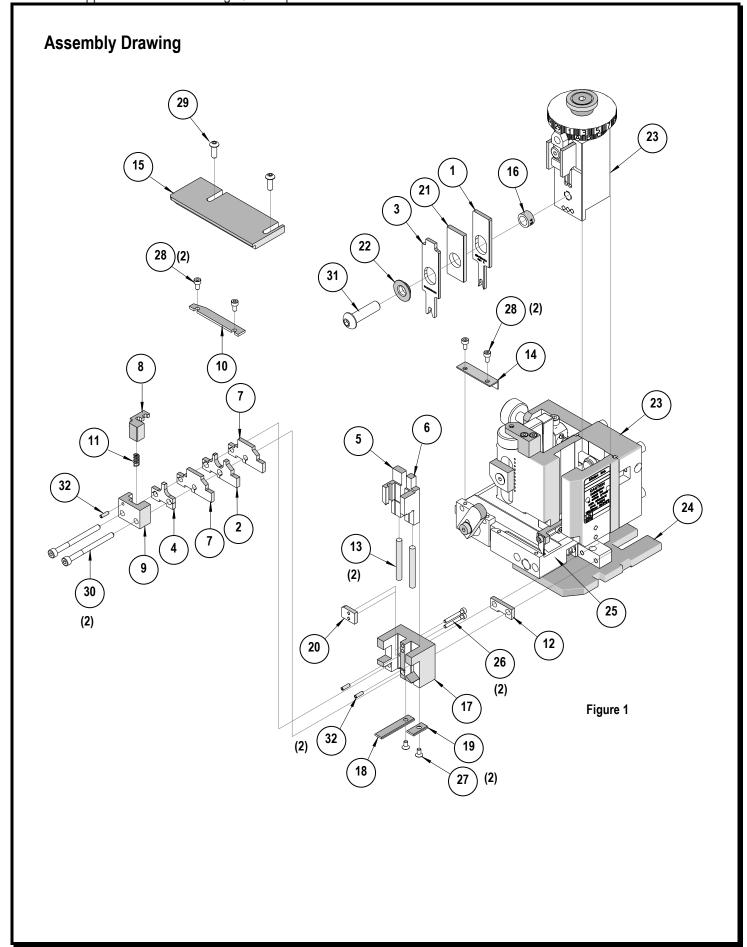
UNCONTROLLED COPY Doc No: ATS-638950800 Page 2 of 5 Release Date: 10-07-08 Revision Date: 10-07-08 Revision: A

PARTS LIST

Mini-Mac Applicator 63895-0800									
Item	Order No	Engineering No.	Description	Quantity					
Perishable Tooling									
	63895-0870	63895-0870	Tool Kit (All "Y" Items)	REF					
1	63475-0003	63475-0003	Conductor Punch-2.80pw	1 Y					
2	63895-0802	63895-0802	Anvil	1 Y					
3	63476-0003	63476-0003	Insulation Punch-4.40pw	1 Y					
4	63456-0056	63456-0056	Insulation Anvil	1 Y					
5	63895-0705	63895-0705	Cut Punch Left	1 Y					
6	63895-0706	63895-0706	Cut Punch Right	1 Y					
7	63895-0703	63895-0703	Cut-Off Die-Front	2 Y					
8	63895-0735	63895-0735	Lifter	1 Y					
9	63895-0734	63895-0734	Retainer Lifter	1 Y					
Other Components (Ref. 50850)									
10	11-18-5015	60805A122	Front Cover	1					
11	11-24-1067	4996-4	Cut Off Plunger Spring	1					
12	63443-2310	63443-2310	3.50mm Spacer	1					
13	63600-2995	63600-2995	Compression Spring	2					
14	63890-0042	63890-0042	Terminal Drag Cover	1					
15	63890-0046	63890-0046	Rear Cover	1					
16	63890-0866	63890-0866	Collar-6.40 Long	1					
17	63895-0731	63895-0731	Guide Cut Punch	1					
18	63895-0732	63895-0732	Key 37	1					
19	63895-0733	63895-0733	Key 16	1					
20	63895-0736	63895-0736	Wire Stop	1					
21	63895-0737	63895-0737	Punch Spacer 3.65	1					
22	63895-0738	63895-0738	Tooling Washer	1					
		Fran	ne						
23	63801-3201	63801-3201	Тор	1					
24	63801-3281	63801-3281	Base	1					
25	63801-4650	63801-4650	Track	1					
		Hardy	vare						
26	N/A	N/A	M2.5 by 20 Long SHCS	2**					
27	N/A	N/A	M3 by 6 Long FHCS	2**					
28	N/A	N/A	M3 by 6 Long SHCS	4**					
29	N/A	N/A	M4 by 12 Long BHCS	2**					
30	N/A	N/A	M4 by 50 Long SHCS	2**					
31	N/A	N/A	M8 by 35 Long BHCS	1**					
32	N/A	N/A	2.5mm by 8 Lg Roll Pin	3**					
** Available from an industrial supply company such as MSC (1-800-645-7270).									

Doc No: ATS-638950800 Release Date: 10-07-08 **UNCONTROLLED COPY** Page 3 of 5

Revision: A Revision Date: 10-07-08



Doc No: ATS-638950800 Revision: A Release Date: 10-07-08 Revision Date: 10-07-08

NOTES

- 1. Molex recommends an extra perishable tooling kit be maintained at your facility.
- 2. Verify tooling alignment by manually cycling the press with applicator before crimping under power. Check that all screws are tight.
- 3. Slugs, terminals, dirt, and oil should be kept clear of work area.
- 4. Wear safety glasses at all times.
- 5. For recommended maintenance refer to the Mini-Mac Applicator Manual (Document no. 63880-0000).

CAUTION: This applicator should only be used in a press with a shut height of 135.80 mm (5.346"). Tooling damage could result at a lower setting.

CAUTION: To prevent injury, never operate this applicator without the guards supplied with the press or wire-processing machine in place. Reference the press or wire processing manufacturer's instruction manual.

CAUTION: Molex crimp specifications are valid only when used with Molex terminals, applicators and tooling.

Contact Information

For more information on Molex application tooling please contact Molex at 1-800-786-6539.

Americas Headquarters Lisle, Illinois 60532 U.S.A. 1-800-78MOLEX amerinfo@molex.com

Far East North Headquarters Yamato, Kanagawa, Japan 81-462-65-2324 feninfo@molex.com

Jurong, Singapore 65-6-268-6868 fesinfo@molex.com

Far East South Headquarters European Headquarters Munich, Germany 49-89-413092-0 eurinfo@molex.com

Corporate Headquarters 2222 Wellington Ct. Lisle. IL 60532 U.S.A. 630-969-4550 Fax: 630-969-1352

Visit our Web site at http://www.molex.com

UNCONTROLLED COPY Doc No: ATS-638950800 Release Date: 10-07-08 Page 5 of 5 Revision Date: 10-07-08 Revision: A

Mouser Electronics

Authorized Distributor

Click to View Pricing, Inventory, Delivery & Lifecycle Information:

Molex:

63895-0802 63895-0870