





HTG3500 SERIES

Relative Humidity and Temperature Module

SPECIFICATIONS

- Suitable for small bulk assembly
- Product free from Lead, Cr (6+), Cd and Hg. Compliant with RoHS
- Full interchangeability. Better than +/-3%RH and +/-0.25°C
- Humidity calibrated within +/- 3% RH @ 55% RH
- Temperature measurement through NTC direct output

Based on the rugged MEAS-France humidity sensor, the HTG3500 Series are dedicated humidity and temperature plug and play transducers designed for OEM applications where reliable and accurate measurements are needed. Direct interface with a micro-controller is made possible with the modules humidity linear voltage and direct NTC outputs. The HTG3500 Series are designed for high volume and demanding applications where power consumption is critical.

FEATURES

- Demonstrated reliability and long term stability
- Reliability not affected by repeated condensation

APPLICATIONS

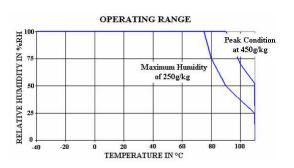
- Automotive
- Home Appliance
- Printers

PERFORMANCE SPECS

MAXIMUM RATINGS

Ratings	Symbol	Value	Unit
Storage Temperature	T _{stg}	-40 to +125	°C
Supply Voltage (Peak)	Vcc	20	V _{dc}
Humidity Operating Range	RH	0 to 100	%RH
Temperature Operating Range	Ta	-40 to +110	°C
Maximum Output Current (Peak)	I _{peak}	3	mA
Maximum Power	Pd	10	mW

Peak conditions: less than 10% of the operating time.



ELECTRICAL CHARACTERISTICS

(@T=23°C, $R_L>1M\Omega$ unless otherwise noted)

Humidity Characteristics	Symbol	Min	Тур	Max	Unit
Humidity Measuring Range	RH	0		100	%RH
Relative Humidity Accuracy (10% to 95%RH)			±3	±5	%RH
Temperature coefficient (10°C to 50°C)	Tcc		-0.05	-0.1	%RH/°C
Recovery time after 150 hours of condensation	t		10		S
Humidity hysteresis			+/-1		%RH
Output impedance	Z			50	Ω
Sink current capability (R _{L_Min} = 8 kOhms) (1)	I			1	mA
Warm up time (90% of signal)	tw		150		ms
Time Constant (at 63% of signal) 33%RH to 75%RH (2)	τ		5	10	s

⁽¹⁾ Conditions of sink current: Vout + 0.054V (3%RH) at Vout = 0.600 V (Vout min)

⁽²⁾ At 1m/s air flow

Temperature Characteristics*	Symbol	Min	Тур	Max	Unit
Nominal resistance @ 25°C	R	9.9	10	10.1	kΩ
Beta value : B25/50	В	3346	3380	3414	K
Temperature measuring range	Ta	-40		85	°C
Nominal Resistance Tolerance at 25°C	Rn		1		%
B value tolerance	В		1		%
Time Constant	Т		10		s

^{*} Except for low temperatures

POWER SUPPLY OPTION OF HTG3500 SERIES AT $3.3V_{DC}$ OR AT $5V_{DC}$

At $3.3V_{DC}$ or at $5V_{DC}$ power supply, there is no measurable impact of type of powering on temperature and RH accuracy.

NOMENCLATURE

HTG35YZ CH Connector Type Voltage Supply: 3 for 3,3 Volts 5 for 5 Volts Mechanical Package: 1 for Housing with screw/fastener mount capability 3 for Housing with PTFE membrane 5: Voltage

Specific electrical and metrological characteristics

HTG35Y3

Characteristics	Symbol	Min	Тур	Max	Unit
Voltage Supply (1) (2)	Vcc	3	3.3	3.46	V_{dc}
Nominal Output @55%RH	V_{out}	1.462	1.515	1.568	V
Humidity Average Sensitivity	ΔmV/RH	-	+18	-	mV/%RH
Current consumption	Icc	-	1.0	1.2	mA dc

(1) Module is ratiometric to voltage supply

HTG35Y5

Characteristics	Symbol	Min	Тур	Max	Unit
Voltage Supply (1) (2)	V _{cc}	4.75	5	5.25	V _{dc}
Nominal Output @55%RH	V_{out}	2.401	2.480	2.559	V
Humidity Average Sensitivity	ΔmV/RH	-	+26	-	mV/%RH
Current consumption	Icc	-	1.2	1.5	mA dc

(1) Module is ratiometric to voltage supply

TYPICAL PERFORMANCE CURVES

HUMIDITY SENSOR

Humidity Look-up Tables

F	Reference Output Values (Vcc = 5V)		•	Re	eference Output \	/alues (Vcc =	: 3.3V)	
	In any power mode					In any po	<u>wer mode</u>	
RH (%)	Vout (mV)	RH (%)	Vout (mV)	RH (%)	Vout (mV)	RH (%)	Vout (mV)
10	1235	55	2480	10		690	55	1515
15	1390	60	2605	15		795	60	1595
20	1540	65	2730	20		895	65	1680
25	1685	70	2860	25		990	70	1765
30	1825	75	2990	30		1080	75	1850
35	1960	80	3125	35		1170	80	1940
40	2090	85	3260	40		1255	85	2030
45	2220	90	3400	45		1345	90	2120
50	2350	95	3530	50		1430	95	2205

POLYNOMIAL EQUATIONS

HTG35Y5 Modeled Voltage Output

 $V_{out} = 8.43E^{-4} RH^3 - 0.1485 RH^2 + 34.16 RH + 909$ RH = -1.564E⁻⁹ $V_{out}^3 + 1.205E^{-5}V_{out}^2 + 8.22E^{-3}V_{out} - 15.6$ with V_{out} in mV and RH in %

LINEAR EQUATIONS

 $V_{out} = 26.23 \text{ RH} + 1032$ $RH = 0.03812 V_{out} - 39.36$ with V_{out} in mV and RH in %

POLYNOMIAL EQUATIONS

HTG35Y3 Modeled Voltage Output

 $V_{out} = 5.57E^{-4} RH^3 - 9.81E^{-2} RH^2 + 22.55 RH + 477.2$ $RH = -5.38E^{-9} V_{out}^3 + 2.55E^{-5} V_{out}^2 + 1.9E^{-2} V_{out} - 13.5$ with V_{out} in mV and RH in %

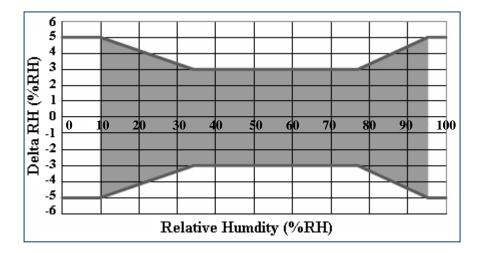
LINEAR EQUATIONS

 $V_{out} = 17.52 \text{ RH} + 544.1$ $RH = 0.057 V_{out} - 31.0$ with V_{out} in mV and RH in %

⁽²⁾ Maximum power supply ramp up time to VCC should be less than 20ms

⁽²⁾ Maximum power supply ramp up time to VCC should be less than 20ms

Humidity error budget conditions at 23°C



HTG3500 series modules are specified for maximum accuracy measurements within 10 to 95 %RH.

Excursion out of this range (< 10% or > 95% RH, including condensation) does not affect the reliability of HTG3500 series characteristics.

TEMPERATURE SENSOR

· Typical temperature output

Depending on the needed temperature measurement range and associated accuracy, we suggest two methods to access to the NTC resistance values.

$$R_T = R_N \times e^{\beta \left(\frac{1}{T} - \frac{1}{T_N}\right)}$$

R_T NTC resistance in Ω at temperature T in K

 $R_{N} - NTC$ resistance in Ω at rated temperature T in K

T, T_N Temperature in K

β Beta value, material specific constant of NTC

e Base of natural logarithm (e=2.71828)

 \odot The exponential relation only roughly describes the actual characteristic of an NTC thermistor can, however, as the material parameter β in reality also depend on temperature. So this approach is suitable for describing a restricted range around the rated temperature or resistance with sufficient accuracy.

② For practical applications, a more precise description of the real R/T curve may be required. Either more complicated approaches (e.g. the Steinhart-Hart equation) are used or the resistance/temperature relation as given in tabulation form. The below table has been experimentally determined with utmost accuracy for temperature increments of 1 degree.

Actual values may also be influenced by inherent self-heating properties of NTCs. Please refer to MEAS-France Application Note HPC106 "Low power NTC measurement".

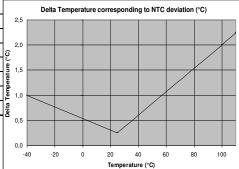
Temperature Look-up Table

Temp	R
(°C)	(Ω)
-40	195652
-39	184917
-38	174845
-37	165391
-36	156513
-35	148171
-34	140330
-33	132958
-32	126022
-31	119494
-30	113347
-29	107565
-28	102116
-27	96978
-26	92132
-25	87559
-24	83242
-23	79166
-22	75316
-21	71677
-20	68237
-19	64991
-18	61919
-17	59011
-16	56258
-15	53650
-14	51178
-13	48835
-12	46613
-11	44506
-10	42506
-9	40600
-8	38791
-7	37073
-6	35442
-5	33892
-4	32420
-3	31020
-2	29689
-1	28423

Temp	R
(°C)	(Ω)
0	27219
1	26076
2	24988
3	23951
4	22963
5	22021
6	21123
7	20267
8	19450
9	18670
10	17926
11	17214
12	16534
13	15886
14	15266
15	14674
16	14108
17	13566
18	13049
19	12554
20	12081
21	11628
22	11195
23	10780
24	10382
25	10000
26	9634
27	9284
28	8947
29	8624
30	8315
31	8018
32	7734
33	7461
34	7199
35	6948
36	6707
37	6475
38	6253
39	6039

T	
Temp	R
(°C)	(Ω)
40	5834
41	5636
42	5445
43	5262
44	5086
45	4917
46	4754
47	4597
48	4446
49	4301
50	4161
51	4026
52	3896
53	3771
54	3651
55	3535
56	3423
57	3315
58	3211
59	3111
60	3014
61	2922
62	2834
63	2748
64	2666
65	2586
66	2509
67	2435
68	2364
69	2294
70	2228
71	2163
72	2100
73	2040

Temp	R
(°C)	(Ω)
80	1669
81	1622
82	1578
83	1535
84	1493
85	1452
86	1413
87	1375
88	1338
89	1303
90	1268
91	1234
92	1202
93	1170
94	1139
95	1110
96	1081
97	1053
98	1026
99	999
100	974
101	949
102	925
103	902
104	880
105	858
106	837
107	816
108	796
109	777
110	758



0.1°C tolerance on Resistance Measurement

Steinhart-Hart coefficients

According to the equation below, the Steinhart-Hart coefficients for the operating temperature range for HTG3500 products thermistor are:

$$\frac{1}{T} = a + b * \ln(R) + C * \ln(R) * \ln(R) * \ln(R)$$

R NTC resistance in Ω at temperature T in K

T Temperature in K

a Constant value (a= 8.61393E-04)

b Constant value (b= 2.56377E-04)

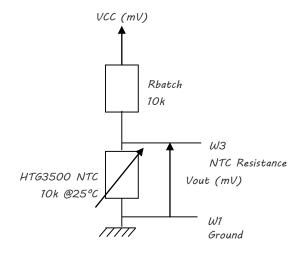
c Constant value (c= 1.68055E-07)

Temperature Interface circuit

Concerning the temperature sensor of the HTG3500 Series products, the following measuring method described below is based on a voltage bridge divider circuit. It uses only one resistor component (Rbatch) at 1% to design HTM2500 temperature sensor interfacing circuit.

Rbatch is chosen to be equal to NTC @25°C to get: Vout = Vcc/2 @25°C.

The proposal method connects Rbatch to Vcc (5Vdc) and NTC to Ground. It leads to a negative slope characteristic (Pull-Up Configuration).



$$V_{OUT}(mV) = \frac{Vcc(mV) * NTC_{HTG3500}(\Omega)}{R_{batch}(\Omega) + NTC_{HTG3500}(\Omega)}$$

Temperature (°C)	Resistance (Ω)	Pull-Up Configuration Vout (mV)
-40	195652	4757
-30	113347	4595
-20	68237	4361
-10	42506	4048
0	27219	3657
10	17926	3210
20	12081	2736
25	10000	2500
30	8315	2270
40	5834	1842
50	4161	1469
60	3014	1158
70	2228	911
80	1669	665
90	1268	563
100	974	444
110	758	352

CONNECTING AND MECHANICAL CHARACTERISTICS

CONNECTING CHARACTERISTICS

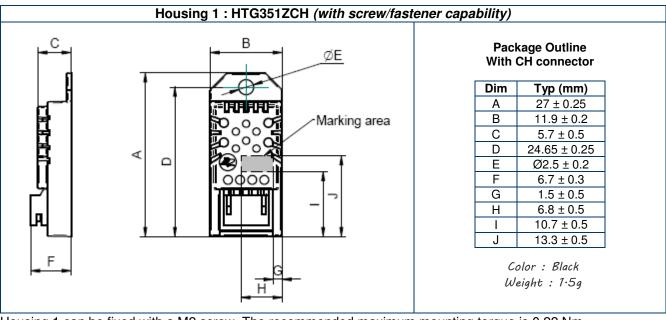
Connector Type	Symbo I	Overview	Housing	Connector Pitch	Connector Footprint	Mating Connector *
Side Connector	СН	1234 1234	1 & 3	-	1.5 mm	JST ZHR-4

^{*} For alternate connector type, please contact factory.

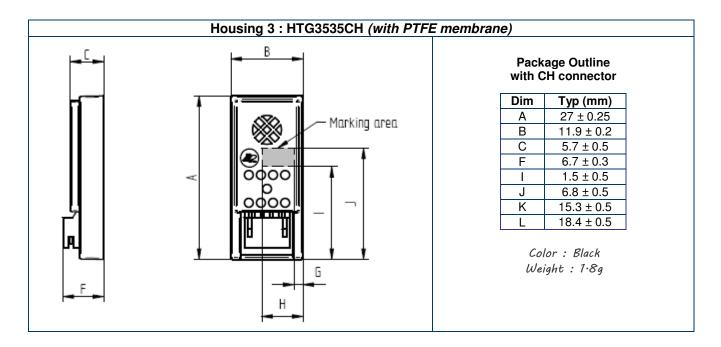
Pin Out Assignment

N°	Function	
1	Ground	
2	Vcc – Voltage Supply	
3	3 NTC – Temperature	
4	Vout – Humidity	

MECHANICAL CHARACTERISTICS: HTG3500 SERIES PACKAGE OUTLINE



Housing 1 can be fixed with a M2 screw. The recommended maximum mounting torque is 0.22 Nm.



RESISTANCE TO PHYSICAL AND CHEMICAL STRESSES

HTG3500 Series have passed through qualification processes of MEAS-France including vibration, shock, storage, high temperature and humidity, ESD.

HTG3500 Series contain circuits to protect its inputs and outputs against Electrostatic discharges (ESD) up to $\pm 15 kV$, air discharge.

HTG3500 Series are protected against EMC interferences.

HTG3500 Series are protected against reverse polarity.

Additional tests under harsh chemical conditions demonstrate good operation in presence of salt atmosphere, SO₂ (0.5%), H₂S (0.5%), O₃, NO_x, NO, CO, CO₂, Softener, Soap, Toluene, acids (H₂SO₄, HNO₃, HCl), HMDS, Insecticide, Cigarette smoke, a non-exhaustive list.

HTG3500 Series are not light sensitive.

ORDERING INFORMATION

HTG35YZ CH

Х	Υ		Y Z		СН
Output voltage	Housing		Voltage	e supply	Connector Type
5	1	3	3	5	
Voltage	With screw/fastener	With PTFE membrane	3,3V	5	CH

Product	Order Reference		
HTG3513CH	HPP815A533		
HTG3515CH	HPP815A535		
HTG3535CH	HPP815F535		

EUROPE

Measurement Specialties, Inc - MEAS France Impasse Jeanne Benozzi CS 83 163 31027 Toulouse Cedex 3 FRANCE Tel:+33 (0)5 820.822.02

Tel:+33 (0)5 820.822.02 Fax:+33 (0)5.820.821.51

Sales: humidity.sales@meas-spec.com

TE.com/sensorsolutions

Measurement Specialties, Inc., a TE Connectivity company.

Measurement Specialties, TE Connectivity, TE Connectivity (logo) and EVERY CONNECTION COUNTS are trademarks. All other logos, products and/or company names referred to herein might be trademarks of their respective owners.

The information given herein, including drawings, illustrations and schematics which are intended for illustration purposes only, is believed to be reliable. However, TE Connectivity makes no warranties as to its accuracy or completeness and disclaims any liability in connection with its use. TE Connectivity's obligations shall only be as set forth in TE Connectivity's Standard Terms and Conditions of Sale for this product and in no case will TE Connectivity be liable for any incidental, indirect or consequential damages arising out of the sale, resale, use or misuse of the product. Users of TE Connectivity products should make their own evaluation to determine the suitability of each such product for the specific application.

© 2015 TE Connectivity Ltd. family of companies All Rights Reserved.

Mouser Electronics

Authorized Distributor

Click to View Pricing, Inventory, Delivery & Lifecycle Information:

TE Connectivity:

HTG3535PVBL HTG351XCH / PVBL HPP815A535 HTG353XCH / PVBL