

Disc Type Capacitors with Lead

High Voltage Ceramic Capacitors

Automotive Grade, Low dissipation at high frequency

CK45-RR series

Type: CK45-R [R characteristics, Edc: 1kV to 2kV]





REMINDERS FOR USING THESE PRODUCTS

Before using these products, be sure to request the delivery specifications.

SAFETY REMINDERS

Please pay sufficient attention to the warnings for safe designing when using these products.

⚠ REMINDERS
Do not use or store in locations where there are conditions such as gas corrosion (salt, acid, alkali, etc.).
Before soldering, be sure to preheat components. The preheating temperature should be set so that the temperature difference between the solder temperature and product temperature does not exceed 150°C.
Soldering corrections after mounting should be within the range of the conditions determined in the specifications. If overheated, a short circuit, performance deterioration, or lifespan shortening may occur.
Self heating (temperature increase) occurs when the power is turned ON, so the tolerance should be sufficient for the set thermal design.
Do not use for a purpose outside of the contents regulated in the delivery specifications.
The products listed on this catalog are intended for use in automotive electronic equipment under a normal operation and use condition.
The products are not designed or warranted to meet the requirements of the applications listed below, whose performance and/or quality require a more stringent level of safety or reliability, or whose failure, malfunction or trouble could cause serious damage to society, person or property.

If you intend to use the products in the applications listed below or if you have special requirements exceeding the range or conditions

- (1) Aerospace/Aviation equipment
- (2) Transportation equipment (electric trains, ships, etc.)

set forth in the each catalog, please contact us.

- (3) Medical equipment
- (4) Power-generation control equipment
- (5) Atomic energy-related equipment
- (6) Seabed equipment
- (7) Transportation control equipment

- (8) Public information-processing equipment
- (9) Military equipment
- (10) Electric heating apparatus, burning equipment
- (11) Disaster prevention/crime prevention equipment
- (12) Safety equipment
- (13) Other applications that are not considered general-purpose applications
- O Please refer to the guideline of notabilia for fixed ceramic capacitors issued by JEITA(Japan Electronics and Information Technology Association, EIAJ RCR-2335).

When designing your equipment even for automotive-purpose applications, you are kindly requested to take into consideration securing protection circuit/device or providing backup circuits in your equipment.



Disc Type Capacitors with Lead

Product compatible with RoHS directive Halogen-free

High Voltage Ceramic Capacitors, Automotive Grade, Low dissipation at high frequency

Overview of CK45-RR Series

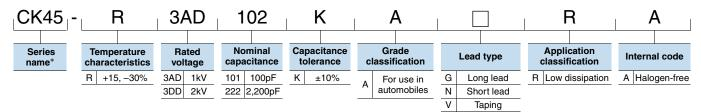
FEATURES

- O AEC-Q200 compliant.
- 1,000 cycles guaranteed under heat shock testing at -55°C to +125°C.
- OIt can be used as a capacitor for snubber circuits used in automobiles (EV, HEV).
- O Low dissipation factor, and decreased self-heating temperature in the high frequency, and high voltage application.
- These products shall conform to RoHS Directive due to lead(Pb) free of lead wire and internal solder material.
- Ocompatible with halogen-free external resin coating

APPLICATION

For use in snubber circuit protection for battery chargers used in automobiles.

■ PART NUMBER CONSTRUCTION



^{*} Please refer to P-5~6 about the product dimensions.

OPERATING TEMPERATURE RANGE

Temperature	Temperature range*				
characteristics	Operating temperature	Storage temperature**			
	(°C)	(°C)			
R	-40 to +125	-40 to +125			

 $^{^{\}ast}$ The maximum operating temperature of 125°C includes capacitor self-generated heat of up to 20°C.

PACKAGE QUANTITY

Туре	Package quantity			
	Taping (pieces / box)	Bulk (pieces / bag)		
CK45-R	1000	1000		

 ⁵⁰⁰ pieces applies to the following part. CK45-R3AD222KAVRA

^{**} After capacitor is mounted on board, the storage temperature range is applied.

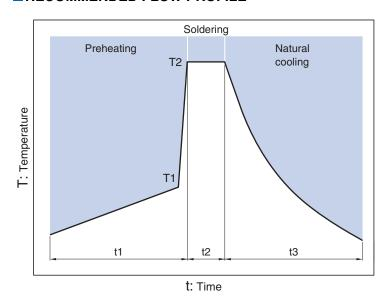
RoHS Directive Compliant Product: See the following for more details related to RoHS Directive compliant products. http://product.tdk.com/en/environment/rohs/

Halogen-free: Indicates that CI content is less than 900ppm, Br content is less than 900ppm, and that the total CI and Br content is less than 1500ppm.



Overview of CK45-RR Series

■ RECOMMENDED FLOW PROFILE



Preheating		Peak		Natural cooling
Temp.	Time	Temp.	Time	Time
T1	t1	T2	t2	t3
110°C min.	30 to 60s.	260°C	Within 10s.	Over 60s.



CK45-R Type

CAPACITANCE AND DIMENSIONS

□Temperature Characteristics: R (+15, -30%)

□Rated Voltage Edc: 1kV

Capacitance	Capacitance tolerance	Dimensi	ons (mm)		Taping			
(pF)		D max.	T max.	F (Applied to bulk)	F (Applied to taping)	d	dimensions***	Part No.*
100	±10%	6.0	5.0	5.0±1.5	5.0+0.8,-0.2	0.6±0.05	V1	CK45-R3AD101KA RA**
150	±10%	6.0	5.0	5.0±1.5	5.0+0.8,-0.2	0.6±0.05	V1	CK45-R3AD151KA□RA
220	±10%	7.0	5.0	5.0±1.5	5.0+0.8,-0.2	0.6±0.05	V1	CK45-R3AD221KA□RA
330	±10%	7.5	5.0	5.0±1.5	5.0+0.8,-0.2	0.6±0.05	V1	CK45-R3AD331KA□RA
470	±10%	8.5	5.0	5.0±1.5	5.0+0.8,-0.2	0.6±0.05	V1	CK45-R3AD471KA□RA
680	±10%	9.5	5.0	5.0±1.5	5.0+0.8,-0.2	0.6±0.05	V1	CK45-R3AD681KA□RA
1,000	±10%	11.0	5.0	5.0±1.5	5.0+0.8,-0.2	0.6±0.05	V1	CK45-R3AD102KA□RA
1,500	±10%	12.5	5.0	7.5±1.5	7.5±0.8	0.6±0.05	V2	CK45-R3AD152KA□RA
2,200	±10%	15.0	5.0	7.5±1.5	7.5±0.8	0.6±0.05	V3	CK45-R3AD222KA□RA

^{*} The part numbers are TDK's standard specification products.

LIST OF STANDARD LEAD SHAPES

Symbol G
Bulk/Long lead

Symbol N
Bulk/Short lead

Taping

Vertical kink

Terminal Symbol V
Taping

Total Symbol V
Taping

- TDK's standard product is vertical kink.
- \bullet TDK's recommendation is short lead type with the symbol N for bulk products.

^{**} The " \square " of the Part Number contains the lead type, G, N or V. Please refer to the details of each shape is shown below.

^{***} Please refer to P-7 about the taping dimemsions.



CK45-R Type

CAPACITANCE AND DIMENSIONS

□Temperature Characteristics: R (+15, -30%)

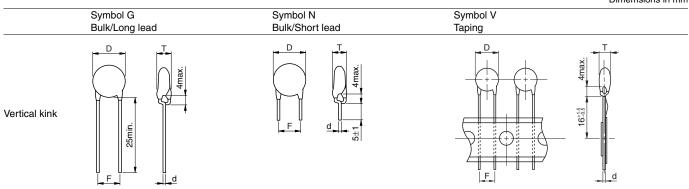
□Rated Voltage Edc: 2kV

Capacitance	Capacitance	Dimensions (mm)					Taping	
(pF)	tolerance	D max.	T max.	F (Applied to bulk)	F (Applied to taping)	d	dimensions***	Part No.*
100	±10%	6.0	6.0	7.5±1.5	7.5±0.8	0.6±0.05	V2	CK45-R3DD101KA□RA**
150	±10%	7.0	6.0	7.5±1.5	7.5±0.8	0.6±0.05	V2	CK45-R3DD151KA□RA
220	±10%	7.5	6.0	7.5±1.5	7.5±0.8	0.6±0.05	V2	CK45-R3DD221KA□RA
330	±10%	8.5	6.0	7.5±1.5	7.5±0.8	0.6±0.05	V2	CK45-R3DD331KA□RA
470	±10%	9.5	6.0	7.5±1.5	7.5±0.8	0.6±0.05	V2	CK45-R3DD471KA□RA
680	±10%	10.5	6.0	7.5±1.5	7.5±0.8	0.6±0.05	V2	CK45-R3DD681KA□RA
1,000	±10%	12.5	6.0	7.5±1.5	7.5±0.8	0.6±0.05	V2	CK45-R3DD102KA□RA

^{*} The part numbers are TDK's standard specification products.

LIST OF STANDARD LEAD SHAPES

Dimemsions in mm



- TDK's standard product is vertical kink.
- TDK's recommendation is short lead type with the symbol N for bulk products.

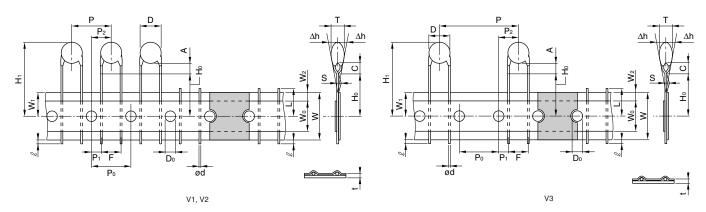
^{**} The " 🗆 " of the Part Number contains the lead type, G, N or V. Please refer to the details of each shape is shown below.

^{***} Please refer to P-7 about the taping dimemsions.



CK45-R Type

TAPING DIMEMSIONS



la	Cumbal	Dimensions(mm)			Remarks
Item	Symbol	V1	V2	V3	- Hemarks
Body diameter	D	Depends on the	e specification of	each product.	
Body thickness	Т	Depends on the	e specification of	each product.	
Lead-wire diameter	ød	0.6±0.05	0.6±0.05	0.6±0.05	
Pitch of component	Р	12.7±1.0	15.0±1.0	30.0±1.0	Including the slant of body
Feed hole pitch	P ₀	12.7±0.3	15.0±0.3	15.0±0.3	Excepting the tape splicing part
Feed hole center to lead	P1	3.85±0.7	3.75±0.7	3.75±0.7	
Feed hole center to component center	P ₂	6.35±1.3	7.5±1.3	7.5±1.3	
Lead-to lead distance	F	5+0.8, -0.2	7.5±0.8	7.5±0.8	Measuring point is bottom kink
Component alignment	Δh	0±2.0	0±2.0	0±2.0	Including the slanting body due to bending lead-wire
Tape width	W	18.0+1.0, -0.5	18.0+1.0, -0.5	18.0+1.0, -0.5	
Adhesive tape width	Wo	10.0min.	10.0min.	10.0min.	
Hole position	W ₁	9.0±0.5	9.0±0.5	9.0±0.5	
Adhesive tape position	W ₂	4.0max.	4.0max.	4.0max.	Adhesive tape do not stick out the tape
Bottom of kink from tape center	Hο	16.0+1.5, -0.5	16.0+1.5, -0.5	16.0+1.5, -0.5	
Height of body from tape center	H ₁	46.0max.	46.0max.	46.0max.	
Lead-wire protrusion	l	1.0max.	1.0max.	1.0max.	
Feed hole diameter	D ₀	4.0±0.2	4.0±0.2	4.0±0.2	
Total tape thickness	t	0.6±0.3	0.6±0.3	0.6±0.3	Including adhesive tape
Length of snipped lead	L	11.0max.	11.0max.	11.0max.	
Coating on lead	С	4.0max.	4.0max.	4.0max.	
Height of kink	Α	4.0max.	4.0max.	4.0max.	Measuring point is bottom kink
Spring action	S	2.0max.	2.0max.	2.0max.	

■ AMMO PACK INNER BOX SIZE



Dimensions in mm

Please be sure to request delivery specifications that provide further details on the features and specifications of the products for proper and safe use. Please note that the contents may change without any prior notice due to reasons such as upgrading.

[•] For more information about products with other capacitance or other data, please contact us.

Mouser Electronics

Authorized Distributor

Click to View Pricing, Inventory, Delivery & Lifecycle Information:

TDK:

CK45-R3DD151K-NR CK45-R3AD472K-NR CK45-R3AD101K-NR CK45-R3AD102K-NR CK45-R3AD121K-NR CK45-R3AD122K-NR CK45-R3AD151K-NR CK45-R3AD152K-NR CK45-R3AD181K-NR CK45-R3AD182K-NR CK45-R3AD221K-NR CK45-R3AD222K-NR CK45-R3AD271K-NR CK45-R3AD272K-NR CK45-R3AD331K-NR CK45-R3AD332K-NR CK45-R3AD391K-NR CK45-R3AD392K-NR CK45-R3AD471K-NR CK45-R3AD561K-NR CK45-R3AD681K-NR CK45-R3AD821K-NR CK45-R3DD101K-NR CK45-R3DD102K-NR CK45-R3DD121K-NR CK45-R3DD122K-NR CK45-R3DD152K-NR CK45-R3DD181K-NR CK45-R3DD182K-NR CK45-R3DD221K-NR CK45-R3DD222K-NR CK45-R3DD271K-NR CK45-R3DD272K-NR CK45-R3DD331K-NR CK45-R3DD332K-NR CK45-R3DD391K-NR CK45-R3DD392K-NR CK45-R3DD471K-NR CK45-R3DD472K-NR CK45-R3DD561K-NR CK45-R3DD681K-NR CK45-R3DD821K-NR CK45-R3FD101K-NR CK45-R3FD102K-NR CK45-R3FD121K-NR CK45-R3FD122K-NR CK45-R3FD151K-NR CK45-R3FD152K-NR CK45-R3FD181K-NR CK45-R3FD182K-NR CK45-R3FD221K-NR CK45-R3FD222K-NR CK45-R3FD271K-NR CK45-R3FD272K-NR CK45-R3FD331K-NR CK45-R3FD391K-NR CK45-R3FD471K-NR CK45-R3FD561K-NR CK45-R3FD681K-NR CK45-R3FD821K-NR CK45-R3AD681KANRA CK45-R3AD101KANRA CK45-R3DD681KANRA CK45-R3DD221KANRA CK45-R3AD102KANRA CK45-R3DD151KANRA CK45-R3DD331KANRA CK45-R3AD471KANRA CK45-R3AD152KANRA CK45-R3AD331KANRA CK45-R3DD101KANRA CK45-R3DD471KANRA CK45-R3AD222KANRA CK45-R3AD221KANRA CK45-R3AD151KANRA CK45-R3DD102KANRA CK45-R3AD681K-NRA CK45-R3DD471K-NRA CK45-R3FD101K-NRA CK45-R3FD102K-NRA CK45-R3FD152K-NRA CK45-R3FD222K-NRA CK45-R3AD102K-NRA CK45-R3AD331K-NRA CK45-R3DD102K-NRA CK45-R3DD221K-NRA CK45-R3DD331K-NRA CK45-R3FD471K-NRA CK45-R3FD681K-NRA CK45-R3AD222K-NRA CK45-R3AD221K-NRA CK45-R3FD151K-NRA CK45-R3FD221K-NRA CK45-R3AD471K-NRA CK45-R3AD101K-NRA CK45-R3AD151K-NRA CK45-R3DD152K-NRA CK45-R3FD331K-NRA CK45-R3AD102K-GRA CK45-R3AD152K-NRA