DA Series Miniature Single Pole Rocker Switches

Features/Benefits

- Nice actuator styling with multiple options
- Guards to prevent accidental actuation
- Momentary and maintained functions
- IP65 splash proof rubber boot option
- RoHS compliant

c **Fl**us UL 61058-1

Typical Applications

- Small appliances
- Computers and peripherals
- Medical instrumentation



Specifications

CONTACT RATING:

16 AMPS @ 125 VAC, 1/3 HP;

10 AMPS @ 250 VAC, 1/2 HP.

10 AMPS @ 125 VAC, 6 AMPS @ 250 VAC.

ELECTRICAL LIFE: 10,000 make and break cycles at full load.

INSULATION RESISTANCE: $10^8 \Omega$ min.

DIELECTRIC STRENGTH: 1,500 VRMS @ sea level. OPERATING TEMPERATURE: -20°C to +85°C

Materials

HOUSING AND ACTUATOR: 6/6 nylon (UL94V-2), black, matte finish.

ILLUMINATED ACTUATOR: Polycarbonate, matte finish.

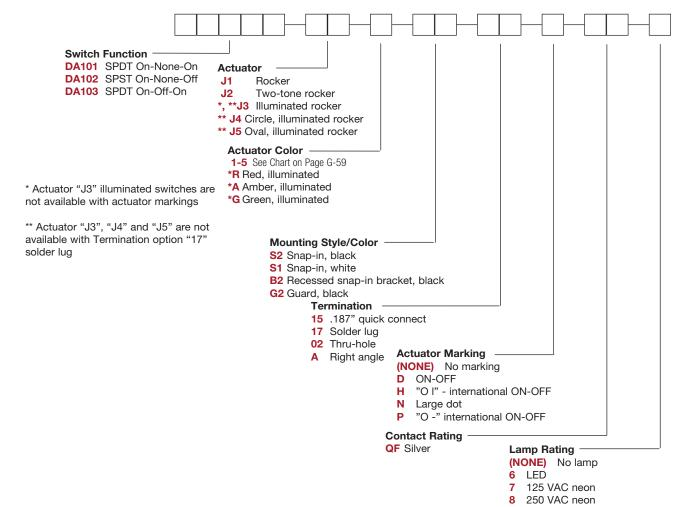
CENTER CONTACTS: Silver plated, copper alloy.

END CONTACTS: Silver plated. ALL TERMINALS: Silver plated, copper alloy.

NOTE: Specifications and materials listed above are for switches with standard options. For information on specific and custom switches, consult Customer Service Center.

Build-A-Switch

To order, simply select desired option from each category and place in the appropriate box. Available options are shown and described on pages G-57 through G-59. For additional options not shown in catalog, consult Customer Service Center.

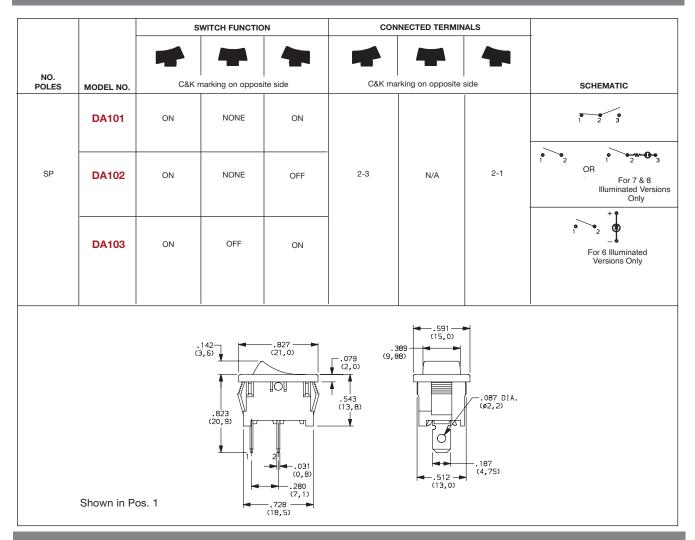


G-57



DA Series Miniature Single Pole Rocker Switches

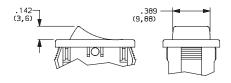
SWITCH FUNCTION -----



ACTUATOR -0-00-00-0-00-0

J1 ROCKER

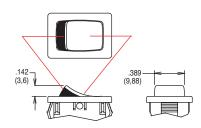
*J3 ILLUMINATED ROCKER



NOTE: J3 actuator available with DA102 switch functions, 7&8 lamp ratings and not available with O2 and A termination options.

* J3 actuator not available with markings or Termination option "17" solder lug





NOTE:

G-58

- 1. Available with DA102 switch function only.
- 2. Available with None or P actuator marking options only.



Dimensions are shown: Inches (mm) Specifications and dimensions subject to change



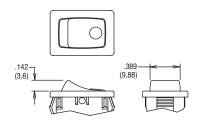
18 Mar 19

DA Series

Miniature Single Pole Rocker Switches

ACTUATOR -0-00-00-0-0

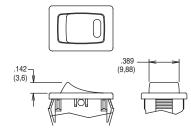
J4 CIRCLE, ILLUMINATED ROCKER



NOTE: Available with DA102 switch function and

- 7 & 8 lamp ratings combinations only. Not available with O2 and A termination options.
- * J4 actuator not available with Termination option "17" solder lug

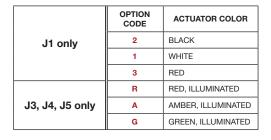
J5 OVAL, ILLUMINATED ROCKER



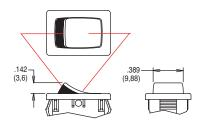
NOTE: Available with DA102 switch function and

- 6 lamp rating combinations only. Not available with O2 and A termination options. J5 actuator not available with Termination option "17" solder lug

ACTUATOR COLOR



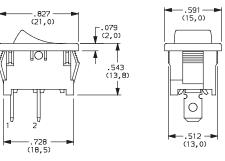
	OPTION CODE	ACTU	JATOR COLOR
		TOP	воттом
	1	WHITE	RED
J2	2	WHITE	BLACK
only	3	RED	WHITE
	4	BLACK	WHTE
	5	BLACK	RED



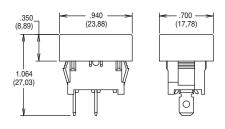
MOUNTING STYLE/COLOR

\$2 SNAP-IN, BLACK

\$1 SNAP-IN, WHITE



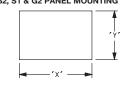




NOTE: Available with DA10X switch functions only.

G-59

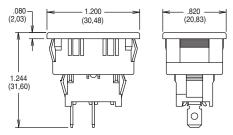
S2, S1 & G2 PANEL MOUNTING



PANEL THICKNESS	"X"	"Y"
0.030-0.049 (0,75-1,25)	0.756004 (19,2-0,1)	0.512+.004 (13,0+0,1)
0.049-0.079 (1,25-2,0)	0.764004 (19,4-0,1)	0.512+.004 (13,0+0,1)
0.079-0.118 (2,0-3,0)	0.779004 (19,8-0,1)	0.512+.004 (13,0+0,1)

Actuator shown in Pos. 1

B2 RECESSED SNAP-IN BRACKET, BLACK



NOTE: Available with DA10X switch functions only.

B2 PANEL MOUNTING



PANEL THICKNESS	"Y"
0.030-0.049 (0,75-0,25)	1.068 (27,13)
0.049-0.079 (1,25-2,0)	1.076 (27,33)
0.079-0.118 (2,0-3,0)	1.092 (27,74)



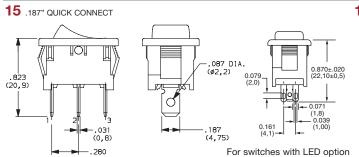
Dimensions are shown: Inches (mm) Specifications and dimensions subject to change

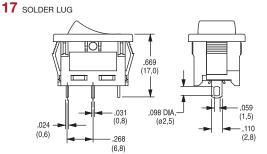


18 Mar 19

* NOTE -

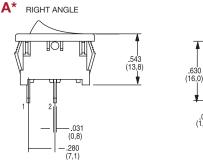
TERMINATION ----

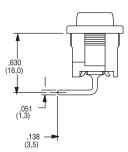




02* THRU-HOLE

1.075
(27,3)
(0,8)
(0,8)
(13,0)
(13,0)





* NOTE - O2 and A termination options not offered with J3, J4 or J5 actuator options.

ACTUATOR MARKING

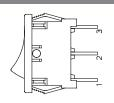
NONE NO MARKING D ON-OFF











All models shown in Pos. 1

Markings not available with J3 actuator

NOTE: Orientation of actuator marking and terminals.

CONTACT MATERIAL

OPTION CODE	CONTACT AND TERMINAL MATERIAL	RATINGS	
QF	SILVER	POWER	16 AMPS @ 125 VAC; 1/3 HP; 10 AMPS @ 250 VAC; 1/2 10 AMPS @ 125 VAC, 6 AMPS @ 250 VAC

G-60

(NONE) NO LAMP

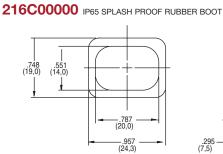
LAMP RATING

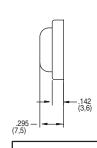
6 LED RATING @ 10 mA V_f=1.85V

7 125 VAC 33kΩ NEON

8 250 VAC 150kΩ NEON

ACCESSORIES







Dimensions are shown: Inches (mm) Specifications and dimensions subject to change

18 Mar 19

^{*} Note: See Technical Data section of this catalog for RoHS compliant and compatible definitions and specifications.

Mouser Electronics

Authorized Distributor

Click to View Pricing, Inventory, Delivery & Lifecycle Information:

C&K Switches:

DA101J12S217QF DA101J12S215QF DA101J11S115QF DA101J11S215QF DA102J12S217QF

DA102J12S215PQF DA102J5RS215QF6 DA102J12S215HQF DA102J3GS215QF8 DA102J3RS215QF7

DA102J3RS215QF8 DA102J11S215PQF DA102J3GS215QF7 DA102J11S215QF DA102J12S215DQF

DA102J3AS215QF7 DA102J21S215PQF DA102J12S215QF DA102J23S215PQF DA102J4RS215QF7

DA102J3AS215QF8 DA102J12B215QF DA102J22S215PQF DA101J11B215PQF DA101J11S117QF

DA102J11S115QF DA102J11S117PQF DA102J12G215DQF DA102J12S217PQF DA102J5GG215QF6

DA103J12S215HQF DA103J12S215QF DA103J12S217QF DA12J3GB215PQF7 DA12J3GS215HQF6

DA102J3RS215PQF6 DA102J12B215DQF DA101J12B215PQF DA102J12S217HQF DA102J5GS215QF6

DA102J13S215DQF