


Atmel CryptoAuthentication Development Kit

HARDWARE USER GUIDE



Atmel CryptoAuthentication AT88CK101 Daughterboard

Introduction

The Atmel[®] CryptoAuthentication™ AT88CK101 is a daughterboard that interfaces with a MCU board via a 10-pin header. The daughterboard has a single 8-pin SOIC socket which can support the Atmel ATSHA204A, ATAES132A, ATECC108A, and ATECC508A crypto element devices. The daughter board comes in two different variations with a socket that supports either an 8-lead SOIC or an 8-lead UDFN/XDFN. This kit uses a modular approach, enabling the daughterboard to connect directly to an STK series Atmel AVR[®] or Atmel ARM[®] development platform to easily add security to applications. An optional adapter kit is also available when the 10-pin header on the daughterboard is incompatible. The AT88CK101 provides a test point header for the I²C, SWI, and SPI signals. The AT88CK101 is sold with the Atmel AT88Microbase module to form the Atmel AT88CK101-XXX Starter Kit. The AT88Microbase AVR-based base board comes with a USB interface that lets designers learn and experiment on their PCs.

Contents

Atmel AT88CK101 Daughterboard

Features

- 8-lead SOIC and UDFN/XDFN Socket
- Supports the ATSHA204A, ATAES132A, ATECC108A, and ATECC508A Devices
- Supports Communication Protocols:
 - I²C
 - SWI (Single-Wire Interface)
 - SPI
- Power LED
- Test Points Header

Figure 1. AT88CK101 Daughterboard






Table of Contents

AT88CK101 Starter Kit			
Development Kit Configuration	5		
10-pin Interface Header	5		
6-pin Test Header			
Supports 8-lead SOIC and SPI Interfaces	5		
Configurations	6		
References and Further Information	7		
Revision History	8		




AT88CK101 Starter Kit

The AT88CK101 is sold with the Atmel AT88Microbase module to form the AT88CK101-XXX Starter Kit. For additional information on the AT88Microbase, refer to the Atmel AT88Microbase Hardware User Guide.

Figure 2. AT88CK101STK8 Starter Kit



Figure 3. AT88CK101 Daughterboard with AT88Microbase





Development Kit Configuration

10-pin Interface Header

Table 1-1. 10-pin Interface Header⁽¹⁾⁽²⁾

P10	P9	P8	P7	P6	P5	P4	P3	P2	P1
V _{CC}	GND	NC	NC	NC	NC	MISO	MOSI	SDA/SCLK	SCL/CS

Notes: 1. I²C Pins: SCL, SDA

2. SPI Pins: /CS, SCLK, MOSI, MISO

6-pin Test Header

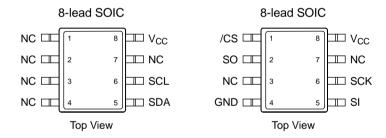
Table 1-2. 6-pin Test Header

/cs	SCL	SI/SDA	S0	V _{cc}	GND
SPI Chip Select	SPI-CLK	MOSI/SDA	MISO	V _{CC}	GND

Supports 8-lead SOIC and SPI Interfaces

The AT88CK101 supports 8-lead SOIC and SPI Interfaces with the following pinout configuration.

Figure 4. Pinout Configurations



Note: Drawings are not to scale.



Configurations

The below table describes the how to configure the AT88CK101 with respect to the AT88Microbase and the STK/EVK development platforms.

Table 1. AT88CK101STK8 Starter Kit Configuration Guide

AT88CK101STK8 Starter Kit Configuration Guide							
Communication Interface	AT88Microbase (K1 Switch)	AT88CK101 (K1 Switch)	AT88CK101 Jumper (H5)				
TWI	TWI	uBase	Open				
SPI	SPI	uBase	Mounted				
SWI (UART)	_	SPI	Mounted				
SWI (GPIO)	SPI	uBase	Open				
AT88CK101+ STK/EVK Platforms Configuration Guide							
TWI	_	TWI	Open				
SPI	_	SPI	Open				
SWI (UART)	_	SPI	Mounted				
SWI (GPIO)	_	TWI Signal on Px1 (X denotes the port)	Open				

Note: X = Don't Care

Figure 5. AT88CK101 Adapter Board Mounted to STK600



Figure 6. Atmel AT88CK301ADP Adapter Kit




Table 2. 10-pin Squid Cable

P10	P9	P8	P7	P6	P5	P4	P 3	P2	P1
Black	White	Gray	Purple	Blue	Green	Yellow	Orange	Red	Brown

References and Further Information

Schematics, Gerber files, Bill Of Materials (BOM), development and demonstration software is conveniently downloadable from the Atmel website at www.atmel.com/cryptokits.

ATMEL EVALUATION BOARD/KIT IMPORTANT NOTICE AND DISCLAIMER

This evaluation board/kit is intended for user's internal development and evaluation purposes only. It is not a finished product and may not comply with technical or legal requirements that are applicable to finished products, including, without limitation, directives or regulations relating to electromagnetic compatibility, recycling (WEEE), FCC, CE or UL. Atmel is providing this evaluation board/kit "AS IS" without any warranties or indemnities. The user assumes all responsibility and liability for handling and use of the evaluation board/kit including, without limitation, the responsibility to take any and all appropriate precautions with regard to electrostatic discharge and other technical issues. User indemnifies Atmel from any claim arising from user's handling or use of this evaluation board/kit. Except for the limited purpose of internal development and evaluation as specified above, no license, express or implied, by estoppel or otherwise, to any Atmel intellectual property right is granted hereunder. ATMEL SHALL NOT BE LIABLE FOR ANY INDIRECT, SPECIAL, INCIDENTAL, OR CONSEQUENTIAL DAMGES RELATING TO USE OF THIS EVALUATION BOARD/KIT.

ATMEL CORPORATION 1600 Technology Drive San Jose, CA 95110 USA



Revision History

Doc Rev.	Date	Comments
8726A	11/2015	Initial document release.















Atmel Corporation

1600 Technology Drive, San Jose, CA 95110 USA

T: (+1)(408) 441.0311

F: (+1)(408) 436.4200

www.atmel.com

© 2014 Atmel Corporation. / Rev.:Atmel-8726A-CryptoAuth-AT88CK101-Hardware-UserGuide_112015.

Atmel®, Atmel logo and combinations thereof, Enabling Unlimited Possibilities®, CryptoAuthentication™, AVR®, and others are registered trademarks or trademarks of Atmel Corporation in U.S. and other countries. ARM®, ARM Connected® logo, and others are the registered trademarks or trademarks of ARM Ltd. Other terms and product names may be trademarks of others.

DISCLAIMER: The information in this document is provided in connection with Atmel products. No license, express or implied, by estoppel or otherwise, to any intellectual property right is granted by this document or in connection with the sale of Atmel products. EXCEPT AS SET FORTH IN THE ATMEL TERMS AND CONDITIONS OF SALES LOCATED ON THE ATMEL Is granted by this document of in connection with the sale of atmel products. EXCEPT ASSET FOR FINITH IN THE ATMEL TERMS AND CONDITIONS OF SALES LOCATED ON THE ATMEL WEBSITE, ATMEL ASSUMES NO LIABILITY WHATSOEVER AND DISCLAIMS ANY EXPRESS, IMPLIED OR STATUTORY WARRANTY RELATING TO ITS PRODUCTS INCLUDING, BUT NOT LIMITED TO, THE IMPLIED WARRANTY OF MERCHANTABILITY, FITNESS FOR A PARTICULAR PURPOSE, OR NON-INFRINGEMENT. IN NO EVENT SHALL ATMEL BE LIABLE FOR ANY DIRECT, INDIRECT, CONSEQUENTIAL, PUNITIVE, SPECIAL OR INCIDENTAL DAMAGES (INCLUDING, WITHOUT LIMITATION, DAMAGES FOR LOSS AND PROFITS, BUSINESS INTERRUPTION, OR LOSS OF INFORMATION) ARISING OUT OF THE USE OR INABILITY TO USE THIS DOCUMENT, EVEN IF ATMEL HAS BEEN ADVISED OF THE POSSIBILITY OF SUCH DAMAGES. Atmel makes no representations or warranties with respect to the accuracy or completeness of the contents of this document and reserves the right to make changes to specifications and products descriptions at any time without notice. Atmel does not make any commitment to update the information contained herein. Unless specifically provided otherwise, Atmel products are not suitable for, and shall not be used in, automotive applications. Atmel products are not intended, authorized, or warranted for use as components in applications intended to support or sustain life.

SAFETY-CRITICAL, MILITARY, AND AUTOMOTIVE APPLICATIONS DISCLAIMER: Atmel products are not designed for and will not be used in connection with any applications where the failure of such products would reasonably be expected to result in significant personal injury or death ("Safety-Critical Applications") without an Atmel officer's specific written consent. Safety-Critical Applications include, without limitation, life support devices and systems, equipment or systems for the operation of nuclear facilities and weapons systems. Atmel products are not designed nor intended for use in military or aerospace applications or environments unless specifically designated by Atmel as military-grade. Atmel products are not designed nor intended for use in automotive applications unless specifically designated by Atmel as automotive-grade.

Mouser Electronics

Authorized Distributor

Click to View Pricing, Inventory, Delivery & Lifecycle Information:

Microchip:

AT88CK101SK-MAH-XPRO