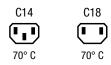
IEC Appliance Inlet C14 or C18, Screw-on Mounting, Rear Side, PCB terminals





Description

- Panel mount , Screw-on mounting from rear-side 1 Function :
- Appliance Inlet, Pin temperature 70 °C, protection class I or II
- V-Lock notch standard

- For PCB mounting

See below: Approvals and Compliances

Other versions on request

- Ground terminal with quick-connect terminal 6,3 x 0,8 mm - With solder terminals

Weblinks

pdf data sheet, html datasheet, General Product Information, Approvals, Distributor-Stock-Check, Accessories, Detailed request for product, Landing Page

Technical Data

lecilital Data			
Ratings IEC	10A / 250VAC; 50Hz	Appliance inlet/-outlet	C14 / C18 acc. to IEC 60320-1,
Ratings UL/CSA	15A / 250VAC; 60Hz		UL 60320-1, CSA C22.2 no. 60320-1
Dielectric Strength	> 3 kVAC between L-N		(for cold conditions) pin-temperature 70
	> 3 kVAC between L/N-PE		°C, 10A, Protection Class I or II
	(1 min/50 Hz)		
Allowable Operation Tempe-	-25 °C to 70 °C		
rature			
IP-Protection	from front side IP40 acc. to IEC 60529		
Protection against electric	Suitable for appliances with protection		
shock	class I or II acc. to IEC 61140		
Terminal	For PCB mounting : Ground terminal:		
	Quick connect terminals 4.8 x 0.8 mm		
	angled or straight		
	Solder terminal on request		
Panel Thickness S	Screw: max 3 mm		
	Mounting screw torque max 0.5 Nm		
Material: Housing	Thermoplastic, black, UL 94V-0		

Approvals and Compliances

Detailed information on product approvals, code requirements, usage instructions and detailed test conditions can be looked up in Details about Approvals

SCHURTER products are designed for use in industrial environments. They have approvals from independent testing bodies according to national and international standards. Products with specific characteristics and requirements such as required in the automotive sector according to IATF 16949, medical technology according to ISO 13485 or in the aerospace industry can be offered exclusively with customer-specific, individual agreements by SCHURTER.

Approvals

The approval mark is used by the testing authorities to certify compliance with the safety requirements placed on electronic products. Approval Reference Type: GSP1

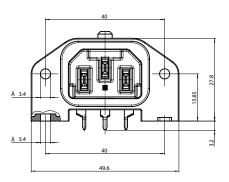
Approval Logo	Certificates	Certification Body	Description
10	VDE Approvals	VDE	Certificate Number: 40012767
c FL [®] us	UL Approvals	UL	UL File Number: E96454
	CCC Approvals	CCC	CCC Certificate Number: 2020180204014251, 2020180204014252

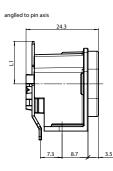
GSP1

Product standards	i		
Product standards that	at are referenced		
Organization	Design	Standard	Description
IEC	Designed according to	IEC 60320-1	Appliance couplers for household and similar general purposes
(UL)	Designed according to	UL 60320-1	Standard for Attachment Plugs and Receptacles
GE Group	Designed according to	CSA C22.2 no. 60320-1	General Use Receptacles, Attachment Plugs, and Similar Wiring Devices
Application standa			
Application standards	where the product can be used		
Organization	Design	Standard	Description
<u>IEC</u>	Designed for applications acc.	IEC/UL 62368-1	IEC 62368-1 includes the basic requirements for safety of audio, video, information technology and office equipment.
Compliances			
The product complies	with following Guide Lines		
Identification	Details	Initiator	Description
CE	CE declaration of conformity	SCHURTER AG	The CE marking declares that the product complies with the applicable requirements laid down in the harmonisation of Community legislation on its affixing in accordance with EU Regulation 765/2008.
COMPLIANT	RoHS	SCHURTER AG	Directive RoHS 2011/65/EU, Amendment (EU) 2015/863
(China RoHS	SCHURTER AG	The law SJ / T 11363-2006 (China RoHS) has been in force since 1 March 2007. It is similar to the EU directive RoHS.
REACH	REACH	SCHURTER AG	On 1 June 2007, Regulation (EC) No 1907/2006 on the Registration, Evaluation, Authorization and Restriction of Chemicals 1 (abbreviated as "REACH") entered into force.
√ -Lock	Landing Page V-Lock	SCHURTER AG	V-Lock system are based on a matching plug-dose combination. The connector is equipped with a notch intended for use with the latching cordset. The cord latching system prevents against accidental removal of the cordset.

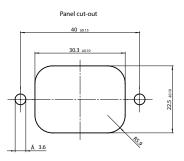
Dimensions [mm]

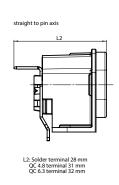
PIN: Spacing 7 / 7.3mm or 9.05 / 7.3mm

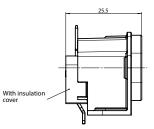




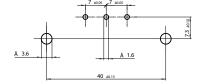
L1: Solder terminal 12.25 mm QC 4.8 terminal 14.25 mm QC 6.3 terminal 15.25 mm

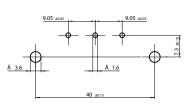




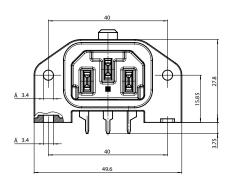


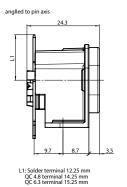
Drilling diagram for printed circuit board



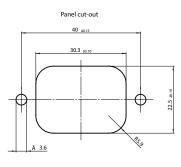


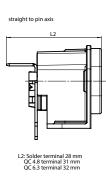
PIN: Spacing 7 / 9.7mm or 9.05 / 9.7mm

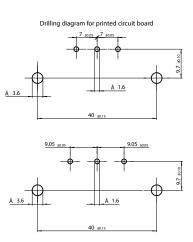




With insulation cover







All Variants

Protection Class	PCB terminal spacing	Mounting flange with	Ground terminal 4.8 x 0.8 mm	Cover	Order Number
I	7/7.3	PCB side through holes, panel side pre-inserted nuts	straight	•	GSP1.9413.1
I	7/7.3	holes for screws M3	angled to pin axis		GSP1.9101.1
I.	7/7.3	holes for screws M3	straight		GSP1.9103.1
I	7/7.3	holes for screws M3	straight	٠	GSP1.9113.1
I	7/7.3	holes for self-tapping screws 3mm, 4 screws enclosed	straight		GSP1.9503.1
I	7/7.3	pre-inserted nuts M3, 4 pcs.	straight		GSP1.9203.1
I	9.05/9.7	PCB side through holes, panel side pre-inserted nuts	angled to pin axis		GSP1.8401.1
I	9.05/9.7	holes for screws M3	angled to pin axis		GSP1.8101.1
I	9.05/9.7	holes for screws M3	angled to pin axis	•	GSP1.8111.1
I	9.05/9.7	holes for screws M3	straight		GSP1.8103.1
I	9.05/9.7	holes for self-tapping screws 3mm, 2 screws enclosed	holes for self-tapping screws 3mm, 2 screws enclosed angled to pin axis		GSP1.8601.1
I	9.05/9.7	holes for self-tapping screws 3mm, 2 screws enclosed straight •		•	GSP1.8613.1
I	9.05/9.7	holes for self-tapping screws 3mm, 4 screws enclosed angled to pin axis			GSP1.8501.1
I	9.05/9.7	holes for self-tapping screws 3mm, without screws angled to pin axis		GSP1.8701.1	
I	9.05/9.7	pre-inserted nuts M3, 4 pcs. angled to pin axis		GSP1.8201.1	
I	9.05/9.7	pre-inserted nuts M3, 4 pcs.	angled to pin axis	•	GSP1.8211.1
I	9.05/9.7	pre-inserted nuts M3, 4 pcs.	straight		GSP1.8203.1
Ш	7/7.3	holes for screws M3	-		GSP1.9100.1
Ш	7/7.3	holes for screws M3	-	•	GSP1.9110.1
Ш	7/7.3	holes for self-tapping screws 3mm, 4 screws enclosed	-		GSP1.9500.1
Ш	7/7.3	pre-inserted nuts M3, 4 pcs.	-		GSP1.9200.1
Ш	9.05/9.7	holes for screws M3	-		GSP1.8100.1
II	9.05/9.7	holes for screws M3	-	•	GSP1.8110.1
II	9.05/9.7	holes for self-tapping screws 3mm, 4 screws enclosed	-		GSP1.8500.1
П	9.05/9.7	pre-inserted nuts M3, 4 pcs.	-		GSP1.8200.1

Most Popular.

GSP1

Protection Class	PCB terminal spacing	Mounting flange with	Ground terminal 4.8 x 0.8 mm	Cover	Order Number
Availability for a	all products can be	e searched real-time:https://www.schurter.com/en/Stock-	-Check/Stock-Check-SCHURTER		

Packaging unit 50 Pcs

Mating Outlets/Connectors

Category / Description

Connector Overview complete



4782 Mounting: Power Cord, 3 x 1 mm ² / 3 x 18 AWG, Cable, Connector: IEC C13	4782
4785 Mounting: Power Cord, 3 x 1 mm ² / 3 x 18 AWG, Cable, Connector: IEC C13	4785
4012 Mounting: Power Supply Cord, 3 x 1 mm ² , Screw clamps, Connector: IEC C13	4012
4300-06 Mounting: Power Cord, 3 x 1 mm ² / 3 x 18 AWG, Cable, Connector: IEC C13	4300-06
4781 Mounting: Power Cord, 3 x 1 mm ² / 3 x 18 AWG, Cable, Connector: IEC C15	4781
Connector further types to GSP1	

Interconnection Cord Overview complete

Cord Sets 10 A, Interconnection, 2.0 m, IEC H05VV-F3G1.0, black	6007.0204
Cord Sets 10 A, Interconnection, 1.0 m, Connector IEC C13, H05VV-F3G1.0, black	6007.0212
Cord Sets 10 A, Interconnection, 2.0 m, Connector IEC C13, H05VV-F3G1.0, black	6007.0214
Interconnection Cord further types to GSP1	

Power Supply Cord Overview complete



Cord Sets 10 A, Europlug, 2.5 m, Connector IEC C13, H05VV-F3G1.0, black	6004.0215
Cord Sets 10 A, Europlug, 2.5 m, Connector IEC C13, H05VV-F3G1.0, black	6003.0215
Cord Sets 10 A, uninsulated wires, 2.0 m, Connector IEC C13, H05VV-F3G1.0, black	6000.0224
Cord Sets 10 A, uninsulated wires, 2.0 m, Connector IEC C13, H05VV-F3G1.0, black	6000.0214
Cord Sets 10 A, United Kingdom, 2.5 m, Connector IEC C13, H05VV-F3G1.0, black	6044.0215
Power Supply Cord further types to GSP1	



Power Supply or Interconnection Cord Overview complete

Cord Sets 10 A, United Kingdom, 2.0 m, Connector IEC H05W-F3G1.0, black	6044.0204
Power Supply or Interconnection Cord further types to GSP1	

Mating Outlets/Connectors shuttered



Connector Overview complete

4783 Mounting: Power Cord, 3 x 1 mm ² / 3 x 18 AWG, Cable, Connector: IEC C13	4783	
Connector further types to GSP1		
Power Cord Overview complete		



VAC13KS, Overview, V-Lock cord retaining, diverse Connector IEC C13, diverse, black	VAC13KS	
VAC17KS, V-Lock cord retaining, diverse m, Connector IEC C17, diverse, black / grey / white	VAC17KS	
Power Cord further types to GSP1		

04.06.2020

Mouser Electronics

Authorized Distributor

Click to View Pricing, Inventory, Delivery & Lifecycle Information:

Schurter:

GSP1.8103.1 GSP2	1.9113.1 GSP1.8101.1	GSP1.6101.1	GSP1.6201.1	GSP1.7101.1	GSP1.7500.1	GSP1.7501.1
GSP1.8100.1 GSP	1.8101.2 GSP1.8111.1	GSP1.8113.1	GSP1.8201.1	GSP1.8203.1	GSP1.8211.1	GSP1.8401.1
GSP1.8501.1 GSP	1.8601.1 GSP1.8613.1	GSP1.8701.1	GSP1.8703.1	GSP1.870C.1	GSP1.870E.1	GSP1.9100.1
GSP1.9101.1 GSP	1.9103.1 GSP1.9110.1	GSP1.9111.1	GSP1.911E.1	GSP1.9201.1	GSP1.9203.1	GSP1.9401.1
GSP1.9413.1 GSP	1.810C.1 GSP1.9203.1	21 GSP1.8201	.121 GSP1.81	01.121		