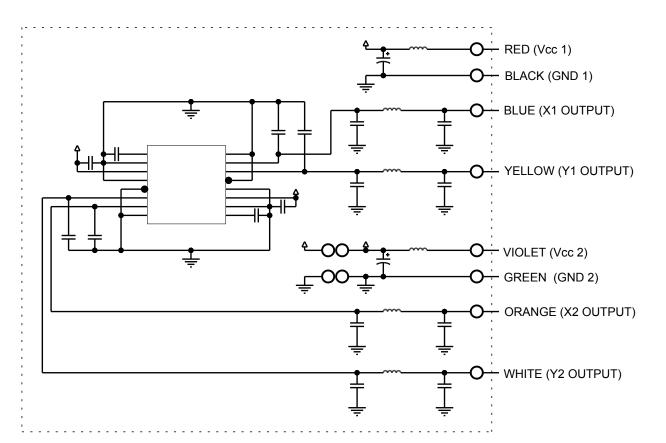


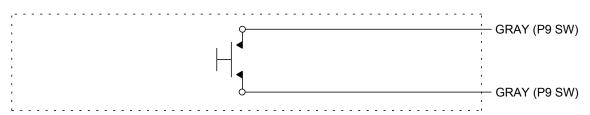
ELECTRICAL:				<u> </u>	
RATED AT		JOY	STICK		
RATED AT Vcc = 5V @ 20° C LOAD = 1ma (4.7ΚΩ)	UNITS	MIN	TYP	MAX	
SUPPLY VOLTAGE	VDC	4.50	5.00	5.50	
OUTPUT VOLTAGE TOLERANCE AT CENTER (SEE APPROPRIATE GRAPH FOR OUTPUT VOLTAGES)	VDC @5V Vcc	25	N/A	+.25	
OUTPUT VOLTAGE TOLERANCE FULL TRAVEL (SEE APPROPRIATE	VDC @5V Vcc	25	N/A	+.25	
GRAPH FOR OUTPUT VOLTAGES) SUPPLY CURRENT PER OUTPUT	mA	N/A	10	12	
B=0, Vcc=5V, 1o=0  OUTPUT IMPEDANCE	kΩ	N/A	1.0	N/A	
		F	<u> </u>		
CIRCUIT			-NO-DB		
RATED AT	JOYSTI	CK Z AXIS F	RETURN TO CE	ENTER	
$Vcc = 5V @ 20^{\circ} C$ $LOAD = 1ma (4.7K\Omega)$	UNITS	MIN	TYP	MAX	
SUPPLY VOLTAGE OUTPUT 1+2 VOLTAGE, +Z, -Z	VDC VDC @5V Vcc	4.50 2.25	5.00 2.50	5.50 2.75	
0° DEFLECTION OUTPUT 1+2 AT FULL TRAVEL	VDC @5V Vcc	4.25	4.50	4.55	$\dashv$
+Z DIRECTION OUTPUT 1+2 AT FULL TRAVEL	VDC @5V Vcc	0.45	0.50	0.75	
Z DIRECTION SUPPLY CURRENT (PER SENSOR)	mA	0.45 NA	NA	10	
B=0, Vcc=5V, 1o=0 OUTPUT					
SOURCE CURRENT LIMIT B=-X*, Vo=0	mA JC	-1.0 DYSTICK Z A	NA XIS FRICTION	1.0	$\perp$
RATED AT Vcc = 5V @ 20° C	UNITS	MIN	TYP	MAX	$\exists$
LOAD = $1 \text{ma} (4.7 \text{K}\Omega)$ SUPPLY VOLTAGE	VDC	4.50	5.00	5.50	
OUTPUT 1+2 AT FULL TRAVEL +Z DIRECTION	VDC @5V Vcc	4.25	4.50	4.55	
OUTPUT 1+2 AT FULL TRAVEL -Z DIRECTION	VDC @5V Vcc	0.45	0.50	0.75	
SUPPLY CURRENT (PER SENSOR) B=0, Vcc=5V, 10=0 OUTPUT	mA	NA	NA	10	]
SOURCE CURRENT LIMIT B=-X*, Vo=0	mA	-1.0	NA	1.0	
·	JC	YSTICK Z A	XIS 3 DETENT	-	
RATED AT $Vcc = 5V @ 20^{\circ}C$ $LOAD = 1ma (4.7K\Omega)$	UNITS	MIN	TYP	MAX	
SUPPLY VOLTAGE OUTPUT 1+2 VOLTAGE, +Z, -Z	VDC	4.50	5.00	5.50	
OUTPUT 1+2 VOLTAGE, +2, -2  OUTPUT 1+2 AT FULL TRAVEL	VDC @5V Vcc	2.25	2.50	2.75	
DUTPUT 1+2 AT FULL TRAVEL +Z DIRECTION OUTPUT 1+2 AT FULL TRAVEL	VDC @5V Vcc	4.25	4.50	4.55	
-Z DIRECTION SUPPLY CURRENT (PER SENSOR)	VDC @5V Vcc	0.45	0.50	0.75	
B=0, Vcc=5V, 1o=0 OUTPUT	mA	NA 1.0	NA NA	10	$\dashv$
SOURCE CURRENT LIMIT B=-X*, Vo=0 MECHANICAL:	mA	-1.0	NA	1.0	
		JOY	STICK		
MECHANICAL LIFE ALL DIRECTIONS	5,000,000 CYCLES				
TRAVEL ANGLE	DEGREES	18	20	22	_
OVER TRAVEL ANGLE  MAX ALLOWABLE RADIAL	DEGREES LBS	0.5 N/A	1.0 N/A	1.5 50	
FORCE (STYLES 11, 12, & 21) @ GRP MAX ALLOWABLE RADIAL	LBS	N/A	N/A	15	$\dashv$
FORCE (ALL OTHER STYLES) @ GRP			<u>  1971</u> 	<u> </u>	╡`
MECHANICAL LIFE		1,000,00	0 CYCLES		
OPERATING FORCE @ 20° C  MECHANICAL LIFE	OZ 8 12 16  KEYPAD				
	1,000,000 CYCLES				
OPERATIONAL FORCE	OZ	2	4	6	
MECHANICAL LIFE	Z AXIS				$\dashv$
ALL DIRECTIONS TRAVEL ANGLE (TOTAL)	DEGREES	1,000,00 56	0 CYCLES 60	64	-
OPERATIONAL TORQUE	IN-OZ	10	20	30	
WITH DETENT  OPERATIONAL TORQUE  WITH ERICTION HOLD	IN-OZ	1	4	7	
WITH FRICTION HOLD  OPERATIONAL TORQUE RETURN TO CENTER	IN-OZ	8	16	24	
RETURN TO CENTER MAXIMUM ALLOWABLE ROTATIONAL TOROLIE	IN-LBS	N/A	N/A	15	
ROTATIONAL TORQUE ENVIRONMENTAL:	<u> </u>		1	<u> </u>	
OPERATING TEMPERATURE	°C	-40	20	85	
ELECTRONICS SEAL INTEGRITY	WATERTIGHT T	O IP65	YPAD		
ELECTRONICS SEAL INTEGRITY	WATERTICHT		STICK TER		
EMI/RFI WITHSTAND	WATERTIGHT TO IP68S, 1 METER  PER SAE J1113  CONTACT FACTORY FOR DETAILS				$\dashv$
MATERIAL:	CONTACT FACTORY FOR DETAILS				
HOUSING	THERMOPLAST	IC, BLACK			
		CK			- 1



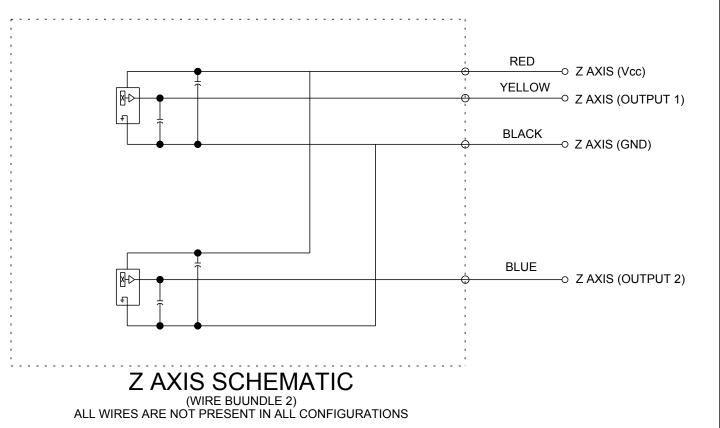
GENERAL SCHEMATIC

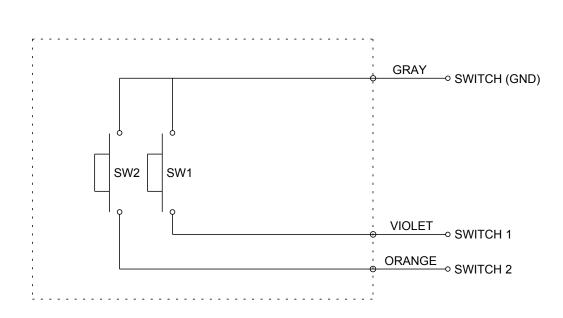
(WIRE BUNDLE 1)

ALL OUTPUTS ARE NOT PRESENT IN ALL CONFIGURATIONS



# PUSHBUTTON SCHEMATIC (WIRE BUNDLE 2) ALL WIRES ARE NOT PRESENT IN ALL CONFIGURATIONS

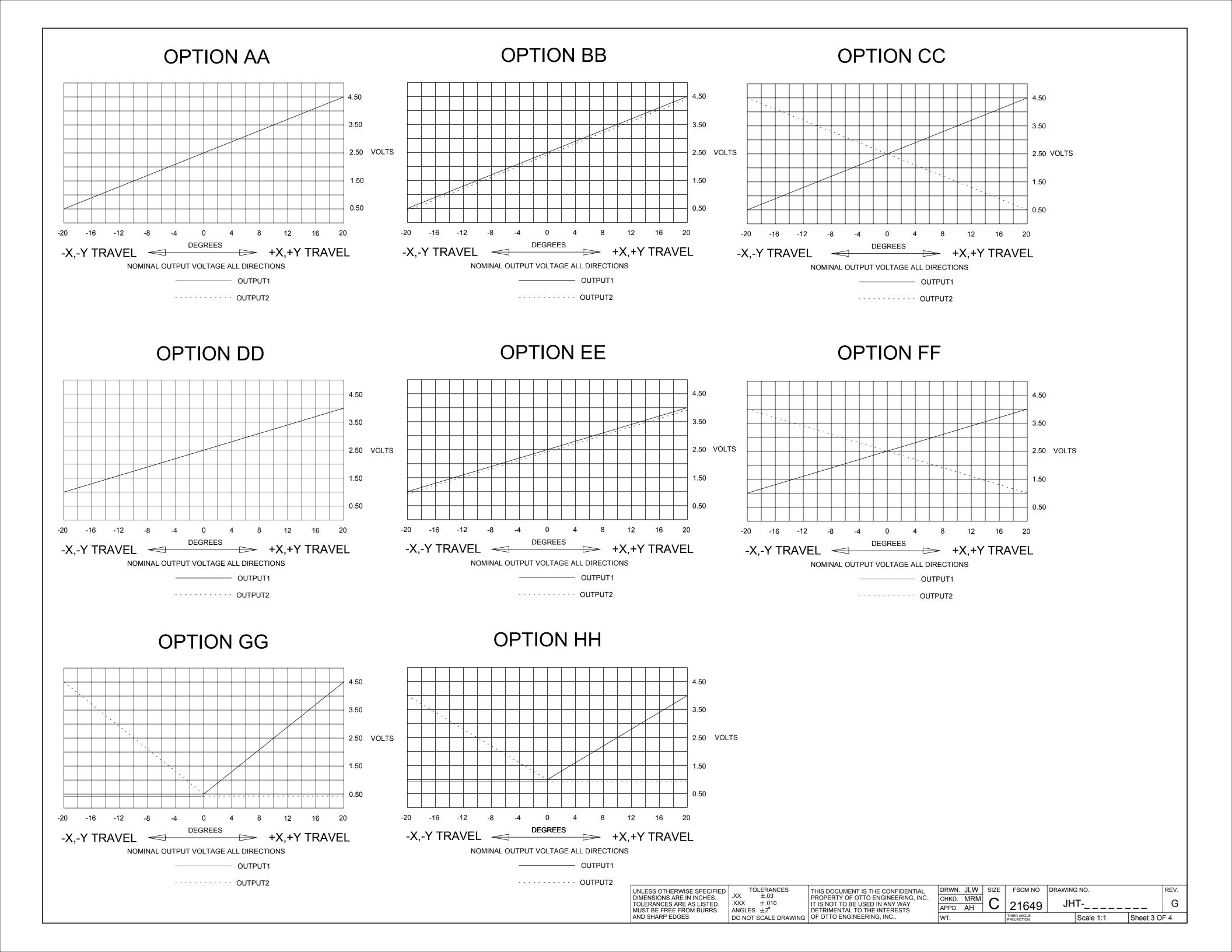


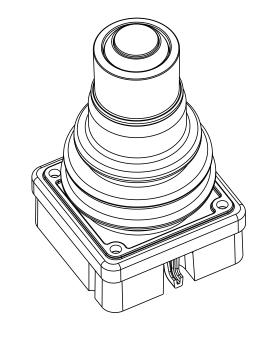


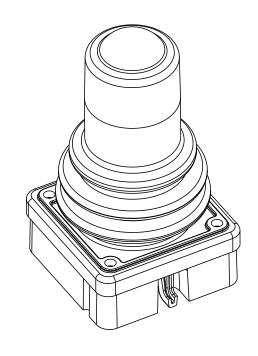
KEYPAD SCHEMATIC
(WIRE BUNDLE 2)
ALL WIRES ARE NOT PRESENT IN ALL CONFIGURATIONS

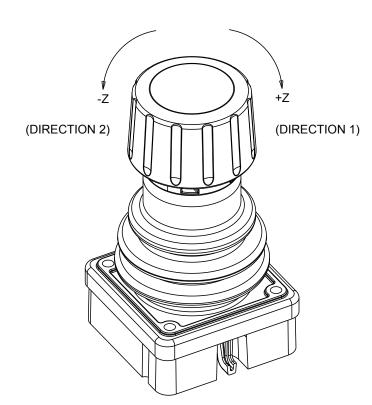
UNLESS OTHERWISE SPECIFIED DIMENSIONS ARE IN INCHES. TOLERANCES ARE AS LISTED. MUST BE FREE FROM BURRS AND SHARP EDGES

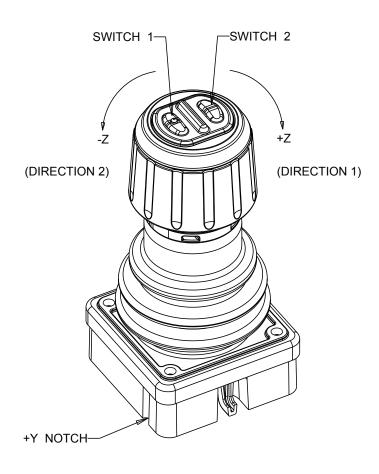
DRWN. JLW SIZE FSCM NO DRAWING NO. REV. CHKD. MRM CHKD. MRM APPD. AH C 21649 G Sheet 2 OF 4 Scale 1:1

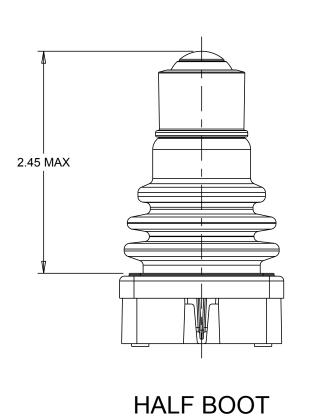


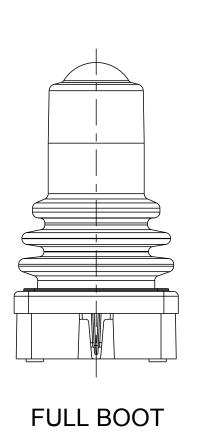


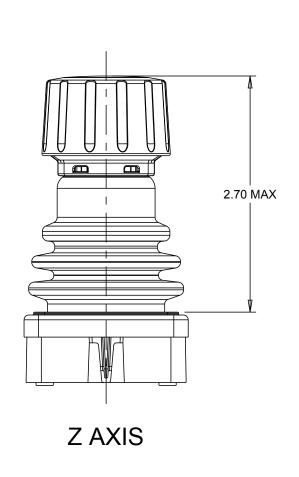


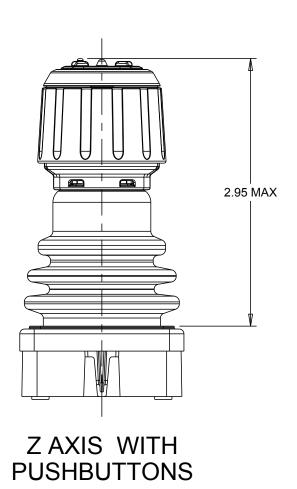












SWITCH / STYLE BOOT CONFIGURATION

## **Mouser Electronics**

**Authorized Distributor** 

Click to View Pricing, Inventory, Delivery & Lifecycle Information:

### OTTO:

<u>JHT-1131AA1N JHT-1131CC1N JHT-1231AA12 JHT-5241AA1N JHT-1241BB12 JHT-2111AA1N JHT-2131AA1N JHT-2111CC1N JHT-1131BB1N JHT-1141BB1N JHT-1231BB11 JHT-5231AA1N JHT-1231CC12 JHT-B241AA1N JHT-1141AA1N JHT-2141AA1N JHT-1241CC12</u>