

MDSR-7 12.7mm Sub-miniature Reed Switch





Description

The MDSR-7 Reed Switch is a sub-miniature, normally open switch with a 12.70mm long x 1.80mm diameter (0.500" x 0.071") glass envelope, capable of switching 200Vdc at 10W. It has high insulation resistance of 10^{12} ohms minimum and low contact resistance of less than 100 milli-ohms.

Features

- Sub-miniature normally open switch
- Capable of switching 200V or 0.5A at up to 10W
- Available sensitivity range 10-25 AT

Agency Approvals

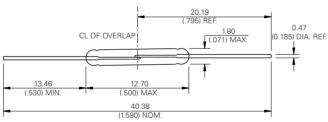
Agenc	у	Agency File Number	Ampere-Turns Range
c 91 0°1	JS	E47258 E471070	10-25 AT
⟨Ex⟩		DEMKO 14 ATEX 1393U	10-25 AT

Benefits

- Hermetically sealed switch contacts are not affected by and have no effect on their external environment
- Low, stable contact resistance
- Zero operating power required for contact
- Excellent for switching microcontroller logic level loads

Dimensions

Dimensions in mm (inch)



Applications

- Reed Relays (particularly suited to ATE type applications)
- Security Systems
- Limit Switching
- · Office Equipment

Switch Type

Contact Form	A (SPST-NO)	
Materials	Body: Glass Leads: Tin-plated Ni-Fe wire	

Note: SPST-NO = Single-pole, single-throw, normally open

Electrical Ratings

Contact Rating ¹		W/VA - max.	10
Voltage ³	Switching ² Breakdown ⁴	Vdc - max. Vac - max. Vdc - min.	200 140 250
Current ³	Switching ² Carry	Adc - max. Aac - max. Adc - max.	0.5 0.35 0.80
Resistance	Contact, Initial Insulation	Ω - max. Ω - min.	0.100 10 ¹²
Capacitance	Contact	pF - typ.	0.3
Temperature	Operating Storage ⁵	°C °C	-40 to +125 -65 to +125

Notes

- 1. Contact rating Product of the switching voltage and current should never exceed the wattage rating. Contact Littelfuse for additional load/life information.
- 2. When switching inductive and/or capacitive loads, the effects of transient voltages and/or currents should be considered. Refer to Application Notes AN108A and AN107 for details.
- 3. Electrical Load Life Expectancy Contact Littelfuse with voltage, current values along with type of load.
- 4. Breakdown Voltage per MIL-STD-202, Method 301.
- 5. Storage Temperature Long time exposure at elevated temperature may degrade solderability of the leads.

© 2015 Littelfuse Revised: 10/09/15 Specifications are subject to change without notice.



MDSR-7 12.7mm Sub-miniature Reed Switch

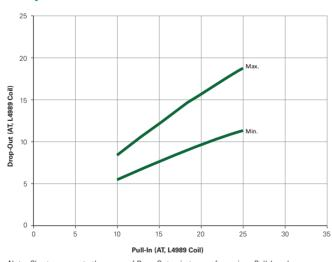
Product Characteristics

Operating Characteristics						
Operate Time ¹		0.6ms - max.				
Release Time ¹		0.2ms - max.				
Shock ²	11ms 1/2 sine wave	100G - max.				
Vibration ²	50-2000 Hertz	30G - max.				
Resonant Frequency		5.5kHz - typ.				
Magnetic Characteristics						
Pull-In Range ³	Ampere Turns	10-25				
Rating Sensitivity ⁴	Ampere Turns	20				
Test Coil		L4989				

Notes

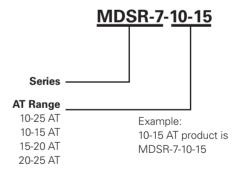
- 1. Operate (including bounce)/Release Time per EIA/NARM RS-421-A, diode suppressed coil (Coil II).
- 2. Shock and Vibration per EIA/NARM RS-421-A and MIL-STD-202.
- 3. Pull-In Range Contact Littelfuse for narrower AT ranges available.
- 4. Rating Sensitivity The value at which contact ratings and operating characteristics are determined. Derating may be required below this value.
- 5. Custom modifications of forming and/or cutting of reed switches are available. Please contact Littelfuse.

Drop-Out vs. Pull-In Chart



Note: Chart represents the range of Drop-Out, \min to \max for a given Pull-In value.

Part Numbering System



Note: These AT values are the before-modification values of the bare reed switch.

Packaging

Packaging Option	Packaging Specification	Quantity	Quantity & Packaging Code	Taping Width
Bulk	Bulk	1000	N/A	N/A

Mouser Electronics

Authorized Distributor

Click to View Pricing, Inventory, Delivery & Lifecycle Information:

Littelfuse:

MDSR-7 10-25 MDSR-7 15-25 MDSR-7 15-20 MDSR-7 10-15 MDSR-7 10-20 MDSR-7 20-25 MDSR-7-10-25 MDSR-7-10-20 MDSR-7-15-20 MDSR-7-10-15 MDSR-7-15-25 MDSR-7-25-30 MDSR-7-8-10