

Type 17P Series

Key Features

- Polymer thick film element
- Switch versions available
- Dual gang version available
- **■** High reliability
- Small versatile size
- All plastic body
- Plastic spindle
- **■** Flame retardant

Applications

- Audio
- Industrial controls
- **■** Lighting
- Appliances



Specify the type 17P for applications where high insulation resistance and voltage proof are key requirements. The materials used in the all plastic body and spindle construction are UL approved making it a suitable component for domestic appliances and control systems where safety is of prime importance. This popular low cost potentiometer is suitable for industrial and professional applications. A range of approved switches can be added to the rear of the potentiometer, to produce rotary or push-push action mains switches.

Characteristics - Electrical

Resistance Value: 1, 2,2 and 4,7	in each decade	
., === a		
Resistance Tolerance: ± 20% (10% b	± 20% (10% by selection)	
Rated Dissipation at 20°C: 0.25W (linear)	0.25W (linear), 0.125W (non linear)	
Limiting Element Voltage: 350V DC or A	350V DC or AC (rms)	
Electrical Rotation: 267° without s	267° without switch, 232° with switch	
Terminal Resistance: 5Ω, maximum	5Ω, maximum	
Noise (ENR): 2% maximum (non linear)	2% maximum (linear), 3% maximum (non linear)	
Insulation Resistance: 4GΩ, minimum	n	
Voltage Proof: 1kV AC peak	1kV AC peak	

Characteristics - Environmental

Limits of Resistance Change:	15% (after 1000hrs. endurance)	
Temperature Characteristics of Resistance:	5% (20°C to 70°C)	
Bump Severity:	390m/s², 4000 bumps	
Vibration Severity:	10 - 500Hz, 0.75 mm or 98M/s ²	
Climatic Category:	25/70/04	
Mechanical Endurance:	20000 operations (minimum)	

Characteristics - Mechanical

Operating Torque:	15mNm maximum
Mechanical Rotation:	300° nominal
End Stop Torque:	350mNm maximum

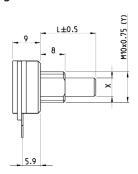
Characteristics - Switch

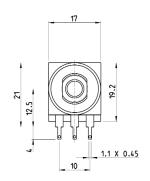
	B & D	A & E	Р
Switch Type:	1A	4A	10A
Current/Voltage Rating:	1.0A - 24V DC	10A - 12V DC	10A - 250V AC
	0.3A - 250V AC	4A - 250V AC	
On/Off Torque:	40mNm maximum	40mNm maximum	Life - 25,000 cycles minimum
Initial Contact Resistance:	20mΩ	20mΩ	Proof Voltage - 3kV minimum
Contact Gap:	3mm	3mm	



Type 17P Series

Dimensions Single Potentiometer



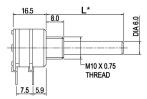


PCB Layout

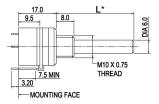
Bush Mounting Panel Cutout



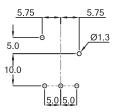
Dual Potentiometer



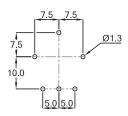
Single Switched Potentiometer



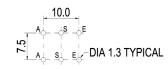
Rotary Switch PCB Layout



Push-Push Switch PCB Layout

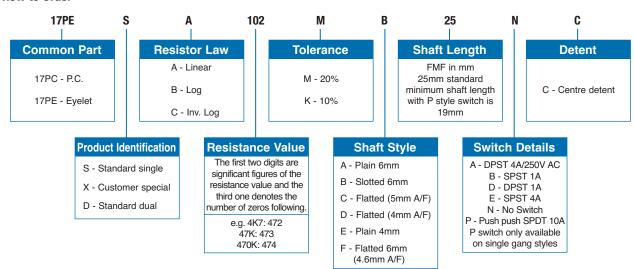


Dual Potentiometer PCB Layout



L* - Standard shaft length 35mm All dimensions given from component side

How to Order



TE Connectivity, TE connectivity (logo) and TE (logo) are trademarks.

Other logos, product and Company names mentioned herein may be trademarks of their respective owners.

Mouser Electronics

Authorized Distributor

Click to View Pricing, Inventory, Delivery & Lifecycle Information:

TE Connectivity: