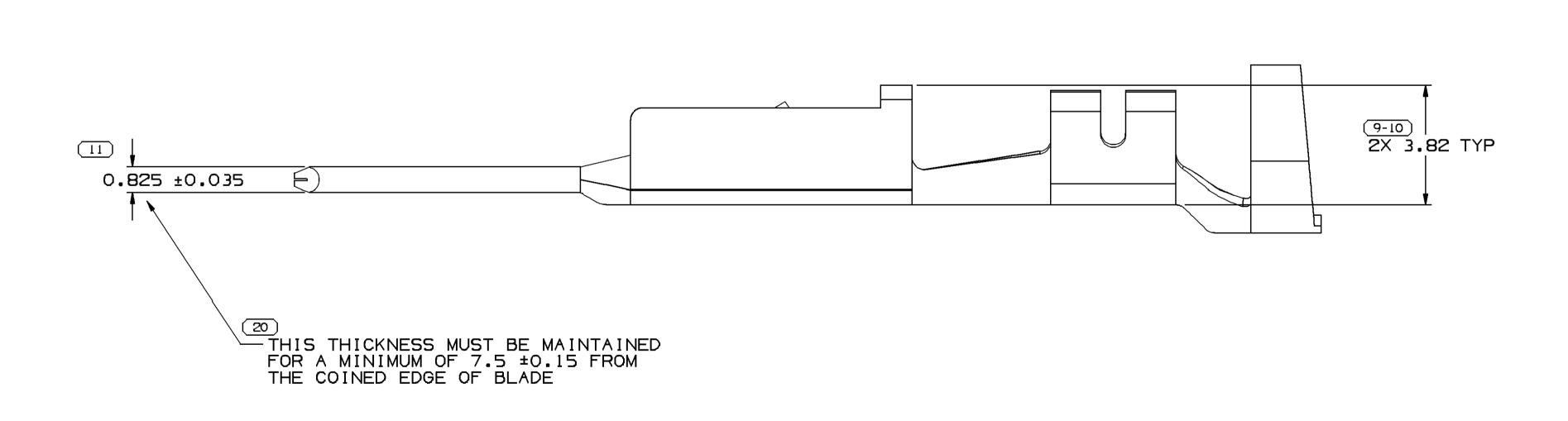


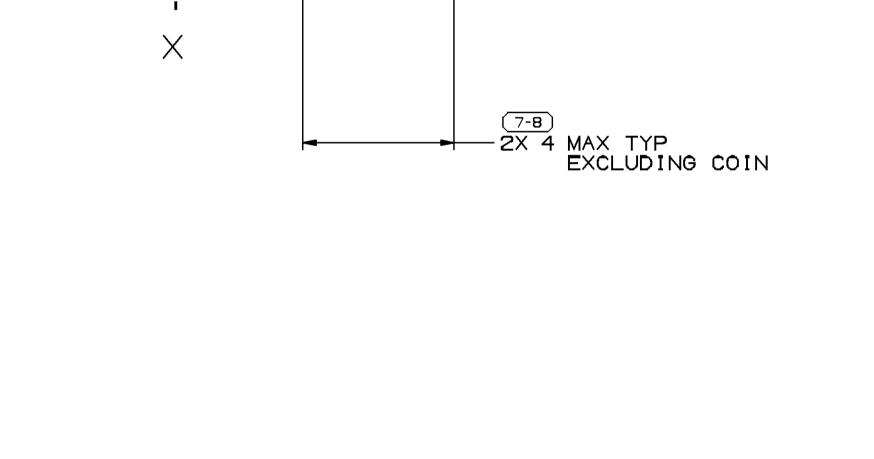
VIEW TO  $\times$  –  $\times$ 

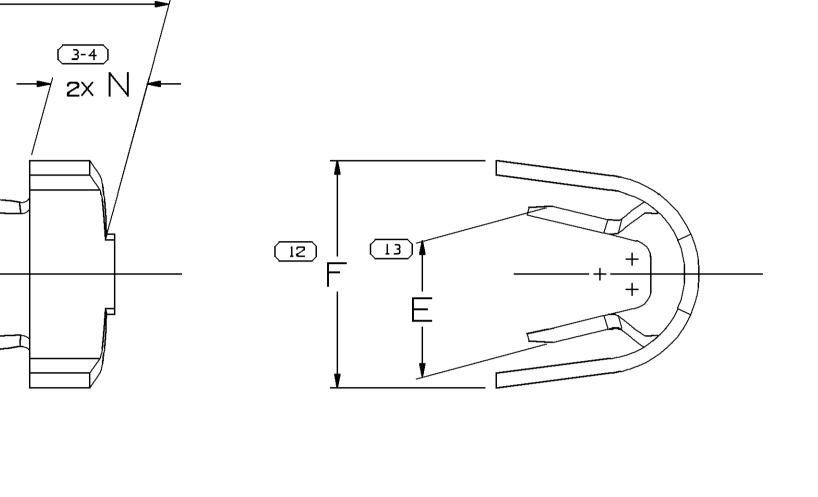
type 101

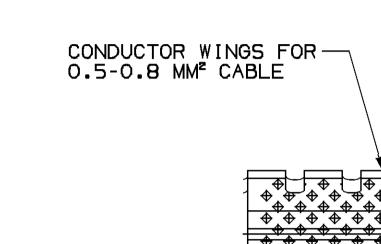
2



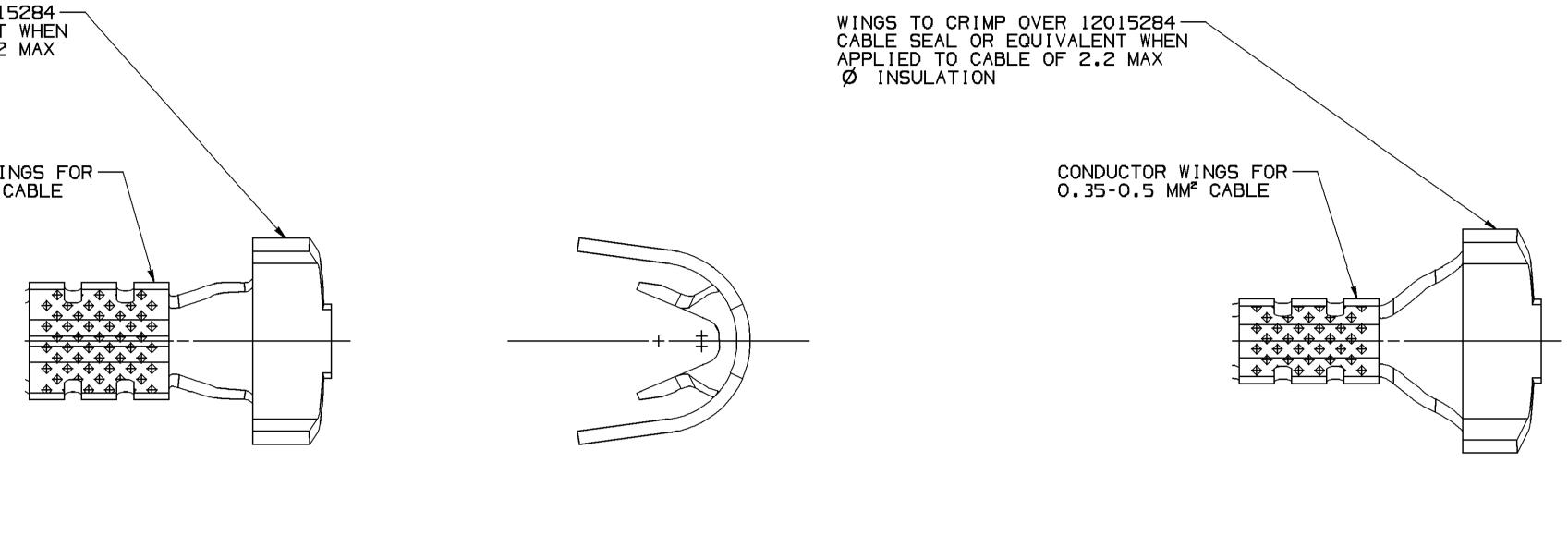
				$\bigcirc$	$\bigcirc$			
			12129497 AT	TIN PLATED COPPER ALLOY	0.381 X 42.04	2-3	13 2.45-3	
			12124977 A7 - 12048254 D1 - 12048159 B13 -	TIN PLATED COPPER ALLOY TIN PLATED COPPER ALLOY TIN PLATED COPPER ALLOY	0.381 X 42.04 0.381 X 42.04 0.381 X 42.04	0.35-0.5 3 0.5-0.8	$ \begin{array}{c ccccccccccccccccccccccccccccccccccc$	65 101
SIZE   SCALE   FRAME NO SHEET NO STG REV N/P			12040559 E - PART NO REV N/P	COPPER ALLOY SPEC	0.381 X 42.47 SIZE	1-2 SIZE MM <sup>2</sup>	15 3.13-3. ID Ø	
SIZE     SCALE     FRAME NO     SHEET NO     STG     REV     N/P       A1×3     10:1     2 OF 2     1 OF 1     R     05     -       18     17	16	15	14	MATERIAL 13 12	11	CABL 10	E	9





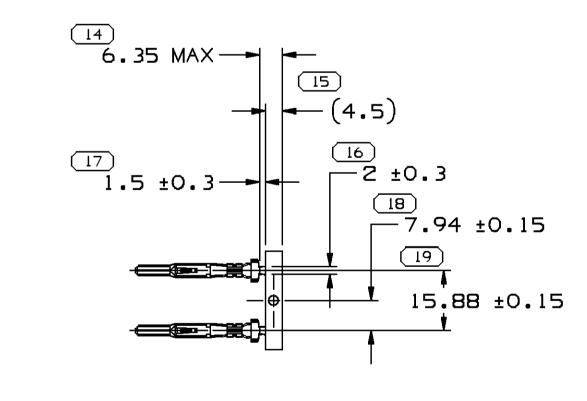


WINGS TO CRIMP OVER 12015284 CABLE SEAL OR EQUIVALENT WHEN APPLIED TO CABLE OF 3.12 MAX Ø INSULATION

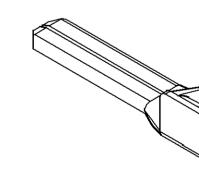


TYPE 102 SAME AS TYPE 101 EXCEPT AS SHOWN

TYPE 103 SAME AS TYPE 101 EXCEPT AS SHOWN



CARRIER STRIP VIEW SCALE 1:1



NOTES

1. UNLESS OTHERWISE SPECIFIED AND/OR INDICATED: DIMENSIONS ARE TO FACE OF VIEW SHOWN AND AUTOMATICALLY ROUNDED BY COMPUTER FOR INSPECTION. (SEE MATH MODEL FOR PRECISE DIMENSIONS.) FOR ALL OTHER DIMENSIONS NOT SHOWN BUT REQUIRED FOR TOOL BUILD, SEE MATH MODEL FOR PRECISE TOOL PATH DATA.

2. MATING TERMINAL 12077411, 12015054 OR EQUIVALENT.

VIEW SCA

	0.381 X 42.04	2-3	13	2.45-3.8	101	<u>I</u>	4 6.4	1 2
_OY	0.381 X 42.04	0.35-0.5	21	1.3-2.2	103	ΙI	2.4±0.2 6 . 4	<del>1</del> 2
_OY	0.381 X 42.04	3	12	3.49-3.65	101	<u>I</u>	4.6 6	2
	0.381 X 42.04	0.5-0.8	19	2.03-3.12	102	<u>I</u>	3.25.9	7 2
	0.381 X 42.47	1-2	15	3.13-3.97	101	Ι	3.6 6	2
	SIZE	SIZE MM <sup>2</sup>	ID	Ø	TYPE	WING CONST	IEIF	TN
ERIAL		CABLE					±0.4 ±0.4 ±0.32TBT ±0.32TI	я ±0.1
	11	10		C			Q	

			DWG STATUS	3		2			
SYMBOL DEFINITION ENSION WITHOUT TOTAL NO. SPECTION REPORT OF SYMBOLS	MISSING NU	DATE 18JN99	STG REV N/ R 01 -	· -		REVISION HISTORY 2124977 - WAS SEPARATE D		<u>2</u> G	
RE INSPECTION. DRAWING Y BE CONTROLLED INDIVIDUAL LAST NO.	20	04FE03		· -	UPDATED PDM		234537 KPG RVP R 236503 KGP KGP R 238820 BRB BRB R	c	
NENT DRAWING. USED					12129497,12	124977,12048254 & 120481 'L CALLOUT AND MAT'L SIZ	59 - 419203 KYT JVM MA	- 1	
								L	
								H	
								к	
								J	
								H	
								Н	
3 101 IOWN									
								H	
								G	
									*
								F	
								H	
								E	
								D	
								H	
	$\square$								
Laft	$\mathcal{A}$							c	
					RT NUMBER NOT AVAILABLE		L/ELECTRONIC ARCHITECTURE		
EW SCALE DOES NOT REFLEC ACTUAL PART SIZE	т		ELPHI SALES TO	ASSURE AVA		COPYRIGHT 1999 DELPHI CORPO ALL RIGHT REVIS THIS DRAWING IS THE PROPEF THE REPRODUCTION. DIST OF THIS DOCUMENT OR IT AS WELL AS COMMUNICATION	RATION AND/OR ITS AFFILIATES. TS RESERVED. ED 2012 RTY OF DELPHI CORPORATION. RIBUTION AND UTILIZATION 'S RELATED CAD MATH DATA, I OF ANY CONTENT TO OTHERS, DRIZATION IS PROHIBITED.	H	
		STYLE VOLUME (CM				DR	DATE		
			UNLESS OTH		SPECIFIED	APVD1 A. ARZATE APVD2 A. UGALDE G APVD3 R. KEARNS APVD4	18JN99 30JN99 13JAB9		
		THIS DOCL AS AMENDE TOLERANCI AND RELAT MMCI DOES	UNENT IS IN ACCO D BY THE GN GLO ING ADDENDUM ED DATUMS APPLY S NOT APPLY WHEI ISHED BY ADJENT	DRDANCE WI DBAL DIMEN 1997. ALL Y RFS. RU N RELATION	SPECIFIED TH ASME Y14.5N-1994 ISIONING AND GEOMETRIC TOLERANCES LE 41 (PERFECT FORM AT ISHIP BETWEEN FEATURES LOCATION TOLERANCES. GAGED SEPARATELY,	APVD5 SUBSTANCES OF C CONTENT PER MATERIAL	CONCERN AND RECYCLED DELPHI 10949001		├
	5 PROCESS SENSITIVE	DIMENSION REFERENCE	ISIONS ARE IN M	UTS NAY BE ERENCE . IILL IMETERS	GAGED SEPARATELY,	DRAWING NAME			
	ОМ О О	CHART D THIF	ND ANGLE	DO NO SCALE	u Q		280 SEALED TANG		
T	O   12   ´ ERANCE UNLESS OTHER₩ISE S	SPECIFIED		USE MA DATA		SIZE SCALE FRAME A1×3 10:1 1 OF Z			
<b>_</b>		<b>I</b>							1

## **Mouser Electronics**

Authorized Distributor

Click to View Pricing, Inventory, Delivery & Lifecycle Information:

Aptiv:

<u>12048159-L</u> <u>12048254-L</u> <u>12124977-L</u> <u>12129497-L</u>