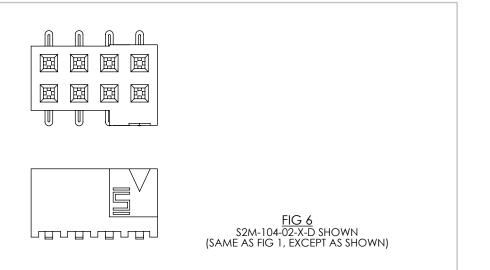
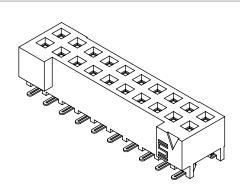
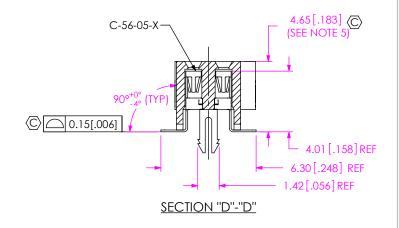


FIG 2 \$2M-110-02-X-D-LC SHOWN (SAME AS FIG 1, EXCEPT AS SHOWN)







F:\DWG\MISC\MKTG\S2M-1XX-XX-D-XX-XX-MKT.SLDDRW

PROPRIETARY NOTE

THIS DOCUMENT CONTAINS CONFIDENTIAL AND PROPRIETARY PROPRIATION AND LLO SEGIO, MANUFACTURING, REPRODUCTION, USE, PATENT RIGHTS AND SALES RIGHTS ARE DAPRESSLY RESERVED BY SAMEC, INC. THIS DOCUMENT SHALL NOT BE EDCLOSED, IN WHOLE OR PART, TO ANY UNAUTHORIZED PERSON OR ENTITY NOR PROJECT IN ANY MANNER WITHOUT THE EXPRESS WATER CONFIDENCE OF SAMEC, INC.

DO NOT SCALE DRAWING

SHEET SCALE: 4:1



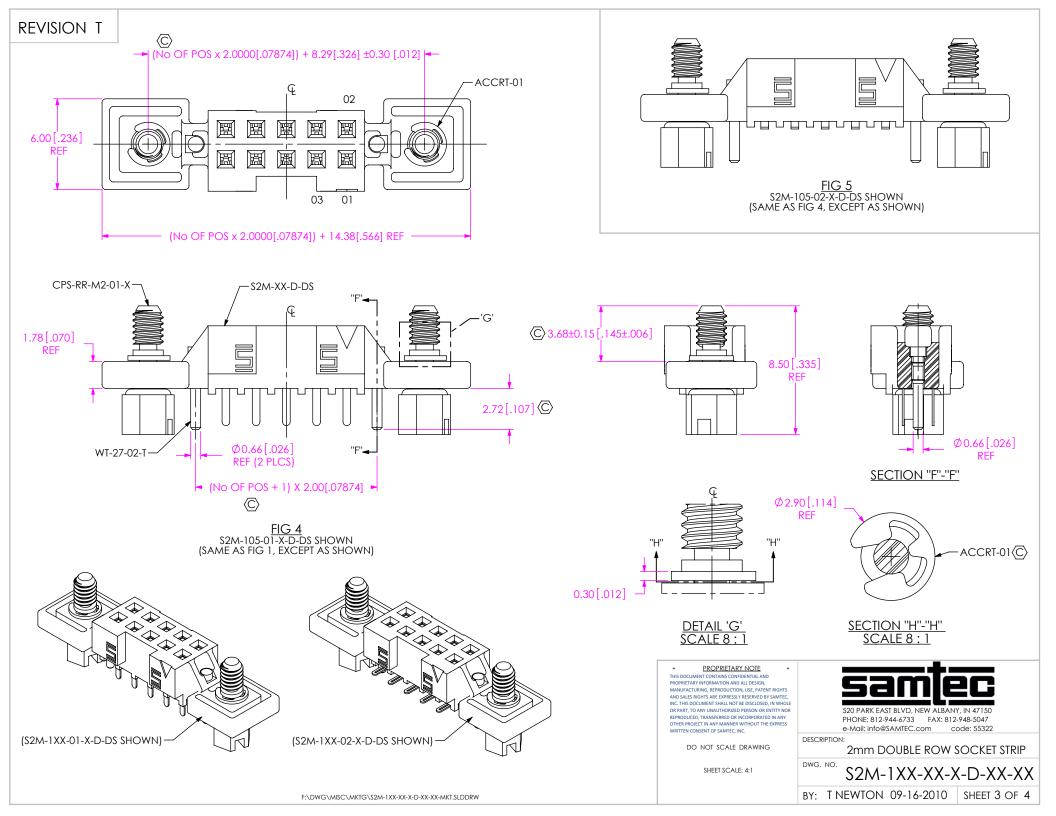
520 PARK EAST BLVD, NEW ALBANY, IN 47150 PHONE: 812-944-6733 FAX: 812-948-5047 e-Mail: info@SAMTEC.com code: 55322

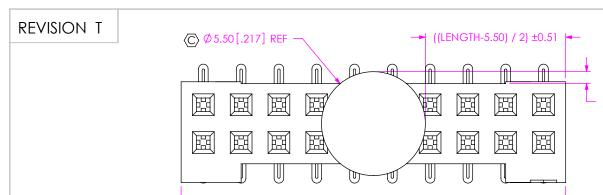
DESCRIPTION:

2mm DOUBLE ROW SOCKET STRIP

DWG. NO. S2M-1XX-XX-X-D-XX-XX

BY: T NEWTON 09-16-2010 SHEET 2 OF 4





0.62±0.51 [.025±0.020]

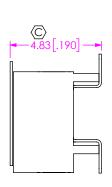
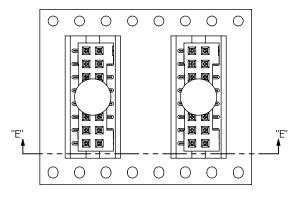
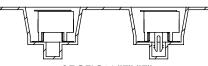


FIG 3 S2M-110-02-X-D-K SHOWN (SAME AS FIG 2, EXCEPT AS SHOWN)

(No OF POS x 2.0000[.07874]) + 0.35[.014]



USER DIRECTION OF UN-REELING POCKET NOT DETAILED




SECTION "E"-"E" SCALE 1.75 : 1

TAPE & REEL VIEW

$\frac{\text{PACKAGING VIEW}}{\text{(\#1 PIN OPPOSITE THE DIRECTION ARROW ON THE TUBE)}}$







TUBE TABLE		
LEAD STYLE	TUBE	PLUG
-01	PT-1-24-04-36	TP-09
-02	PT-1-24-11-63	TP-24
-XX-DS	PT-1-24-03-09	TP-03

F:\DWG\MISC\MKTG\S2M-1XX-XX-D-XX-XX-MKT.SLDDRW

PROPRIETARY NOTE

THIS DOCUMENT CONTAINS CONFIDENTIAL AND PROPRIETARY INFORMATION AND ALL DESIGN, MANUFACTURING, REPRODUCTION, USE, PATENT RIGHTS AND SALES RIGHTS ARE EXPRESSLY RESERVED BY SAMIFES, NOT. THIS DOCUMENT SHALL NOT BE DISCLOSED, IN WHOLE OR PART, TO ANY UNAUTHORIZED PRISON OR ENTITY NOR REPRODUCED, TRANSFERRED OR INCORPORATED IN ANY OTHER PROJECT IN ANY MANINER WITHOUT THE EXPRESS WRITTEN CONSENT OF SAMIFE.

DO NOT SCALE DRAWING

SHEET SCALE: 4:1



520 PARK EAST BLVD, NEW ALBANY, IN 47150 PHONE: 812-944-6733 FAX: 812-948-5047 e-Mail: info@SAMTEC.com code: 55322

DESCRIPTION:

2mm DOUBLE ROW SOCKET STRIP

PT-1-24-03-09

DWG. NO.

S2M-1XX-XX-X-D-XX-XX

BY: T NEWTON 09-16-2010 SHEET 4 OF 4