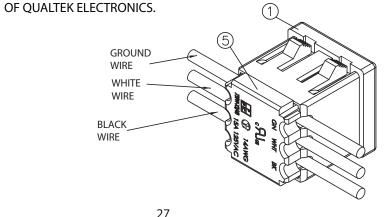
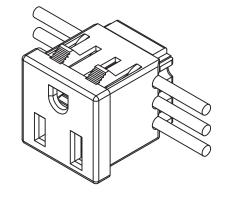
THESE DRAWINGS ARE THE PROPERTY OF QUALTEK **ELECTRONICS AND NOT TO BE REPRODUCED FOR** OR COMMUNICATED TO A THIRD PARTY WITHOUT THE EXPRESS WRITTEN PERMISSION OF AN OFFICER

REVISION							
REV.	DESCRIPTION	DATE	APPROVED				
В	Updated Panel Cutout	11-09-11	LY				
C	C Changed Depth of Receptacle		LY				
D	Added CSA Approval and Added Notch Near Snap-in Tabs	08-07-15	LY				

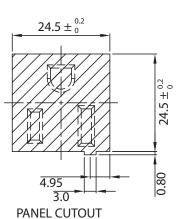


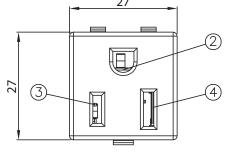


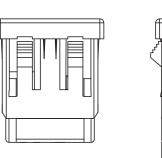
24

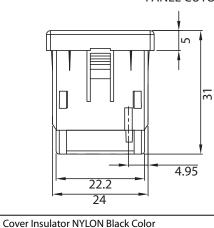
250-500

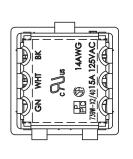
1.20











CONTROLLED

Contact PIN Brass Strip t=0.7mm Ni-Plated Contact PIN Brass Strip t=0.7mm

Contact PIN Brass Strip t=0.7mm Body Insulator NYLON Black Color

Dim range	Tolerance +/-	Qualtek Electronics Corp. PPC DIVISION			
(mm)	(mm)	Part Number: 7	'39W-X2/40	RoHS Compliant	
0-1	0.30	Description: AC RECEPTACLE			
1-6	0.35				
6-18	0.40		LINUT	DEV D	
18-50	0.50	UNIT: mm		REV. D	
50-120	0.70	Drawn / Date	Checked / Date	Approved / Date	
120-250	0.90	R.Nuti 10-02-07		JJH / 10-02-07	
250-500	1.20	10-02-07	10 02-07	3311/ 10 02 0/	

NOTES:

USE 14AWG SOLID COPPER WIRE ONLY RATING: 15A 125V AC APPROVALS: UL,cUL, CSA PANEL THICKNESS: 0.8~1.8mm

RoHS COMPLIANT

Mouser Electronics

Authorized Distributor

Click to View Pricing, Inventory, Delivery & Lifecycle Information:

Qualtek: 739W-X2/40