

## Hall Effect Current Sensors S23P\*\*\*D15M1 Series



### Features:

- · Closed Loop type
- Current or voltage output
- Conversion ratio K<sub>N</sub> = 1:1000
- · Printed circuit board mounting
- Integrated primary
- Insulated plastic case according to UL94V0
- UL Recognition

### Advantages:

- Excellent accuracy and linearity
- Low temperature drift
- · Wide frequency bandwidth
- No insertion loss
- High Immunity to external interferences
- Optimised response time
- Current overload capability

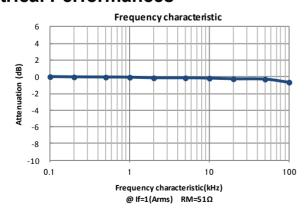
## **Specifications**

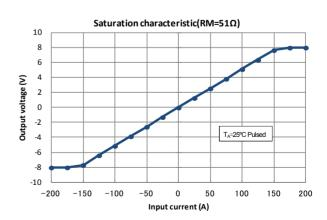
 $T_A$ =25°C,  $V_{CC}$ =±15V

Parameters	Symbol	S23P50/100D15M1	
Primary nominal current	I <sub>f</sub>	50A	100A
Maximum current <sup>1</sup> (at 85°C)	I <sub>fmax</sub>	± 226A (at R <sub>M</sub> ≤7.5Ω)	
Measuring resistance (If = ±A <sub>DC</sub> at 85°C)	R <sub>M</sub>	20Ω~145Ω (at $V_{CC}$ = ±12V) 48Ω~205Ω (at $V_{CC}$ = ±15V)	$20\Omega$ ~57Ω (at V <sub>CC</sub> = ±12V) $48\Omega$ ~85Ω (at V <sub>CC</sub> = ±15V)
Conversion Ratio	K <sub>N</sub>	1 : 1000	1 : 1000
Rated output current	lo	50mA	100mA
Output current accuracy <sup>2</sup> (at I <sub>f</sub> )	Х	I <sub>o</sub> ±0.25%	
Offset current <sup>3</sup> (at If=0A)	l <sub>Of</sub>	≤ ±0.30mA	
Output linearity <sup>2</sup> (0A~If)	٤	≤ ±0.15% (at l <sub>f</sub> )	
Power supply voltage <sup>1</sup>	V <sub>cc</sub>	± 12V ± 15V ± 5%	
Consumption current	Icc	≤ ±16mA (Output current is not included)	
Response rime <sup>4</sup>	t <sub>r</sub>	≤ 0.5µs (at di/dt = 100A / µs)	
Thermal drift of gain <sup>5</sup>	Tclo	≤ ±0.01%/°C	
Thermal drift of offset current	Tclof	$\leq$ ±0.5mA typ $\leq$ ±0.8mA max (at T <sub>A</sub> = -25°C $\Leftrightarrow$ +85°C)	
Hysteresis error	I <sub>OH</sub>	$\leq$ 0.3mA (at I <sub>f</sub> =0A $\rightarrow$ I <sub>f</sub> $\rightarrow$ 0A)	
Insulation voltage	$V_d$	AC5000V, for 1minute (sensing current 0.5mA), Primary ⇔ Secondary	
Insulation resistance	R <sub>IS</sub>	≥ 500MΩ (at DC500V) Primary ⇔ Secondary	
Secondary coil resistance	Rs	33Ω (at $T_A = 70^{\circ}$ C) 35Ω (at $T_A = 85^{\circ}$ C)	
Ambient operation temperature	T <sub>A</sub>	-40°C ∼ +85°C	
Ambient storage temperature	Ts	–40°C ∼ +90°C	

<sup>&</sup>lt;sup>1</sup> At  $V_{CC}$ =±12V ,Ifmax Operating Time: ≤ 3 Seconds. Maximum current is restricted by  $V_{CC}$  — <sup>2</sup> Without offset current— <sup>3</sup> After removal of core hysteresis— <sup>4</sup> Time between 90% input current full scale and 90% of sensor output full scale — <sup>5</sup> Without Thermal drift of offset current

## **Electrical Performances**







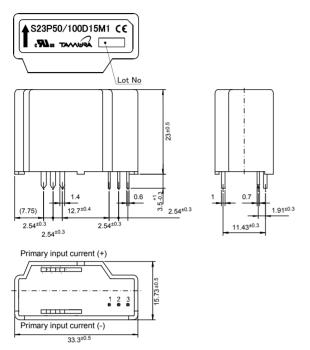






## Hall Effect Current Sensors S23P\*\*\*D15M1 Series

### **Mechanical dimensions**



#### **NOTES**

- 1. Unit is mm
- 2. Tolerance is 0.5mm

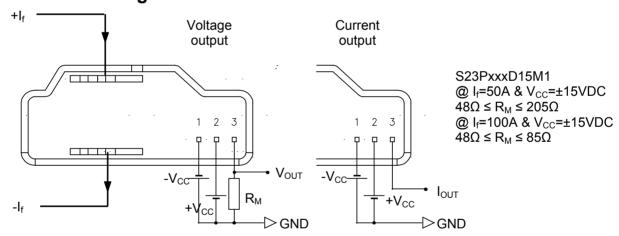
#### Terminal number:

- 1. –Vcc(-15V)
- 2. +Vcc(+15V)
- 3. I<sub>OUT</sub>

#### Connection specific

- 1.The primary connection 6Pins 1.4×1mm Recommended PCB hole diameter:Φ2mm
- 2.The secondary connection 3Pins 0.7×0.6mm Recommended PCB hole diameter:Φ1.2mm

## **Electrical connection diagram**



### **UL Standard**

UL 508, CSA C22.2 No.14 (UL FILE No.E243511)

- For use in Pollution Degree 2 Environment.
- Maximum Surrounding air temperature rating, 85°C.

### CAUTION

Provide two min. 100 by 85 mm, 0.5 mm thick cupper conductor-cum-heat sink as primary conductor of each side for safe usage. The primary conductor temperature and PCB should not exceed 100°C.

## **Package & Weight Information**

Weight	Pcs/box	Pcs/carton	Pcs/pallet
26g	100	400	9600







# **Mouser Electronics**

**Authorized Distributor** 

Click to View Pricing, Inventory, Delivery & Lifecycle Information:

Tamura:

S23P50/100D15M1