

### POWER TRANSFORMER **Chassis Mount : International Series**

# VPL36-300

#### Electrical Specifications (@25C)

- 1. Maximum Power: 10.0VA
- 2. Input Voltage Series: 230VAC @ 50/60Hz, Parallel: 115VAC @ 50/60Hz 3. Output Voltage Series<sup>1</sup>: 36.0V CT @ 0.280A, Parallel<sup>2</sup>: 18.0V @ 0.560A
- 4. Voltage Regulation: 20% TYP @ full load to no load
- 5. Hipot: 3500VAC between primary to secondary and windings to core.



#### **Construction:**

Dual winding construction with an insulated shroud, both made of a high temperature material that exceeds UL flammability requirements. Shrouds are provided over the connections of the leads to the windings on both primary and secondary coils. Devices are designed with a minimum of 6mm creepage distance between the primary and secondary and are manufactured with a Class B (130°C) insulation system.

#### Agency Files:

UL File: E65390, UL 5085-1 and 3 (formerly UL1585), Class 2/3 cUL: File E65390, For Canadian Use (CSA 22.2, No.66.1-06 and No.66.3-06) TUV Certificate No.: R72103639, EN60950, Information Technology



| Dimensions: |       |       |       | Units: In inches |       |  |
|-------------|-------|-------|-------|------------------|-------|--|
| А           | В     | С     | D     | Е                | F     |  |
| 1.750       | 2.812 | 1.750 | 2.375 | 8.00             | 0.187 |  |
|             |       |       |       |                  |       |  |

Weight: 0.7 lbs.

#### Connections<sup>3</sup>:

- Input: Series BLK to BLU, Jumper WHT to BRN Parallel - BLK to BLU, Jumper BLK to BRN and WHT to BLU
- Output: Series RED to GRY, Jumper YEL to VIO Parallel - RED to GRY, Jumper RED to VIO and YEL to GRY

RoHS Compliance: As of manufacturing date February 2005, all standard products meet the requirements of 2011/65/EU, known as the RoHS initiative.

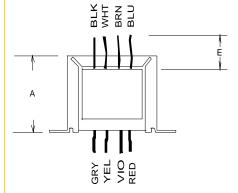
\* Upon printing, this document is considered "uncontrolled". Please contact Triad Magnetics' website for the most current version.

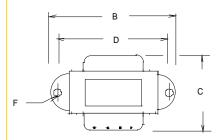
<sup>1</sup> Inherently limited. No fusing required. Class 3.

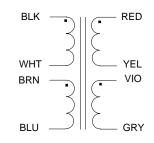
<sup>3</sup> Primary and secondary windings are designed to be connected in series or parallel. Winding are not intended to be used independently.

Web: www.TriadMagnetics.com Phone 951-277-0757 Fax 951-277-2757

460 Harley Knox Blvd. Perris, California 92571







#### SCHEMATIC

Publish Date: December 4, 2013

<sup>&</sup>lt;sup>2</sup> Inherently limited. No fusing required. Class 2 not wet, Class 3 wet.

## **Mouser Electronics**

Authorized Distributor

Click to View Pricing, Inventory, Delivery & Lifecycle Information:

Triad Magnetics: VPL36-300