Surface Mount Fuse, 1.05 x 0.55 mm, Super-Quick-Acting FF, 32 VDC



UL 248-14 · 32 VDC · Super-Quick-Acting FF

See below:

Approvals and Compliances

Description

- UL characteristic
- Low melting I2t-values, fast interruption
- Marking optional
- Impermeable to potting compound

Unique Selling Proposition

- Space constrained applications

Applications

- Secondary Protection
- Circuits without inrush
- Semiconductor protection
- Digital Consumer Electronics

References

Packaging Details

Weblinks

pdf data sheet, html datasheet, General Product Information, Packaging details, Distributor-Stock-Check, Detailed request for product, Microsite

Technical Data	
Rated Voltage	32VDC
Rated current	0.25 - 5A
Breaking Capacity	35 A
Characteristic	Super-Quick-Acting FF
Mounting	PCB,SMT
Admissible Ambient Air Temp.	-55 °C to 90 °C
Climatic Category	55/125/21 acc. to IEC 60068-1
Material: Housing	Thermoset
Material: Terminals	Gold-Plated Copper Alloy
Unit Weight	0.004 g
Storage Conditions	0°C to 60°C, max. 70% r.h.
Product Marking	see table of variants

Soldering Methods	Reflow
	Soldering Profile
Solderability	245°C / 3 sec acc. to IEC 60068-2-58,
	Test Td
Resistance to Soldering Heat	260 +0/-5 °C / 30 sec acc. to IPC/JE-
	DEC J-STD-020D, Level 1
Moisture Sensitivity Level	MSL 1, J-STD-020
Case Resistance	acc. to EIA/IS-722, Test 4.7
	>100 MΩ (between leeds and body)
Flammability	min. UL 94V-1
	(acc. to EIA/IS-722, Test 4.12)
Moisture Resistance Test	MIL-STD-202, Method 106
	(50 cycles in a temp./mister chamber)
Resistance to Solvents	MIL-STD-202, Method 215
Terminal Strength	MIL-STD-202, Method 211A
	(Deflection of board 1 mm for 1 minute)

Approvals and Compliances

Detailed information on product approvals, code requirements, usage instructions and detailed test conditions can be looked up in Details about Approvals

SCHURTER products are designed for use in industrial environments. They have approvals from independent testing bodies according to national and international standards. Products with specific characteristics and requirements such as required in the automotive sector according to IATF 16949, medical technology according to ISO 13485 or in the aerospace industry can be offered exclusively with customer-specific, individual agreements by SCHURTER.

Approvals

The approval mark is used by the testing authorities to certify compliance with the safety requirements placed on electronic products. Approval Reference Type: USF 0402

Approval Logo	Certificates	Certification Body	Description
A	UL Approvals	UL	UL File Number: E41599
®	CSA Approvals	CSA	CSA Certification Record: 248899

Product standards

Product standards that are referenced

Organization	Design	Standard	Description
(UL)	Designed according to	UL 248-14	Low voltage fuses - Part 14: Additional fuses

© CSA 22.2 No. 248.14 Low-Voltage Fuses - Part 14: Supplemental Fuses

Application standards

Application standards where the product can be used

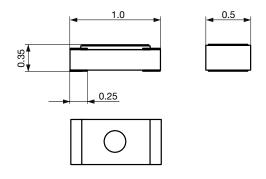
Organization	Design	Standard	Description
<u>IEC</u>	Designed for applications acc.	IEC/UL 62368-1	IEC 62368-1 includes the basic requirements for safety of audio, video, information technology and office equipment.

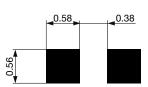
Compliances

The product complies with following Guide Lines

Identification	Details	Initiator	Description
RoHS	RoHS	SCHURTER AG	Directive RoHS 2011/65/EU, Amendment (EU) 2015/863
Halogen Free #5	Halogen Free	SCHURTER AG	SCHURTER strives to offer our customers halogen free products.
REACH	REACH	SCHURTER AG	On 1 June 2007, Regulation (EC) No 1907/2006 on the Registration, Evaluation, Authorization and Restriction of Chemicals 1 (abbreviated as "REACH") entered into force.

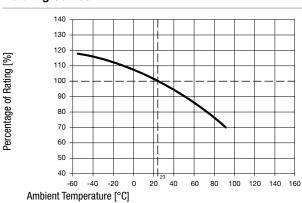
Dimension [mm]





Soldering pads

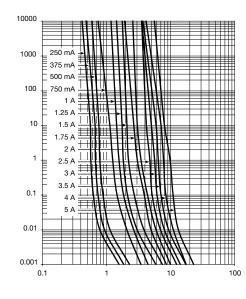
Derating Curves



Pre-Arcing Time

Rated Current In	1.0 x In min	2.0 x In max	3.0 x In max
0.25 A	4 h	-	5 s
0.375 A - 5 A	4 h	5 s	0.2 s

Time-Current-Curves



Current in Amperes

All Variants

Time in Seconds

Rated Cur- rent [A]	Rated Vol- tage [VDC]	Marking	Breaking Capacity	Power Dissipation 1.0 I _n typ. [mW]	Voltage Drop 1.0 I _n typ. [mV]	Cold Resistance typ. $[m\Omega]$	Melting I ² t at 1 ms typ. [A ² s]	FL	Order Number
0.25	32	X	1)	23	92	360	0.0025	• •	3414.0111.26
0.375	32		1)	32	85	193	0.0035	• •	3414.0112.26
0.5	32		1)	47	93	160	0.0053	• •	3414.0113.26
0.75	32		1)	76	102	105	0.012	• •	3414.0114.26
1	32		1)	87	88	73	0.02	• •	3414.0115.26
1.25	32		1)	120	96	60	0.035	• •	3414.0116.26
1.5	32		1)	130	87	47	0.056	• •	3414.0117.26
1.75	32		1)	142	81	39	0.075	• •	3414.0118.26
2	32		1)	141	71	30	0.1	• •	3414.0119.26
2.5	32		1)	138	55	20	0.156	• •	3414.0120.26
3	32		1)	187	61	17	0.2032	• •	3414.0121.26
3.5	32		1)	202	58	15	0.3017	• •	3414.0122.26
4	32		1)	228	57	10.5	0.3084	• •	3414.0123.26
5	32		1)	262	52	8.5	0.531	• •	3414.0124.26

1) 35 A @ 32 VDC

 $Availability for all products can be searched real-time: \\https://www.schurter.com/en/Stock-Check/Stock-Check-SCHURTER$

Packaging Unit .xx = .26 Blister Tape 33 cm Reel (10000 pcs.)

Mouser Electronics

Authorized Distributor

Click to View Pricing, Inventory, Delivery & Lifecycle Information:

Schurter:

3414.0112.24 3414.0112.26 3414.0113.24 3414.0113.26 3414.0114.24 3414.0114.26 3414.0115.24 3414.0115.26 3414.0117.24 3414.0117.26 3414.0119.24 3414.0119.26 3414.0120.24 3414.0120.26 3414.0121.24 3414.0121.26 3414.0123.24 3414.0123.26 3414.0124.24 3414.0124.26 3414.0117.22 3414.0115.22 3414.0113.22 3414.0119.22 3414.0120.22 3414.0121.22 3414.0123.22 3414.0124.22 3414.0114.22 3414.0112.22