

THIS DRAWING IS UNPUBLISHED

C COPYRIGHT - By -

D

С

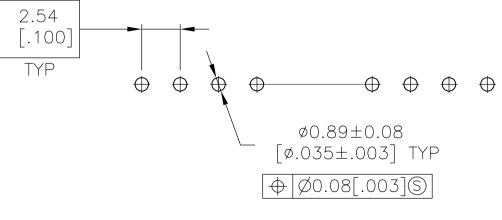
В

А

4805 (1/15)

RELEASED FOR PUBLICATION

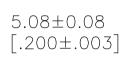
ALL RIGHTS RESERVED.

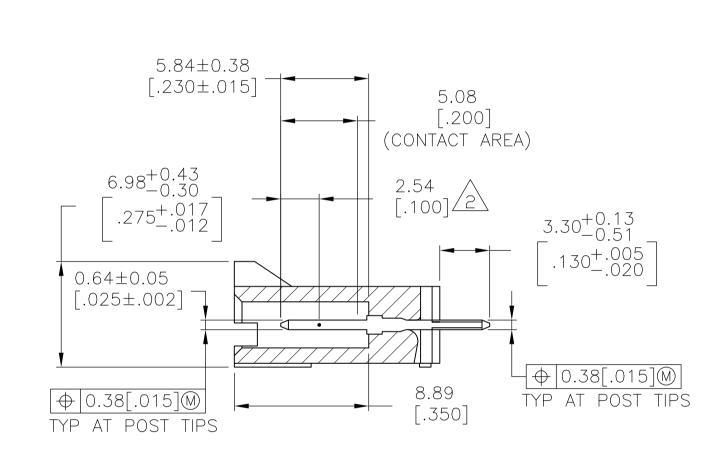


RECOMMENDED HOLE LAYOUT

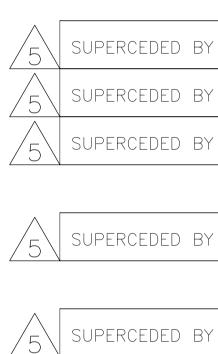
THIS	DRAWING	IS A
	DIMENSIONS	5:
	mm [INCHES	5]
	\	
MATERIA HOUSING LCP, COL CONTACTS	- FLAME_ RETA OR: BLACK	RDANT

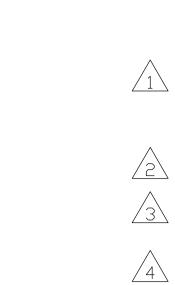






Δ





2			1			
			REVISIONS			
	Ρ	LTR	DESCRIPTION	DATE	DWN	APVD
		R2	REVISED PER ECO-11-004587	11MAR11	RK	HMR
		S	REVISED PER ECO-17-002584	11APR2017	BDA	MM

1 .00038[.000015] GOLD IN THE CONTACT AREA, .00254[.000100] MATTE TIN-LEAD ON REMAINDER OF CONTACT, ALL OVER .00127[.000050] NICKEL.

POINT OF MEASUREMENT FOR PLATING THICKNESS.

THE NOTED DIMENSIONS APPLY AT THE INTERSECTION OF THE POST AND THE HOUSING.

ON ASSEMBLIES WITH FOUR OR MORE POSITIONS, TWO POLARIZATION SLOTS. ON ASSEMBLIES WITH TWO OR THREE POSITIONS, ONE POLARIZATION SLOT.

0BSOLETE PARTS: OBSOLETE CIS STREAMLINING PER D.RENAUD/D.SINISI

						1
3Y 7-104910-4	64.01 [2.520]	65.91 [2.595]	24	25	2-103638-4-	
3Y 7-104910-3	61.47 [2.420]	63.37 [2.495]	23	24	2-103638-3-	
3Y 7-104910-2	58.93 [2.320]	60.83 [2.395]	22	23	2-103638-2-	
	56.39 [2.220]	58.29 [2.295]	21	22	2-103638-1	С
3Y 7-104910-0	53.85 [2.120]	55.75 [2.195]	20	21	2-103638-0-	
	51.31 [2.020]	53.21 [2.095]	19	20	1-103638-9	
3Y 6-104910-8	48.77 [1.920]	50.67 [1.995]	18	19	1-103638-8-	
	46.23 [1.820]	48.13 [1.895]	17	18	1-103638-7	
	43.69 [1.720]	45.59 [1.795]	16	17	1-103638-6	
	41.15 [1.620]	43.05 [1.695]	15	16	1-103638-5	
	38.61 [1.520]	40.51 [1.595]	14	15	1-103638-4	
	36.07 [1.420]	37.97 [1.495]	13	14	1-103638-3	
	33.53 [1.320]	35.43 [1.395]	12	13	1-103638-2	
	30.99 [1.220]	32.89 [1.295]	1 1	12	1-103638-1	
	28.45 [1.120]	30.35 [1.195]	10	11	1-103638-0	В
	25.91 [1.020]	27.81 [1.095]	9	10	103638-9	
	23.37 [.920]	25.27 [.995]	8	9	103638-8	
	20.83 [.820]	22.73 [.895]	7	8	103638-7	
	18.29 [.720]	20.19 [.795]	6	7	103638-6	
	15.75 [.620]	17.65 [.695]	5	6	103638-5	
	13.21 [.520]	15.11 [.595]	4	5	103638-4	
	10.67 [.420]	12.57 [.495]	3	4	103638-3	
	8.13 [.320]	10.03 [.395]	2	3	103638-2	
	5.59 [.220]	7.49 [.295]	1	2	103638-1	
	С	В	A	NO. OF POSN	PART NO.	A
A CONTROLLED DOCUMENT	CHK	3-5-91 3-5-91	STE	TE	Connectivity	
TOLERANCES UNLESS OTHERWISE SPECIFIED: 0 PLC 1 PLC 2 PLC 4 0.13[.005]	J. GESFORD APVD J. GESFORD PRODUCT SPEC 108-250 APPLICATION SPEC	3-5-91 NAME	HDR ASSY, VERT, SINGLE ROW 2.54[.100] CL, 0.64[.025] SQ POST, WITH PLZN & LATCHING, AMPMODU MTE			
ANGLES ± - ANGLES ± - FINISH	114-250)26				
	CUSTOMER D			scale 4:1	SHEET OF REV	

В

Mouser Electronics

Authorized Distributor

Click to View Pricing, Inventory, Delivery & Lifecycle Information:

TE Connectivity: 103638-4