



# **Low Profile Holder Type Crystal Units**



#### **FEATURES**

- Low cost
- · Industry standard
- Wide frequency range
- · Excellent aging
- Material categorization: for definitions of compliance please see <a href="https://www.vishay.com/doc?99912">www.vishay.com/doc?99912</a>

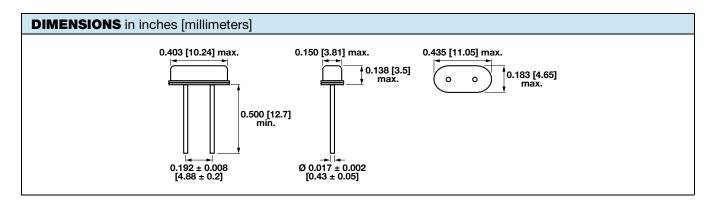


ROHS

This part is a miniature AT cut strip crystal unit with a low profile package. It is with resistance weld.

STANDARD ELECTRICAL SPECIFICATIONS								
PARAMETER	SYMBOL	CONDITION	UNIT	MIN.	TYP.	MAX.		
Frequency range	Fo		MHz	3.579545	-	66.000		
Frequency tolerance	ΔF/F <sub>O</sub>	at 25 °C	ppm	-30	-	+30		
Temperature stability	T <sub>C</sub>	ref. to 25 °C	ppm	-50	-	+50		
Operating temperature range	T <sub>OPR</sub>		°C	-10	-	+70		
Storage temperature range	T <sub>STG</sub>		°C	-55	-	+125		
Shunt capacitance	C <sub>0</sub>		pF	-	-	7		
Load capacitance	C <sub>L</sub>	customer specified	pF	10	-	series		
Insulation resistance	I <sub>R</sub>	100 V <sub>DC</sub>	ΜΩ	500	-	-		
Drive level	D <sub>L</sub>		μW	-	100	500		
Aging (first year)	Fa	at 25 °C, per year	ppm	-5	-	+5		

EQUIVALENT SERIES RESISTANCE (ESR) AND MODE OF VIBRATION (MODE)									
FREQUENCY RANGE (MHz)	MAX. ESR (Ω)	MODE	FREQUENCY RANGE (MHz)	MAX. ESR (Ω)	MODE				
3.579 to 3.999	200	fundamental/AT	10.000 to 13.999	80	fundamental/AT				
4.000 to 4.999	150	fundamental/AT	14.000 to 39.999	50	fundamental/AT				
5.000 to 5.999	120	fundamental/AT	40.000 to 66.000	80	3 <sup>rd</sup> overtone				
6.000 to 9.999	100	fundamental/AT							

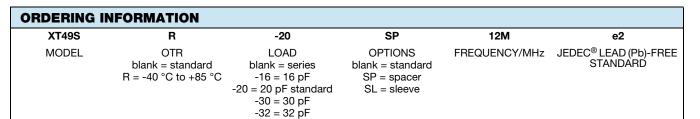


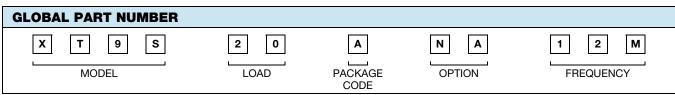


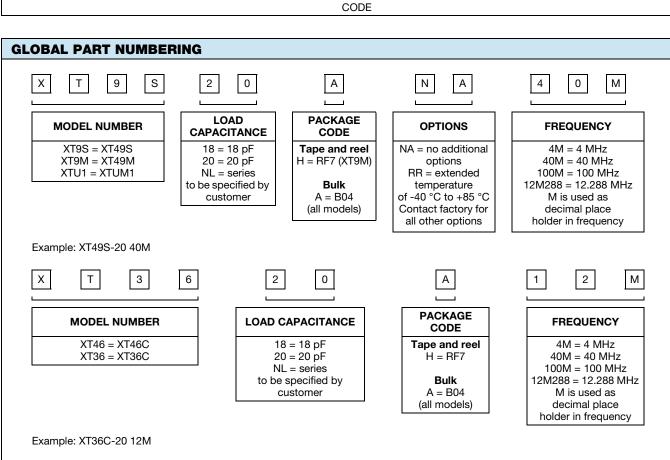


www.vishay.com

Vishay Dale









### **Legal Disclaimer Notice**

Vishay

#### **Disclaimer**

ALL PRODUCT, PRODUCT SPECIFICATIONS AND DATA ARE SUBJECT TO CHANGE WITHOUT NOTICE TO IMPROVE RELIABILITY, FUNCTION OR DESIGN OR OTHERWISE.

Vishay Intertechnology, Inc., its affiliates, agents, and employees, and all persons acting on its or their behalf (collectively, "Vishay"), disclaim any and all liability for any errors, inaccuracies or incompleteness contained in any datasheet or in any other disclosure relating to any product.

Vishay makes no warranty, representation or guarantee regarding the suitability of the products for any particular purpose or the continuing production of any product. To the maximum extent permitted by applicable law, Vishay disclaims (i) any and all liability arising out of the application or use of any product, (ii) any and all liability, including without limitation special, consequential or incidental damages, and (iii) any and all implied warranties, including warranties of fitness for particular purpose, non-infringement and merchantability.

Statements regarding the suitability of products for certain types of applications are based on Vishay's knowledge of typical requirements that are often placed on Vishay products in generic applications. Such statements are not binding statements about the suitability of products for a particular application. It is the customer's responsibility to validate that a particular product with the properties described in the product specification is suitable for use in a particular application. Parameters provided in datasheets and / or specifications may vary in different applications and performance may vary over time. All operating parameters, including typical parameters, must be validated for each customer application by the customer's technical experts. Product specifications do not expand or otherwise modify Vishay's terms and conditions of purchase, including but not limited to the warranty expressed therein.

Except as expressly indicated in writing, Vishay products are not designed for use in medical, life-saving, or life-sustaining applications or for any other application in which the failure of the Vishay product could result in personal injury or death. Customers using or selling Vishay products not expressly indicated for use in such applications do so at their own risk. Please contact authorized Vishay personnel to obtain written terms and conditions regarding products designed for such applications.

No license, express or implied, by estoppel or otherwise, to any intellectual property rights is granted by this document or by any conduct of Vishay. Product names and markings noted herein may be trademarks of their respective owners.

# **Mouser Electronics**

**Authorized Distributor** 

Click to View Pricing, Inventory, Delivery & Lifecycle Information:

### Vishay:

 XT9S20ANA9M216
 XT9S20ANA4M096
 XT9S20ANA12M288
 XT9S20ANA3M6864
 XT9SNLANA7M3728

 XT9S20ANA18M432
 XT9SNLANA14M31818
 XT9SNLANA24M
 XT9SNLANA14M7456
 XT9S20ANA3M579545

 XT9SNLANA12M
 XT9S20ANA8M
 XT9SNLANA16M
 XT9SNLANA3M6864
 XT9S20ANA4M9152
 XT9SNLANA8M

 XT9SNLANA4M9152
 XT9SNLANA12M288
 XT9S20ANA20M
 XT9SNLANA16M
 XT9SNLANA16M
 XT9SNLANA4M

 XT9SNLANA11M0592
 XT49S-329.8304MHZ
 XT49S-2010MHZ
 XT9S20ANA11M0592
 XT9S20ANA30M

 XT9S20ANA20M
 XT9S20ANA10M
 XT9SNLANA3M579545
 XT9S20ANA4M
 XT9SNLANA20M
 XT9SNLANA11M0592

 XT9S20ANA14M7456
 XT9S20ANA16M
 XT9SNLANA4M
 XT9SNLANA10M
 XT9S20ANA14M31818

 XT9S20ANA4M433619
 XT9S20ANA9M8304
 XT9S20ANA8M192
 XT9S20ANA4M194304
 XT9S20ANA7M3728

 XT9S20ANA12M
 XT9SNLANA9M8304
 XT9S18ANA22M1184
 XT9S30ARR25M
 XT49S4MHZ
 XT49SR20-TR8MHZ

 XT9S20GRR8M
 XT9S20ANA3M5795
 XT9S20ANA3M5795
 XT49S4MHZ
 XT49S4MHZ
 XT49SR20ANA3M5795