

Features

- High voltage rating
- High current rating
- Bidirectional
- Surge protection
- Fast response time
- RoHS compliant*
- Agency listing: Sugar Strain Strai

Applications

- Power supplies
- Power systems
- Line voltage
- Telecom systems
- White goods / appliances

General Information

The MOV-14DxxxK Series of 14 mm radial leaded varistor devices protects against overvoltage transients such as lightning, power contact and power induction. The metal oxide varistors offer a choice of varistor voltages from 18 V to 1800 V and V_{rms} voltages from 11 V to 1100 V.



MOV-14DxxxK Series - Metal Oxide Varistor

Industry Standard Compliance

Standard	UL 1449
File Number	E313168

The devices have a high current handling, high energy absorption capability and fast response times to protect against transient faults up to rated limits.

Absolute Maximum Ratings (@ T_A = 25 °C Unless Otherwise Noted)

Parameter	Symbol	Min.	Тур.	Max.	Unit
Operating Temperature	TOPR	-40	25	+105	°C
Storage Temperature	T _{STG}	-40	25	+125	°C
Rated Wattage	Pw			0.60	Watt
Varistor Voltage Temperature Coefficient	VTC	0	0.1	0.05	%/°C
Response Time	Tr		10	25	ns
Varistor Voltage Tolerance	Vtol	-10	0	10	%

Electrical Characteristics (@ T_A = 25 °C Unless Otherwise Noted)

	Max. Continuous Voltage @ 1 mA DC Voltage (V) (V)			Voltage @ Class Current (8/20 us)		Max. Peak Current (8/20 μs)	Max. Energy (J)	Typ. Cap. (pF)		
Bourns Part No.	r.m.s.	d.c.	Min.	Nom.	Max.	Class Current (A)	Max. Clamping Voltage (V)	One Time	<u>(5)</u> 8/20 μs	1 kHz
MOV-14D180K	11	14	16	18	20	10	36	1000	4.0	14400
MOV-14D220K	14	18	20	22	24	10	43	1000	5.0	12000
MOV-14D270K	17	22	24	27	30	10	53	1000	6.0	9840
MOV-14D330K	20	26	30	33	36	10	65	1000	7.5	8640
MOV-14D390K	25	31	35	39	43	10	77	1000	8.6	7680
MOV-14D470K	30	38	42	47	52	10	93	1000	10.0	7200
MOV-14D560K	35	45	50	56	62	10	110	1000	11.0	6960
MOV-14D680K	40	56	61	68	75	10	135	1000	14.0	6240
MOV-14D820K	50	65	74	82	90	50	135	4500	22.0	3000
MOV-14D101K	60	85	90	100	110	50	165	4500	28.0	2400
MOV-14D121K	75	100	108	120	132	50	200	4500	32.0	2040
MOV-14D151K	95	125	135	150	165	50	250	4500	40.0	1560
MOV-14D181K	115	150	162	180	198	50	300	4500	50.0	1320
MOV-14D201K	130	170	185	200	225	50	340	4500	57.0	1200
MOV-14D221K	140	180	198	220	242	50	360	4500	60.0	1080
MOV-14D241K	150	200	216	240	264	50	395	4500	63.0	996
MOV-14D271K	175	225	243	270	297	50	455	4500	70.0	888
MOV-14D301K	190	250	270	300	330	50	500	4500	77.0	804
MOV-14D331K	210	275	297	330	363	50	550	4500	85.0	732
MOV-14D361K	230	300	324	360	396	50	595	4500	93.0	672
MOV-14D391K	250	320	351	390	429	50	650	4500	100.0	612
MOV-14D431K	275	350	387	430	473	50	710	4500	115.0	552
MOV-14D471K	300	385	423	470	517	50	775	4500	125.0	516
MOV-14D511K	320	415	459	510	561	50	845	4500	125.0	468
MOV-14D561K	350	460	504	560	616	50	925	4500	125.0	432
MOV-14D621K	385	505	558	620	682	50	1025	4500	125.0	384
MOV-14D681K	420	560	612	680	748	50	1120	4500	130.0	360
MOV-14D751K	460	615	675	750	825	50	1240	4500	143.0	324
MOV-14D781K	485	640	702	780	858	50	1290	4500	148.0	312
MOV-14D821K	510	670	738	820	902	50	1355	4500	157.0	300
MOV-14D911K	550	745	819	910	1001	50	1500	4500	175.0	288
MOV-14D102K	625	825	900	1000	1100	50	1650	4500	190.0	264
MOV-14D112K	680	895	990	1100	1210	50	1815	4500	213.0	240
MOV-14D152K	940	1200	1350	1500	1650	50	2475	4500	329.0	180
MOV-14D182K	1100	1465	1620	1800	1980	50	2970	4500	335.0	156



*RoHS Directive 2002/95/EC Jan. 27, 2003 including annex and RoHS Recast 2011/65/EU June 8, 2011. Specifications are subject to change without notice.

Users should verify actual device performance in their specific applications. The products described herein and this document are subject to specific legal disclaimers as set forth on the last page of this document, and at <u>www.bourns.com/docs/legal/disclaimer.pdf</u>.

MOV-14DxxxK Series - Metal Oxide Varistor

BOURNS

Dim. H

(Max.)

20.0

(.787)

20.0

(.787)

Part Number

MOV-14D331K

MOV-14D361K

Dim. T

(Max.)

4.6

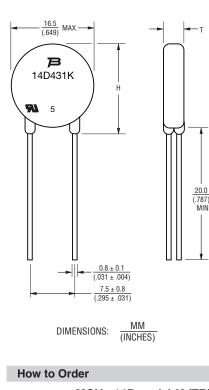
(.181)

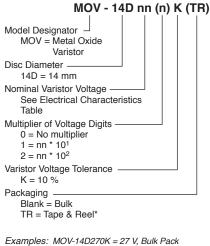
4.8

(.189)

Product Dimensions

This is an RoHS compliant molded radial package with 100 % Sn plating on the terminations.





Examples: MOV-14D270K = 27 V, Bulk Pack MOV-14D331KTR = 330 V, Tape & Reel

* Models MOV-14D911K, 102K, 112K, 152K and 182K are not available in Tape & Reel packaging.

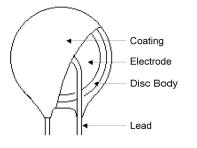
Part Number	Dim. H (Max.)	Dim. T (Max.)
MOV-14D180K	20.0	3.8
	(.787)	(.150)
MOV-14D220K	20.0 (.787)	<u>3.9</u> (.154)
	20.0	4.2
MOV-14D270K	(.787)	(.165)
	20.0	3.8
MOV-14D330K	(.787)	(.150)
MOV-14D390K	20.0	4.0
100 - 1403901	(.787)	(.157)
MOV-14D470K	20.0	4.2
1000-1404701	(.787)	(.165)
MOV-14D560K	20.0	4.3
1000-1405001	(.787)	(.169)
MOV-14D680K	20.0	4.4
	(.787)	(.173)
MOV-14D820K	_20.0_	3.8
	(.787)	(.150)
MOV-14D101K	20.0	4.0
	(.787)	(.157)
MOV-14D121K	20.0	4.2
	(.787)	(.165)
MOV-14D151K	20.0	4.4
	(.787)	(.173)
MOV-14D181K	20.0	$\frac{3.6}{(140)}$
	(.787)	(.142)
MOV-14D201K	20.0	$\frac{3.8}{(150)}$
	(.787)	(.150)
MOV-14D221K	20.0	$\frac{3.9}{(154)}$
	(.787) 20.0	(.154) 4.0
MOV-14D241K	(.787)	(.157)
MOVALDOTIC	20.0	4.2
MOV-14D271K	(.787)	(.165)
	20.0	4.4
MOV-14D301K	(.787)	(.173)

MOV-14D391K	<u>20.0</u> (.787)	<u>5.0</u> (.197)
MOV-14D431K	<u>20.0</u> (.787)	<u>5.2</u> (.205)
MOV-14D471K	<u>20.0</u> (.787)	<u>5.4</u> (.213)
MOV-14D511K	<u>20.0</u> (.787)	<u>5.5</u> (.217)
MOV-14D561K	<u>22.0</u> (.866)	<u>6.0</u> (.236)
MOV-14D621K	<u>22.0</u> (.866)	6.4 (.252)
MOV-14D681K	<u>22.0</u> (.866)	<u>6.5</u> (.256)
MOV-14D751K	<u>22.0</u> (.866)	<u>6.7</u> (.264)
MOV-14D781K	<u>22.0</u> (.866)	<u>6.9</u> (.272)
MOV-14D821K	<u>22.0</u> (.866)	<u>7.3</u> (.287)
MOV-14D911K*	<u>22.0</u> (.866)	<u>7.7</u> (.303)
MOV-14D102K*	<u>22.0</u> (.866)	<u>8.2</u> (.323)
MOV-14D112K*	<u>22.0</u> (.866)	<u>8.7</u> (.343)
MOV-14D152K*	<u>22.0</u> (.866)	<u>9.7</u> (.382)
MOV-14D182K*	<u>22.0</u> (.866)	<u>11.7</u> (.461)

* Not available in Tape & Reel packaging.

Environmental Specifications

Moisture Sensitivity Level	1
ESD Classification (HBM)	6



Internal Construction

Specifications are subject to change without notice.

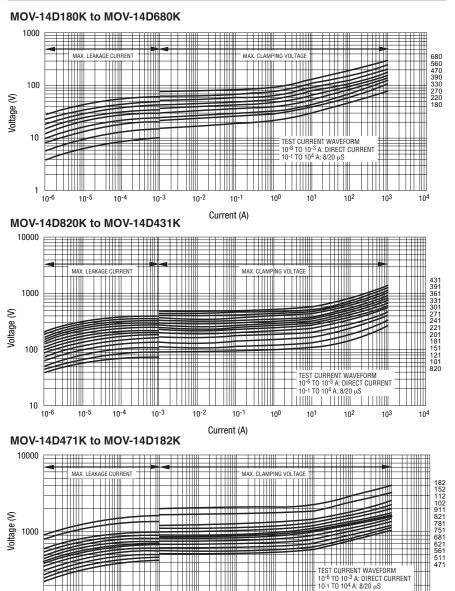
Users should verify actual device performance in their specific applications. The products described herein and this document are subject to specific legal disclaimers as set forth on the last page of this document, and at www.bourns.com/docs/legal/disclaimer.pdf.

MOV-14DxxxK Series - Metal Oxide Varistor

BOURNS

Performance Graphs

V-I Characteristics



Typical Part Marking

Bourns Part	Bourns Part
Number	Marking
MOV-14D180K	14D180K
MOV-14D220K	14D220K
MOV-14D270K	14D270K
MOV-14D330K	14D330K
MOV-14D390K	14D390K
MOV-14D470K	14D470K
MOV-14D560K	14D560K
MOV-14D680K	14D680K
MOV-14D820K	14D820K
MOV-14D101K	14D101K
MOV-14D121K	14D121K
MOV-14D151K	14D151K
MOV-14D181K	14D181K
MOV-14D201K	14D201K
MOV-14D221K	14D221K
MOV-14D241K	14D241K
MOV-14D271K	14D271K
MOV-14D301K	14D301K
MOV-14D331K	14D331K
MOV-14D361K	14D361K
MOV-14D391K	14D391K
MOV-14D431K	14D431K
MOV-14D471K	14D471K
MOV-14D511K	14D511K
MOV-14D561K	14D561K
MOV-14D621K	14D621K
MOV-14D681K	14D681K
MOV-14D751K	14D751K
MOV-14D781K	14D781K
MOV-14D821K	14D821K
MOV-14D911K	14D911K
MOV-14D102K	14D102K
MOV-14D112K	14D112K
MOV-14D152K	14D152K
MOV-14D182K	14D182K

NOTE: The "5" marking on MOV products is for traceability of production assembly for quality assurance compliance.

Specifications are subject to change without notice.

10-4

10⁻⁵

Users should verify actual device performance in their specific applications.

10⁻³

10-2

10-1

Current (A)

10⁰

101

The products described herein and this document are subject to specific legal disclaimers as set forth on the last page of this document, and at www.bourns.com/docs/legal/disclaimer.pdf.

102

10³

104

MOV-14DxxxK Series - Metal Oxide Varistor

BOURNS

Symbol

RD

RD1

RW

RW1

Р

P0

P1

P2

F

Λh

w

W0

W1

W2

Н

H0

H1

С

D0

t

L

Item

Reel Outside Diameter

Reel Inner Diameter

Pitch of Component

Feed Hole Center to Pitch

Lead to Lead Distance

Component Alignment

Hole Down Tape Width

Hole Down Tape Position

Height From Center to

Seating Plane Height

Component Height

Feed Hole Diameter

Total Tape Thickness

Quantity per Reel

Length of Clippped Height

MOV-14D180K - 14D331K

MOV-14D361K - 14D821K

Crimp Length

Component Base

Feed Hole Center to Component

Feed Hole Pitch

Tape Width

Reel Width

Center

Tape Width

Hole Position

14 mm Disc

355

(13.98)

30

(11.81) 55

(2.165) 63

(2.48) 25.4 ± 1.0

 (1.00 ± 0.04)

12.7 ± 1.0

 (0.50 ± 0.04) 8.95 ± 0.7

 (0.352 ± 0.3)

12.7 ± 1.0

 (0.50 ± 0.04)

 7.50 ± 0.8

 (0.30 ± 0.03) $\frac{4.0}{(0.157)}$ max.

18.0 ± 0.5

 (0.71 ± 0.02) 12.0 ± 0.8

 (0.47 ± 0.03) 9.0 ± 0.5

(0.35 ± 0.02) $\frac{3.0}{(0.12)}$ max.

<u>19.0 ± 1.</u>0

(0.75 ± 0.04)

 16.0 ± 0.5

 (0.63 ± 0.02) $\frac{40.0}{(1.57)}$ max.

2.60 typ.

 (0.16 ± 0.08) 0.6 ± 0.3

 (0.02 ± 0.01)

 $\frac{1.0}{(0.04)}$ max.

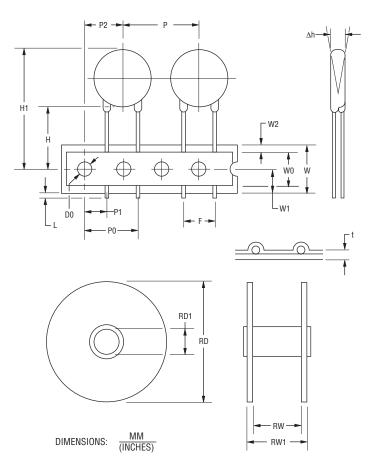
500

400

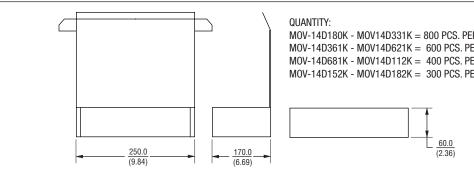
(0.10) 4.0 ± 0.2

Packaging Information

TAPE & REEL



NOTE: Models MOV-14D911K, 102K, 112K, 152K and 182K are not available in Tape & Reel packaging.



REV. (08/17
--------	-------

BULK

Specifications are subject to change without notice.

Users should verify actual device performance in their specific applications.

The products described herein and this document are subject to specific legal disclaimers as set forth on the last page of this document, and at www.bourns.com/docs/legal/disclaimer.pdf.

MOV-14D180K - MOV14D331K = 800 PCS. PER BOX MOV-14D361K - MOV14D621K = 600 PCS. PER BOX MOV-14D681K - MOV14D112K = 400 PCS. PER BOX MOV-14D152K - MOV14D182K = 300 PCS. PER BOX

Legal Disclaimer Notice

This legal disclaimer applies to purchasers and users of Bourns[®] products manufactured by or on behalf of Bourns, Inc. and its affiliates (collectively, "Bourns").

Unless otherwise expressly indicated in writing, Bourns[®] products and data sheets relating thereto are subject to change without notice. Users should check for and obtain the latest relevant information and verify that such information is current and complete before placing orders for Bourns[®] products.

The characteristics and parameters of a Bourns[®] product set forth in its data sheet are based on laboratory conditions, and statements regarding the suitability of products for certain types of applications are based on Bourns' knowledge of typical requirements in generic applications. The characteristics and parameters of a Bourns[®] product in a user application may vary from the data sheet characteristics and parameters due to (i) the combination of the Bourns[®] product with other components in the user's application, or (ii) the environment of the user application itself. The characteristics and parameters of a Bourns[®] product also can and do vary in different applications and actual performance may vary over time. Users should always verify the actual performance of the Bourns[®] product in their specific devices and applications, and make their own independent judgments regarding the amount of additional test margin to design into their device or application to compensate for differences between laboratory and real world conditions.

Unless Bourns has explicitly designated an individual Bourns[®] product as meeting the requirements of a particular industry standard (e.g., ISO/TS 16949) or a particular qualification (e.g., UL listed or recognized), Bourns is not responsible for any failure of an individual Bourns[®] product to meet the requirements of such industry standard or particular qualification. Users of Bourns[®] products are responsible for ensuring compliance with safety-related requirements and standards applicable to their devices or applications.

Bourns[®] products are not recommended, authorized or intended for use in nuclear, lifesaving, life-critical or life-sustaining applications, nor in any other applications where failure or malfunction may result in personal injury, death, or severe property or environmental damage. Unless expressly and specifically approved in writing by two authorized Bourns representatives on a case-by-case basis, use of any Bourns[®] products in such unauthorized applications might not be safe and thus is at the user's sole risk. Life-critical applications include devices identified by the U.S. Food and Drug Administration as Class III devices and generally equivalent classifications outside of the United States.

Bourns expressly identifies those Bourns[®] standard products that are suitable for use in automotive applications on such products' data sheets in the section entitled "Applications." Unless expressly and specifically approved in writing by two authorized Bourns representatives on a case-by-case basis, use of any other Bourns[®] standard products in an automotive application might not be safe and thus is not recommended, authorized or intended and is at the user's sole risk. If Bourns expressly identifies a sub-category of automotive application in the data sheet for its standard products (such as infotainment or lighting), such identification means that Bourns has reviewed its standard product and has determined that if such Bourns[®] standard product is considered for potential use in automotive applications, it should only be used in such sub-category of automotive applications. Any reference to Bourns[®] standard product in the data sheet as compliant with the AEC-Q standard or "automotive grade" does not by itself mean that Bourns has approved such product for use in an automotive application.

Bourns[®] standard products are not tested to comply with United States Federal Aviation Administration standards generally or any other generally equivalent governmental organization standard applicable to products designed or manufactured for use in aircraft or space applications. Bourns expressly identifies Bourns[®] standard products that are suitable for use in aircraft or space applications on such products' data sheets in the section entitled "Applications." Unless expressly and specifically approved in writing by two authorized Bourns representatives on a case-by-case basis, use of any other Bourns[®] standard product in an aircraft or space application might not be safe and thus is not recommended, authorized or intended and is at the user's sole risk.

The use and level of testing applicable to Bourns[®] custom products shall be negotiated on a case-by-case basis by Bourns and the user for which such Bourns[®] custom products are specially designed. Absent a written agreement between Bourns and the user regarding the use and level of such testing, the above provisions applicable to Bourns[®] standard products shall also apply to such Bourns[®] custom products.

Users shall not sell, transfer, export or re-export any Bourns[®] products or technology for use in activities which involve the design, development, production, use or stockpiling of nuclear, chemical or biological weapons or missiles, nor shall they use Bourns[®] products or technology in any facility which engages in activities relating to such devices. The foregoing restrictions apply to all uses and applications that violate national or international prohibitions, including embargos or international regulations. Further, Bourns[®] products and Bourns technology and technical data may not under any circumstance be exported or re-exported to countries subject to international sanctions or embargoes. Bourns[®] products may not, without prior authorization from Bourns and/or the U.S. Government, be resold, transferred, or re-exported to any party not eligible to receive U.S. commodities, software, and technical data.

To the maximum extent permitted by applicable law, Bourns disclaims (i) any and all liability for special, punitive, consequential, incidental or indirect damages or lost revenues or lost profits, and (ii) any and all implied warranties, including implied warranties of fitness for particular purpose, non-infringement and merchantability.

For your convenience, copies of this Legal Disclaimer Notice with German, Spanish, Japanese, Traditional Chinese and Simplified Chinese bilingual versions are available at:

Web Page: http://www.bourns.com/legal/disclaimers-terms-and-policies PDF: http://www.bourns.com/docs/Legal/disclaimer.pdf