

AS THE NOTCH IN THE TFM BODY

FIG 7 -P OPTION DIFFERENT AS SHOWN, OTHERWISE SAME AS FIG 1 (PAD TO BE POSITIONED ON C.L. AS SHOWN)

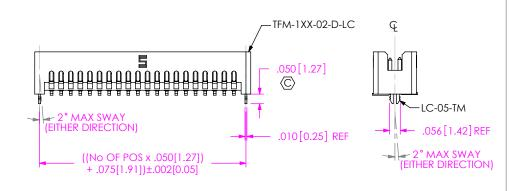
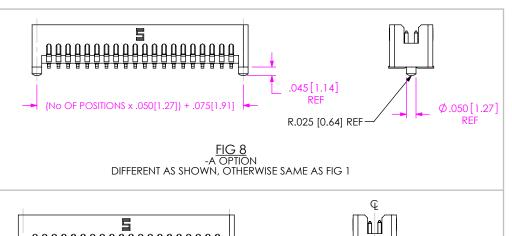


FIG 10 -LC OPTION DIFFERENT AS SHOWN, OTHERWISE SAME AS FIG 1 (NOT AVAILBLE ON -RA)



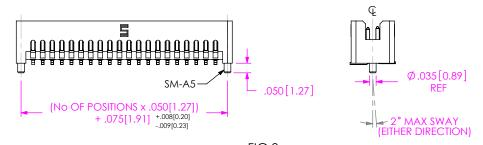


FIG 9 -SA OPTION: STAKED ALIGNMENT PIN DIFFERENT AS SHOWN, OTHERWISE SAME AS FIG 1

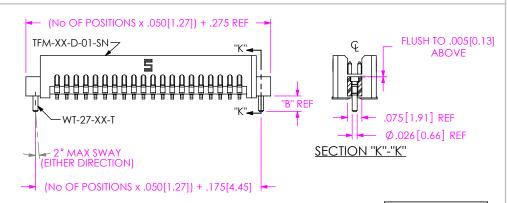


FIG 12 -SNX: SOLDER NAIL DIFFERENT AS SHOWN, OTHERWISE SAME AS FIG 1

SHEET SCALE: 2:1

TABLE 4					
OPTION	"B"				
-SN	.081 2.06				
-SN2	.115 2.92				

c:\enterprisevault\DWG\MISC\MKTG\TFM-1XX-XXX-D-XXX-MKT.SLDDRW



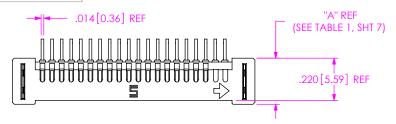
DWG. NO. TFM-1XX-XX-XXX-D-XXX

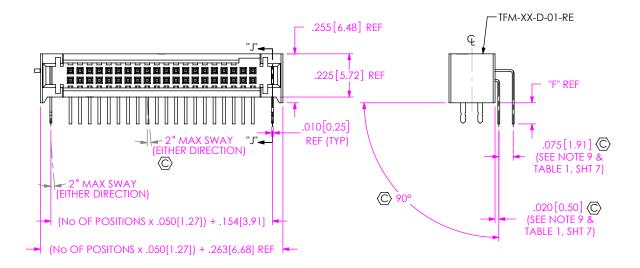
11/5/2014 BY: garyp

SHEET 3 OF 7

code 55322







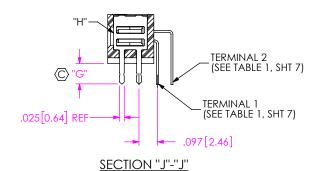
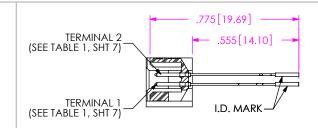
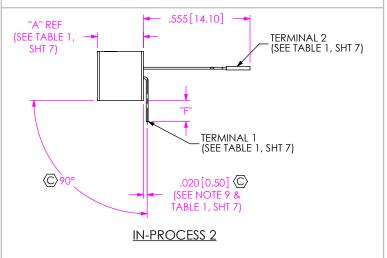


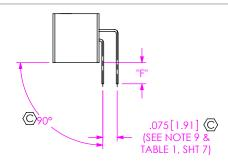
TABLE 3					
LEAD STYLE	"F"	"G"	"H"		
-01-RE1	.078 [1.98]	.074 [1.88]	WT-81-01-T		
-01-RE2	.110 [2.79]	.106 [2.69]	WT-81-02-T		

FIG 11
-REX: RIGHT ANGLE ELEVATED
TFM-120-XX-XXX-D-RE2 SHOWN
DIFFERENT AS SHOWN, OTHERWISE SAME AS FIG 1



IN-PROCESS 1 (ORIENT I.D. MARK AS SHOWN) (FOR -RA OPTION ONLY)





<u>IN-PROCESS 3</u>

c:\enterprisevault\DWG\MISC\MKTG\TFM-1XX-XXX-D-XXX-MKT.SLDDRW

PROPRIETARY NOTE

THIS DOCUMENT CONTAINS CONFIDENTIAL AND PROPRIETARY INFORMATION AND ALL DESIGN, MANUFACTURING, REPRODUCTION, USE, PATENT RIGHTS AND SALES RIGHTS ARE EXPRESSLY RESERVED STAMEZ, INC. THIS DOCUMENT SHALL NOT BE DESCUSSED, IN WHOSE OF PART, TO ANY UNAUTHORIZED PERSON OR ENTITY NOR REPRODUCED, TRANSFERRED ON INCORPORATED IN ANY OTHER PROJECT IN ANY MANURER WITHOUT THE EXPRESS WRITTER CONSIDER OF SAMTEC, INC.

DO NOT SCALE DRAWING

SHEET SCALE: 2:1



PHONE: 812-944-6733 FAX: 812-948-5047 e-Mail info@SAMTEC.com code 55322

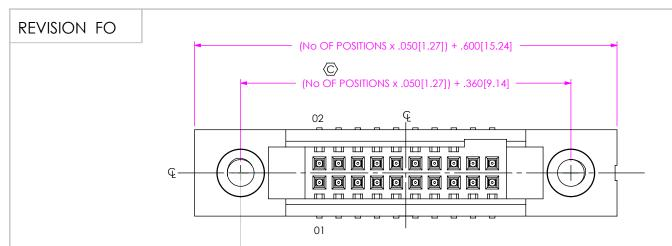
DESCRIPTION:

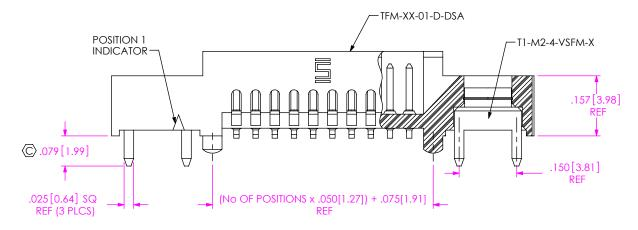
.050 X .050 TERMINAL STRIP

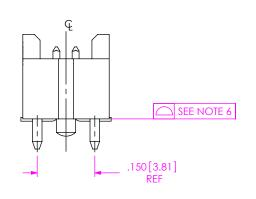
DWG. NO. TFM-1XX-XX-XXX-D-XXX

BY: garyp 11/5/2014

SHEET 4 OF 7







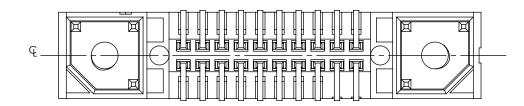


FIG 18
-DS: DUAL SCREW DOWN
TFM-110-02-XXX-D-DS SHOWN
DIFFERENT AS SHOWN, OTHERWISE SAME AS FIG 1

c:\enterprisevault\DWG\MISC\MKTG\TFM-1XX-XXX-D-XXX-MKT.SLDDRW

* PROPRIETARY NOTE THIS DOCUMENT CONTAINS CONFIDENTIAL AND

PROPRIETARY INFORMATION AND ALL DESIGN.

MANUFACTURING, REPRODUCTION, LUE, PATENT RIGHTS
AND SALES RIGHTS ARE DOPRESSLY RESERVED BY SANTE,
INC. THIS DOLUMENT SHALL NOT BE SECURED BY SANTE,
INC. THIS DOLUMENT SHALL NOT BE SECURED BY SANTE,
INC. THIS DOLUMENT SHALL NOT BE SECURED BY SANTE,
INC. THIS DOLUMENT SHALL NOT BE SECURED BY SANTE,
INC. THE SECURED THE SECURED BY SANTE SHALL S

DO NOT SCALE DRAWING

SHEET SCALE: 2:1



520 PARK EAST BLVD, NEW ALBANY, IN 47150 PHONE: 812-944-6733 FAX: 812-948-5047 e-Mail info@SAMTEC.com code 55322

DESCRIPTION:

.050 X .050 TERMINAL STRIP

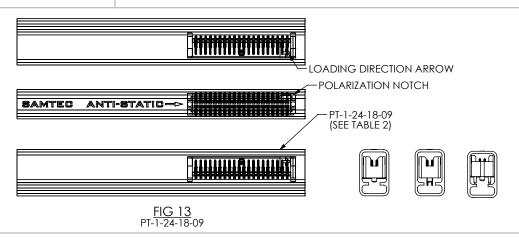
TFM-1XX-XX-XXX-D-XXX

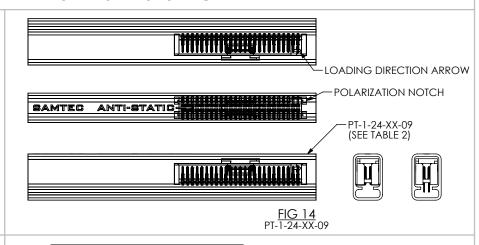
BY: garyp 11/5/20

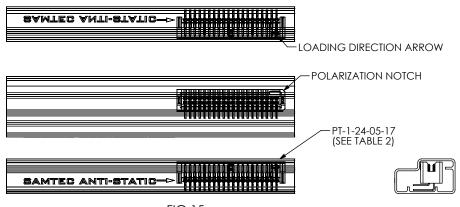
11/5/2014 SHEET 5 OF 7

REVISION FO

PARTS TO BE PACKAGED IN TUBES AS SHOWN







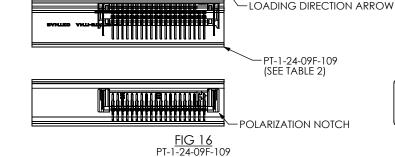



	FIG	15	
PT-	1-24	-05-1	7

TABLE 2			
LEAD STYLE	PACKAGING TUBE	PLUG	
-RA (ALL LEAD STYLES)	PT-1-24-05-17	TP-07	
-REX	PT-1-24-09F-109	TP-29	
-01, -01-A, -01-LC, -01-WT, -01-A-K, -02, -02-A, -02-A-K, -02-LC, -02-SN	PT-FTSH002-DV-A-P-M	TP-03	
-12 (ALL OPTIONS), -22-K, -22, -22-A, -22-A-K, -22-LC, -22-LC-K	PT-1-24-04-09	TP-07	
-02-A-P, -02-K, -02-LC-K, -02-LC-P, -02-P, -02-WT, -02-WT-K			
-01-K, -01-P, -01-LC-P, -01-A-P, -01-WT-P, -01-WT-K, -11, -11-A, -11-LC, -11-K, -11-LC-K, -11-A-K		TP-09	
-03 (ALL OPTIONS)	PT-1-24-18-09		
-13, -13-A, -13-LC, -13-K, -13-LC-K, -13-A-K			
-01-DS, -02-DS			
-31-A-K, -31-A-P, -31-LC-P, -31-P, -32, -32-K, -32-A, -32-A-K,	PT-1-24-02-09	TP-07	
2-A-P, -32-LC-K, -32-LC-P, -32-P, -32-LC			
-31, -21-P, -22-P, -31-LC, -21-A-P, -21-LC-P, -22-LC-P, -22-A-P, -31-A,			
-13-P, -13-LC-P, -13-A-P, -21, -23, -23-P, -23-A-P,	PT-1-24-05-09	TP-07	
-11-P, -11-LC-P, -11-A-P, -21-K, -21-A, -21-LC, -21-A-K, -21-LC-K,	PT-1-24-20-09	TP-07	
-23-K, -23-A, -23-A-K, -23-LC, -23-LC-K	F 1-1-24-20-09	11-01	

NOTE:

- 1. PARTS TO BE PACKAGED WITH THE LOADING DIRECTION ARROW POINTED IN SAME DIRECTION AS THE ARROW ON TUBE.
- 2. A PART WITH -SA OPTION WILL USE THE SAME TUBE AS THE CORRESPONDING PART WITH THE -A OPTION



PROPRIETARY NOTE

*THIS DOCUMENT CONTAINS CONTRIBENTIAL AND
PROPRIETARY INFORMATION AND ALL DESIGN,
AND SALES RIGHTS ARE EXPRESSLY RESERVED BY SANTEC,
INC. THIS DOCUMENT SHALL NOT BE DISCLOSED, IN WHICH
OF PART, TO ANY UNALTHORIZED PERSON OR ENTITY NOR
PROPOLUCE, THANSFERRED OR NOCROPERATE IN ANY
PROPOLUCE, THANSFERRED OR NOCROPEATE IN ANY

OTHER PROJECT IN ANY MANNER WITHOUT THE EXPRESS WRITTEN CONSENT OF SAMTEC, INC.

DO NOT SCALE DRAWING

SHEET SCALE: 2:1

c:\enterprisevault\DWG\MISC\MKTG\TFM-1XX-XX-XXX-D-XXX-MKT.SLDDRW



520 PARK EAST BLVD, NEW ALBANY, IN 47150 PHONE: 812-944-6733 FAX: 812-948-5047 e-Mail info@SAMTEC.com code 55322

DESCRIPTION:

.050 X .050 TERMINAL STRIP

TFM-1XX-XX-XXX-D-XXX

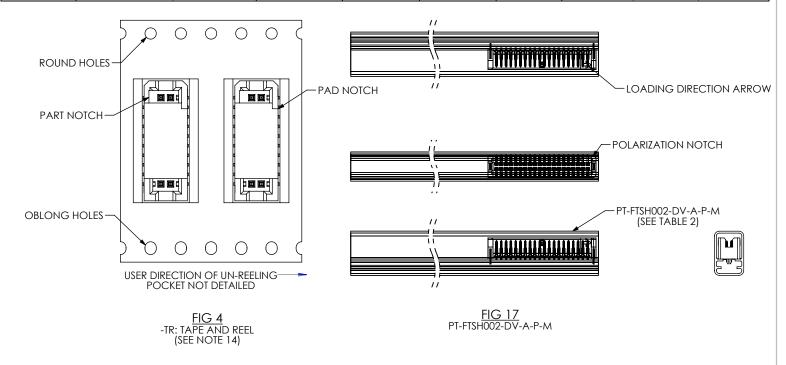
BY: garyp

11/5/2014

SHEET 6 OF 7

REVISION FO

TABLE 1									
LEAD STYLE	BODY	"A"	TERMINAL 1	TERMINAL 2	"C"	"D"	"E"	"J"	"K"
-01	TFM-XX-D-01-XX	.2200 [5.588]	T-1R16-01-XX-2	N/A	.428 [10.87]	.131 [3.33]	.303 [7.70]	.078 [1.98]	N/A
-11	TFM-XX-D-02-XX	.2900 [7.366]	T-1R20-03-XX	N/A	.645 [16.38]	.139 [3.53]	.375 [9.53]	.080 [2.03]	N/A
-21	TFM-XX-D-03-XX	.3600 [9.144]	T-1R20-04-XX	N/A	.645 [16.38]	.139 [3.53]	N/A	.080 [2.03]	N/A
-31	TFM-XX-D-04-XX	.4350 [11.049]	T-1R20-02-XX	N/A	.645 [16.38]	.139 [3.53]	.520 [13.21]	.080 [2.03]	N/A
-02	TFM-XX-D-01-XX	.2200 [5.588]	T-1R16-01-XX-2	N/A	.428 [10.87]	.131 [3.33]	.231 [5.87]	N/A	.226 [5.74]
-12	TFM-XX-D-02-XX	.2900 [7.366]	T-1R20-03-XX	N/A	.645 [16.38]	.139 [3.53]	.301 [7.65]	N/A	.296 [7.52]
-22	TFM-XX-D-03-XX	.3600 [9.144]	T-1R20-04-XX	N/A	.645 [16.38]	.139 [3.53]	.371 [9.42]	N/A	.366 [9.30]
-32	TFM-XX-D-04-XX	.4350 [11.049]	T-1R20-02-XX	N/A	.645 [16.38]	.139 [3.53]	.446 [11.33]	N/A	.441 [11.20]
-01-RA	TFM-XX-D-01-XX	.2200 [5.588]	T-1R16-02-XX	T-1R16-03-XX	N/A	.142 [3.59]	N/A	N/A	N/A
-01-RE1	TFM-XX-D-01-RE	.2400 [6.096]	T-1R16-06-XX	T-1R16-07-XX	N/A	.139 [3.52]	N/A	N/A	N/A
-01-RE2	TFM-XX-D-01-RE	.2400 [6.096]	T-1R16-08-XX	T-1R16-09-XX	N/A	.139 [3.52]	N/A	N/A	N/A
-03	TFM-XX-D-01-XX	.2200 [5.588]	T-1R16-10-XX	N/A	.645 [16.38]	.139 [3.53]	.336 [8.53]	.111 [2.82]	N/A
-13	TFM-XX-D-02-XX	.2900 [7.366]	T-1R20-05-XX	N/A	.645 [16.38]	.139 [3.53]	.406 [10.31]	.111 [2.82]	N/A
-23	TFM-XX-D-03-XX	.3600 [9.144]	T-1R20-06-XX	N/A	.645 [16.38]	.139 [3.53]	.476 [12.09]	.111 [2.82]	N/A



c:\enterprisevault\DWG\MISC\MKTG\TFM-1XX-XXX-D-XXX-MKT.SLDDRW

PROPRIETARY NOTE

THIS DOCUMENT CONTAINS CONFIDENTIAL AND PROPRIETARY INFORMATION AND ALL DESIGN, MANUFACTURING, REPRODUCTION, USE, PATTENT RIGHTS AND SALES RIGHTS ARE EXPRESSLY RESERVED BY SANTEC, INC. THIS DOCUMENT SHALL NOT BE DESCUSSED, IN WHOLE OR PART, TO ANY UNAUTHORIZED PERSON OR ENTITY NOR REPRODUCED, TRANSPERRED ON INCOMPRISED FOR THE OWNER OF THE OWNER OF THE OWNER OWNER

DO NOT SCALE DRAWING

SHEET SCALE: 2:1



520 PARK EAST BLVD, NEW ALBANY, IN 47150 PHONE: 812-944-6733 FAX: 812-948-5047 e-Mail info@SAMTEC.com code 55322

DESCRIPTION:

.050 X .050 TERMINAL STRIP

TFM-1XX-XX-XXX-D-XXX

BY: garyp 11/5/2014 SHEET 7 OF 7