



www.vishay.com

Vishay

Thick Film Chip Resistor Array



CRA06E and CRA06S Thick Film resistor arrays are constructed on a high grade ceramic body with convex terminations. A small package enables the design of high density circuits. The single component reduces board space, component counts and assembly costs.

FEATURES



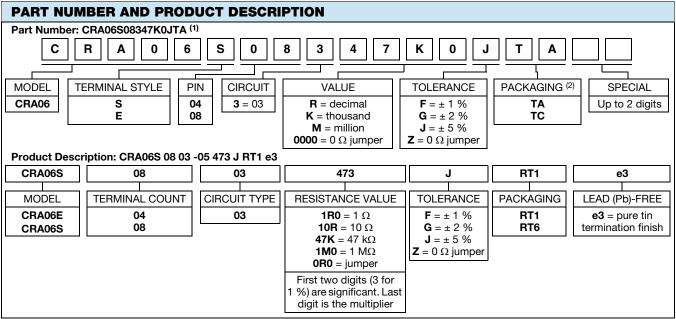
- Convex terminal array available with either scalloped corners (E version) or square corners (S version)
- Wide ohmic range: 10 Ω to 1 M Ω
- 4 or 8 terminal package with isolated resistors
- AEC-Q200 qualified
- Material categorization: for definitions of compliance please see <u>www.vishay.com/doc?99912</u>

STANDARD ELECTRICAL SPECIFICATIONS									
MODEL	CIRCUIT	POWER RATING P ₇₀ W	LIMITING ELEMENT VOLTAGE MAX. V≅	TEMPERATURE COEFFICIENT ± ppm/K	TOLERANCE ± %	$\begin{array}{c} \textbf{RESISTANCE} \\ \textbf{RANGE} \\ \Omega \end{array}$	SERIES		
CRA06E CRA06S	03	0.063	50	100 200	1 2; 5	10R to 1M	E24; E96 E24		
011/1000	Zero-Ohm-	Resistor: $R_{\text{max.}} = 50$	$mΩ$, $I_{max.} = 1 A$						

TECHNICAL SPECIFICATIONS								
PARAMETER	UNIT	CRA06E AND CRA06S						
Rated dissipation at 70 °C (1)	W per element	0.063						
Limiting element voltage (2)	V≅	50						
Insulation voltage (1 min)	V _{DC/AC PEAK}	100						
Category temperature range	°C	-55 to +155						
Insulation resistance	Ω	> 10 ⁹						

Notes

- (1) Rated voltage: √P x R
- (2) The power dissipation on the resistor generates a temperature rise against the local ambient, depending on the heat flow support of the printed-circuit board (thermal resistance). The rates dissipation applies only if the permitted film temperature of 155 °C is not exceed



Notes

Revison: 25-Feb-2019

- (1) Preferred way for ordering products is by use of the PART NUMBER
- (2) Please refer to table PACKAGING, see next page



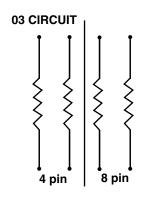
CRA06E, CRA06S

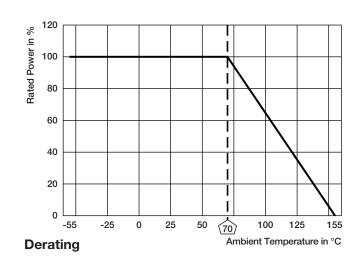
www.vishay.com Vishay

AVAILABLE TYPES AND RANGES								
MODEL	TERMINAL COUNT	CIRCUIT	TEMPERATURE COEFFICIENT	TOLERANCE				
	04	03	± 100 ppm/K	± 1 %				
CRA06S	04	03	± 200 ppm/K	± 2 %; ± 5 %				
Chauds	08	03	± 100 ppm/K	± 1 %				
	00	03	± 200 ppm/K	± 2 %; ± 5 %				
CRA06E	08	03	± 100 ppm/K	± 1 %				
	00	03	± 200 ppm/K	± 2 %; ± 5 %				

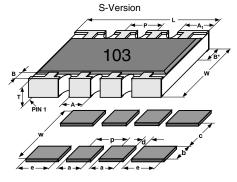
PACKAGING									
		PITCH	PIECES / REEL	PACKAGING CODE PAPER TAPE					
MODEL	TAPE WIDTH								
MOSEL	TAI E WISTI	111011	TIEGES / TIEEE	PART NUMBER	PRODUCT DESCRIPTION				
CRA06	180 mm/7"	4 mm	5000	TA	RT1				
	330 mm/13" 4 r	4 mm	20 000	TC	RT6				

CIRCUIT

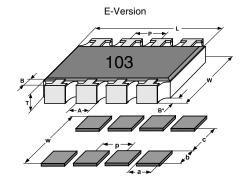




DIMENSIONS



MODEL	PIN	DIMENSIONS in millimeters								
	NO#	L	Α	A ₁	В	B*	Р	T	W	
CRA06S	4	1.6	0.38	0.61	0.3	0.3	0.8	0.5	1.5	
CRA06E	8	3.2	0.38	-	0.3	0.3	0.8	0.5	1.5	
CRA06S	8	3.2	0.38	0.61	0.3	0.3	0.8	0.5	1.5	
	TOL.	± 0.15	± 0.15	± 0.15	± 0.15	± 0.15	± 0.1	± 0.1	± 0.15	



REFLOW SOLDER PAD DIMENSIONS in millimeters									
MODEL	PINS	С	w	d	р	а	b	е	
CRA06S	4	0.8	3.1	0.36		0.44	1.15		
CRA06E CRA06S	8	0.8	3.1	0.36	0.8	0.44	1.15	0.63	



CRA06E, CRA06S

www.vishay.com

Vishay

EN 60115-1							
TEST	CONDITIONS OF TEST	REQUIREMENTS PERMISSIBLE CHANGE ($\triangle R/R$) (1)					
(clause)	CONDITIONS OF TEST	STABILITY CLASS 1 OR BETTER	STABILITY CLASS 2 OR BETTER				
	Stability for product types:	10 Ω to 1 MΩ	10 Ω to 1 MΩ				
	CRA06E / CRA06S	10 22 (0 1 10122					
Resistance (4.5)	-	± 1 %	± 2 %; ± 5 %				
Temperature coefficient (4.8.4.2)	(20 / -55 / 20) °C and (20 / 125 / 20) °C	± 100 ppm/K	± 200 ppm/K				
Overload (4.13)	$U = 2.5 \times (P_{70} \times R)^{1/2}$ $\leq 2 \times U_{\text{max}}; 0.5 \text{ s}$	± (0.25 % R + 0.05 Ω)	± (0.5 % R + 0.05 Ω)				
Solderability (4.17.5) (2)	Aging 4 h at 155 °C, dry heat solder bath method; 235 °C; 2 s visual examination	. .	: 95 % covered) e damage				
Resistance to soldering heat (4.18.2)	Solder bath method; (260 ± 5) °C; (10 ± 1) s	± (0.25 % R + 0.05 Ω)	± (0.5 % R + 0.05 Ω)				
Rapid change of temperature (4.19)	30 min at LCT = -55 °C; 30 min at UCT = 125 °C; 5 cycles	± (0.25 % R + 0.05 Ω)	± (0.5 % R + 0.05 Ω)				
Damp heat, steady state (4.24)	(40 ± 2) °C; 56 days; (93 ± 3) % RH	± (1 % R + 0.05 Ω)	± (2 % R + 0.1 Ω)				
Climatic sequence (4.23)	16 h at UCT = 125 °C; 1 cycle at 55 °C; 2 h at LCT = -55 °C; 1 h/1 kPa at 15 °C to 35 °C; 5 cycles at 55 °C $U = (P_{70} \times R)^{1/2}$ $U = U_{\text{max.}}$; whichever is less severe	± (1 % R + 0.05 Ω)	± (2 % R + 0.1 Ω)				
Endurance at 70 °C (4.25.1)	$U = (P_{70} \times R)^{1/2}$ $U = U_{\text{max.}}$; whichever is less severe 1.5 h ON; 0.5 h OFF; 70 °C; 1000 h	± (1 % R + 0.05 Ω)	± (2 % R + 0.1 Ω)				
Extended endurance (4.25.1.8)	Duration extended to 8000 h	± (2 % R + 0.1 Ω)	± (4 % R + 0.1 Ω)				
Endurance at upper category temperature (4.25.3)	UCT = 125 °C; 1000 h	± (1 % R + 0.05 Ω)	± (2 % R + 0.1 Ω)				

Notes

APPLICABLE SPECIFICATIONS

EN 60115-1 Generic specification
 EN 140400 Sectional specification
 EN 140401-802 Detail specification

IEC 60068-2-X
 Variety of environmental test procedures
 EIA 481
 Packaging of SMD components

⁽¹⁾ Figures are given for a single element

⁽²⁾ Solderability is specified for 2 years after production or requalification. Permitted storage time is 20 years



Legal Disclaimer Notice

Vishay

Disclaimer

ALL PRODUCT, PRODUCT SPECIFICATIONS AND DATA ARE SUBJECT TO CHANGE WITHOUT NOTICE TO IMPROVE RELIABILITY, FUNCTION OR DESIGN OR OTHERWISE.

Vishay Intertechnology, Inc., its affiliates, agents, and employees, and all persons acting on its or their behalf (collectively, "Vishay"), disclaim any and all liability for any errors, inaccuracies or incompleteness contained in any datasheet or in any other disclosure relating to any product.

Vishay makes no warranty, representation or guarantee regarding the suitability of the products for any particular purpose or the continuing production of any product. To the maximum extent permitted by applicable law, Vishay disclaims (i) any and all liability arising out of the application or use of any product, (ii) any and all liability, including without limitation special, consequential or incidental damages, and (iii) any and all implied warranties, including warranties of fitness for particular purpose, non-infringement and merchantability.

Statements regarding the suitability of products for certain types of applications are based on Vishay's knowledge of typical requirements that are often placed on Vishay products in generic applications. Such statements are not binding statements about the suitability of products for a particular application. It is the customer's responsibility to validate that a particular product with the properties described in the product specification is suitable for use in a particular application. Parameters provided in datasheets and / or specifications may vary in different applications and performance may vary over time. All operating parameters, including typical parameters, must be validated for each customer application by the customer's technical experts. Product specifications do not expand or otherwise modify Vishay's terms and conditions of purchase, including but not limited to the warranty expressed therein.

Except as expressly indicated in writing, Vishay products are not designed for use in medical, life-saving, or life-sustaining applications or for any other application in which the failure of the Vishay product could result in personal injury or death. Customers using or selling Vishay products not expressly indicated for use in such applications do so at their own risk. Please contact authorized Vishay personnel to obtain written terms and conditions regarding products designed for such applications.

No license, express or implied, by estoppel or otherwise, to any intellectual property rights is granted by this document or by any conduct of Vishay. Product names and markings noted herein may be trademarks of their respective owners.

Mouser Electronics

Authorized Distributor

Click to View Pricing, Inventory, Delivery & Lifecycle Information:

Vishay:

 CRA06E083220RFTA
 CRA06S08386R6FTA
 CRA06S08343R2FTA
 CRA06E0838K20GTA
 CRA06E083270RJTA

 CRA06E083121RFTA
 CRA06E083110RFTA
 CRA06S083121RFTA
 CRA06S083750RFTA
 CRA06S083825RFTA

 CRA06S10210K0JTAR4
 CRA06S1002332JRT1
 CRA06S083249RFTA
 CRA06E083562RFTA
 CRA06E08327R0FTA

 CRA06E083665RFTA
 CRA06E08360R0FTA
 CRA06E08362R0FTA
 CRA06E0833K90JTA
 CRA06E0833K65FTA

 CRA06S08351R0GTB
 CRA06S08339R0GTA
 CRA06E08327R4FTA
 CRA06S083100KGTA
 CRA06E08031000FTR1

 CRA06S1002154JRT1
 CRA06S1002222JRT1
 CRA06S1002393JRT1
 CRA06S083182KFTA
 CRA06E083154RFTA

 CRA06E0832K20FTA
 CRA06S08313R0FTA
 CRA06S08333R0GTA
 CRA06S08356R2FTA
 CRA06S08362R0GTA

 CRA06S0838K25FTA
 CRA06E083118RFTA
 CRA06S08338RFTA
 CRA06S0834K99FTA