



TSM-116-02-S-DV-LC





(2.54 mm) .100"

.025" SQ POST HEADER

Board Mates:

SSW, SSQ, SSM, BSW, ESW, ESQ, BCS, SLW, CES, HLE

Cable Mates:

IDSS, IDSD

SPECIFICATIONS

For complete specifications and recommended PCB layouts see www.samtec.com?TSM

Insulator Material: Black Liquid Crystal Polymer Terminal Material:

Phosphor Bronze

Phosphor Bronze
Plating:
Au or Sn over
50 µ" (1.27 µm) Ni
Operating Temp Range:
-55 °C to +105 °C with Tin;
-55 °C to +125 °C with Gold
Voltage Rating:
475 VAC -SV/-DV mated with
BCS or SSM
RoHS Compliant: Yes

RoHS Compliant: Yes

MATES	CURRENT RATING (PER PIN)
TSM/SSW	4.7 A
TSM/SSM	5.4 A
TSM/HLE	4.1 A
2 PINS POWERED	

PROCESSING

Lead-Free Solderable: Yes Lead-Free Solderable: Yes -DH/-SH Lead Coplanarity: (0.15 mm) .006" max (02-36)* -DV/-SV Lead Coplanarity: (0.10 mm) .004" max (02-05) (0.13 mm) .005" max (06-10)* (0.15 mm) .006" max (11-36)* *(.004" stancil solution (.004" stencil solution may be available; contact IPG@samtec.com)

RECOGNITIONS

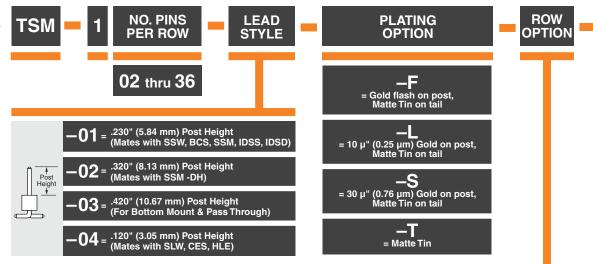
For complete scope of recognitions see www.samtec.com/quality

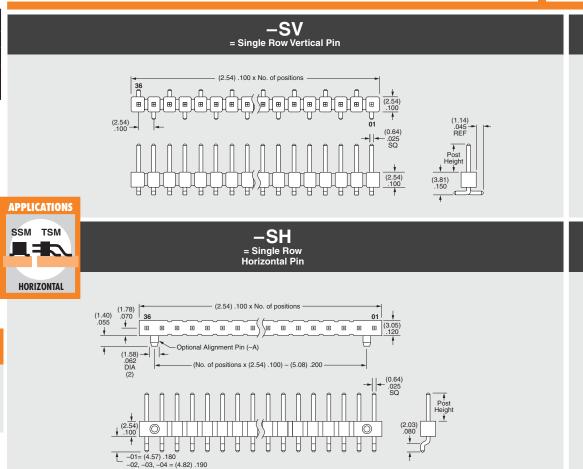


ALSO AVAILABLE (MOQ Required)

- Edge Mount and Locking Clips for -SV
- Solder Locks for -DH and Shrouds for -DV
- · Other platings

Note: Some lengths, styles and options are non-standard, non-returnable.





Due to technical progress, all designs, specifications and components are subject to change without notice WWW.SAMTEC.COM





TSM SERIES

OTHER OPTIONS

–A

= Alignment Pin metal or plastic at Samtec discretion (Not available with -TM or -MT) (02 positions min.) (Not available with -LC)

-LC

= Locking Clip (Not available with -TM) (3 positions min.) (Not available with -A) (Manual placement required)

-K

= (6.50 mm) .256" DIA Polyimide Film Pick & Place Pad

(-SH: 4 positions minimum without -TR; 2 & 3 positions available with -TR)

(–DH: 4 positions minimum without –TR)

-"XXX"

= Polarized Position

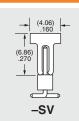
-P

= Plastic Pick & Place Pad (-DV: 4 positions minimum without -TR; 2 & 3 positions available with -TR)

(-SH: 4 positions minimum without -TR; 2 & 3 positions available with -TR)

(-DH:5 positions minimum without -TR)

(–SV: 4 positions minimum without –TR; 2 & 3 positions available with –TR)



-SH & -DH

-TR

= Tape & Reel Packaging

-SV = 02-22 positions

-DV = 02-28 positions

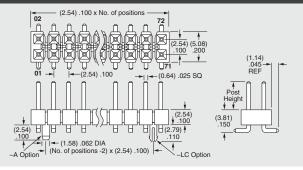
-SH = 02-30 positions

-DH = 02-29 positions

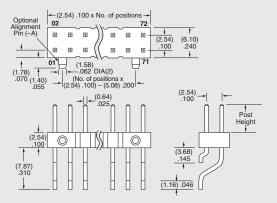
Not available with -MT or -TM

-DV

= Double Row Vertical Pin



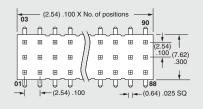
−DH = Double Row Horizontal Pin (Style −01, −02 or −03 only)

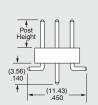


-TM

= Triple Row Vertical Mixed Technology (Style -01 only)

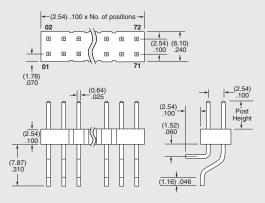
02 thru 30 positions only





-MT

= Mixed Technology Pin (Style –01, –02 or –03 only)



Due to technical progress, all designs, specifications and components are subject to change without notice.

Mouser Electronics

Authorized Distributor

Click to View Pricing, Inventory, Delivery & Lifecycle Information:

Samtec:

TSM-106-01-L-SH-K-TR