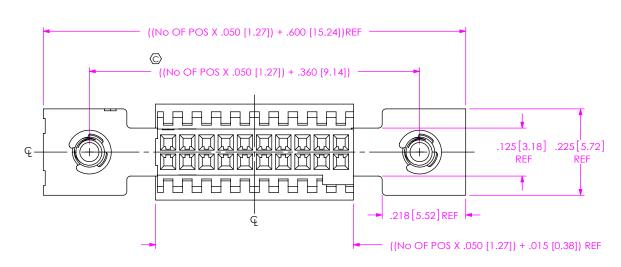




PACKAGING VIEW
-S OPTION

TUBE: PT-1-24-08-15 PLUG: TP-03



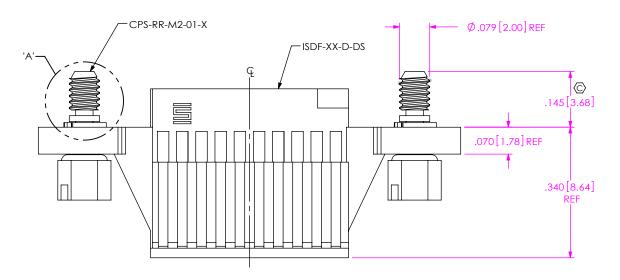


FIG 2 -S: DUAL SCREW DOWN OPTION ISDF-10-D-S SHOWN (DIFFERENT AS SHOWN, OTHERWISE SAME AS FIG 1)



F:\DWG\MISC\MKTG\ISDF-XX-D-X-MKT.SLDDRW

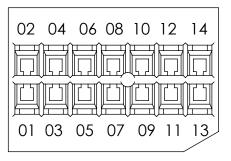


FIG 3 ISDF-07-D-C SHOWN (DIFFERENT AS SHOWN, OTHERWISE SAME AS FIG 1)

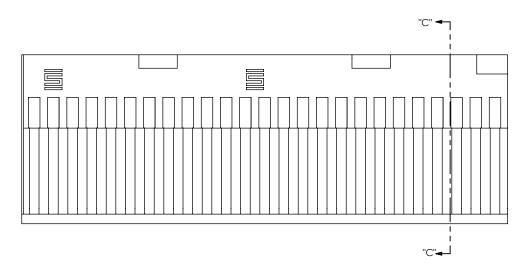
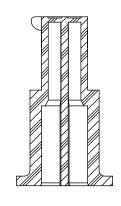


FIG 4

ISDF-25-D-L SHOWN
(DIFFERENT AS SHOWN, OTHERWISE SAME AS FIG 1)



SECTION "C"-"C"

## \* PROPRIETARY NOTE THIS DOCUMENT CONTAINS CONFIDENTIAL AND

PROPRETARY INFORMATION AND ALL DESIGN.

MANUFACTURING, REPRODUCTION, USE, PATENT RIGHTS

AND SALES RIGHTS ARE EXPRESSLY RESERVED BY SAMTEC,

INC. THIS DOCUMENT SHALL NOT BE DISCLOSED, IN WITCH

OF PART, TO ANY UNALITHORIZED PERSON OR ENTITY NOR

REPRODUCED, TRANSFERRED OR INCOPPORATED IN YOU

OTHER PROJECT IN ANY MANUER WITHOUT THE EXPRESS

WRITTEN CONSENSOR OF SAMTEC, INC.

DO NOT SCALE DRAWING

SHEET SCALE: 4:1



520 PARK EAST BLVD, NEW ALBANY, IN 47150 PHONE: 812-944-6733 FAX: 812-948-5047 e-Mail info@SAMTEC.com code 55322

ESCRIPTION:

.050[1.27] DISCRETE WIRE INSULATOR & LATCH ASM

DWG N

ISDF-XX-D-X

BY: BRATCHER 11/16/2006 SHEET 3 OF 3