

### **Features**

- Small package dimensions
- RoHS compliant\*
- Power rating at 70 °C = 1/16 W
- Tight dimensional tolerances
- Three layer termination process with nickel barrier prevents leaching and provides excellent solderability
- Suitable for most types of soldering processes
- Standard packaging on paper tape and reel

### CR0402 - Chip Resistor

#### **Electrical Characteristics**

Power Rating @ 70 °C .....1/16 W Operating Temperature Range

.....-55 °Č to +155 °C
Derated to 0 Load at......+155 °C
Maximum Working Voltage......50 V
Maximum Overload Voltage ......100 V
Resistance Range

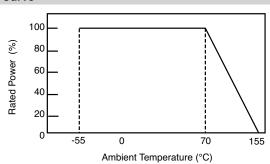
1 %, E-96

and E-24...... 10 ohms to 10 megohms 5 %, E-24 ....... 1 ohm to 20 megohms Zero Ohm Jumper ......<0.05 ohms Temperature Coefficient

1 % .......10  $\Omega \le R \le 1$  M $\Omega \pm 100$  ppm/°C 1 M $\Omega < R \le 10$  M $\Omega \pm 200$  ppm/°C

to confirm availability

### **Derating Curve**



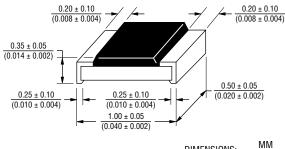
#### **Standard Values**

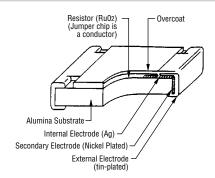
For Standard Values Used in Capacitors, Inductors, and Resistors, click here.

#### **Part Marking System**

No Marking on the CR0402 Chip Resistors.

#### **Dimensional Drawings**





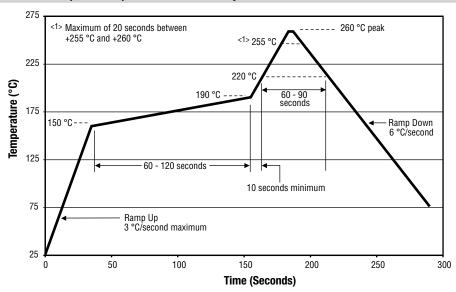
#### **Performance Characteristics**

Test	Procedure	Method	Test Limits ∆R	
		Wethod	1 %	5 %
Thermal Shock	-55 °C for 30 minutes, +155 °C for 30 minutes, 5 cycles	IEC60115-1-4.19	≤±(0.5 % + 0.05 Ω)	≤±(1 % + 0.05 Ω)
Short Time Overload	2.5 X rated voltage for 5 seconds	IEC60115-1-4.13	≤±(2 % + 0.1 Ω)	
Resistance to Solder Heat	270 ±5 °C for 10 ±1 seconds	IEC60115-1-4.18	≤±(0.5 % + 0.05 Ω)	≤±(1 % + 0.05 Ω)
Resistance to Dry Heat	125 ±5 °C for 96 ±4 hours	IEC60115-1-4.23.2	≤±(1 % + 0.05 Ω)	≤±(2 % + 0.1 Ω)
Load Life	Rated voltage for 1000 hours, 70 °C, 1.5 hours "ON", 0.5 hours "OFF"	IEC60115-1-4.25.1	≤±(3 % + 0.1 Ω)	
Load Life with Humidity	Rated voltage for 1000 hours, 40 ±2 °C, 90~95 % RH, 1.5 hours "ON", 0.5 hours "OFF"	IEC60115-1-4.24	≤±(3 % + 0.1 Ω)	
Solderability	245 ±5 °C, 2 ±0.5 seconds	IEC60115-1-4.17	≥95 % of area covered	
Bending	3 mm	IEC60115-1-4.33	≤±(0.5 % + 0.05 Ω)	≤±(1 % + 0.05 Ω)
Dielectric Withstanding Voltage		IEC60115-1-4.7	>100 V	
Insulation Resistance	100 V	IEC60115-1-4.6	≥1 GΩ	

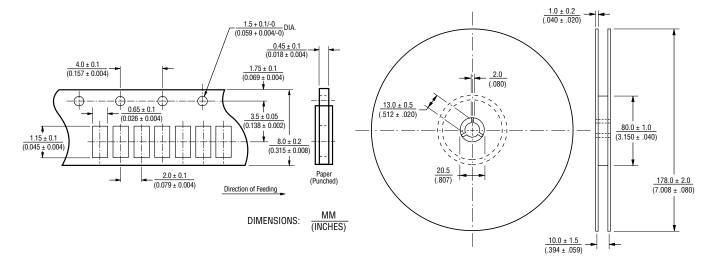
# **CR0402 - Chip Resistor**

# BOURNS

### Soldering Profile for RoHS Compliant Chip Resistors and Arrays



### Packaging Dimensions (Conforms to EIA RS-481A)



# **CR0402 - Chip Resistor**

LF = Tin-plated (RoHS compliant)

## BOURNS

#### **How to Order** CR 0402 - F X - 8252 G LF Model (CR = Chip Resistor) Size 0402 Resistance Tolerance - $F = \pm 1 \%$ ......Used with "X" TCR code only for values from 10 ohms through 1 megohm; and Used with "W" TCR code only for values above 1 megohm. through 10 megohms. $J = \pm 5\%$ ...... Used with "W" TCR code for values from 10 ohms through 10 megohms; Used with "Z" TCR code for values above 10 megohms through 20 megohms; Used with "/" TCR code for zero ohm (jumper); and for values from 1 ohm through 9.1 ohms. TCR (ppm/°C) - $X = \pm 100$ $W = \pm 200$ $Z = \pm 400$ / = -200 to +500Resistance Value ≥100 ohms.......First three digits are significant, fourth digit represents number of zeros to follow (example: 8252 = 82.5k ohms). For 5 % Tolerance: ≥10 ohms......First two digits are significant, third digit represents number of zeros to follow (example: 474 = 470k ohms; 000 = Jumper). Packaging G = Paper Tape (10,000 pcs.) on 7 " Plastic Reel Termination

## **Legal Disclaimer Notice**



This legal disclaimer applies to purchasers and users of Bourns® products manufactured by or on behalf of Bourns, Inc. and its affiliates (collectively, "Bourns").

Unless otherwise expressly indicated in writing, Bourns® products and data sheets relating thereto are subject to change without notice. Users should check for and obtain the latest relevant information and verify that such information is current and complete before placing orders for Bourns® products.

The characteristics and parameters of a Bourns® product set forth in its data sheet are based on laboratory conditions, and statements regarding the suitability of products for certain types of applications are based on Bourns' knowledge of typical requirements in generic applications. The characteristics and parameters of a Bourns® product in a user application may vary from the data sheet characteristics and parameters due to (i) the combination of the Bourns® product with other components in the user's application, or (ii) the environment of the user application itself. The characteristics and parameters of a Bourns® product also can and do vary in different applications and actual performance may vary over time. Users should always verify the actual performance of the Bourns® product in their specific devices and applications, and make their own independent judgments regarding the amount of additional test margin to design into their device or application to compensate for differences between laboratory and real world conditions.

Unless Bourns has explicitly designated an individual Bourns® product as meeting the requirements of a particular industry standard (e.g., ISO/TS 16949) or a particular qualification (e.g., UL listed or recognized), Bourns is not responsible for any failure of an individual Bourns® product to meet the requirements of such industry standard or particular qualification. Users of Bourns® products are responsible for ensuring compliance with safety-related requirements and standards applicable to their devices or applications.

Bourns® products are not recommended, authorized or intended for use in nuclear, lifesaving, life-critical or life-sustaining applications, nor in any other applications where failure or malfunction may result in personal injury, death, or severe property or environmental damage. Unless expressly and specifically approved in writing by two authorized Bourns representatives on a case-by-case basis, use of any Bourns® products in such unauthorized applications might not be safe and thus is at the user's sole risk. Life-critical applications include devices identified by the U.S. Food and Drug Administration as Class III devices and generally equivalent classifications outside of the United States.

Bourns expressly identifies those Bourns® standard products that are suitable for use in automotive applications on such products' data sheets in the section entitled "Applications." Unless expressly and specifically approved in writing by two authorized Bourns representatives on a case-by-case basis, use of any other Bourns® standard products in an automotive application might not be safe and thus is not recommended, authorized or intended and is at the user's sole risk. If Bourns expressly identifies a sub-category of automotive application in the data sheet for its standard products (such as infotainment or lighting), such identification means that Bourns has reviewed its standard product and has determined that if such Bourns® standard product is considered for potential use in automotive applications, it should only be used in such sub-category of automotive applications. Any reference to Bourns® standard product in the data sheet as compliant with the AEC-Q standard or "automotive grade" does not by itself mean that Bourns has approved such product for use in an automotive application.

Bourns® standard products are not tested to comply with United States Federal Aviation Administration standards generally or any other generally equivalent governmental organization standard applicable to products designed or manufactured for use in aircraft or space applications. Bourns expressly identifies Bourns® standard products that are suitable for use in aircraft or space applications on such products' data sheets in the section entitled "Applications." Unless expressly and specifically approved in writing by two authorized Bourns representatives on a case-by-case basis, use of any other Bourns® standard product in an aircraft or space application might not be safe and thus is not recommended, authorized or intended and is at the user's sole risk.

The use and level of testing applicable to Bourns® custom products shall be negotiated on a case-by-case basis by Bourns and the user for which such Bourns® custom products are specially designed. Absent a written agreement between Bourns and the user regarding the use and level of such testing, the above provisions applicable to Bourns® standard products shall also apply to such Bourns® custom products.

Users shall not sell, transfer, export or re-export any Bourns® products or technology for use in activities which involve the design, development, production, use or stockpiling of nuclear, chemical or biological weapons or missiles, nor shall they use Bourns® products or technology in any facility which engages in activities relating to such devices. The foregoing restrictions apply to all uses and applications that violate national or international prohibitions, including embargos or international regulations. Further, Bourns® products and Bourns technology and technical data may not under any circumstance be exported or re-exported to countries subject to international sanctions or embargoes. Bourns® products may not, without prior authorization from Bourns and/or the U.S. Government, be resold, transferred, or re-exported to any party not eligible to receive U.S. commodities, software, and technical data.

To the maximum extent permitted by applicable law, Bourns disclaims (i) any and all liability for special, punitive, consequential, incidental or indirect damages or lost revenues or lost profits, and (ii) any and all implied warranties, including implied warranties of fitness for particular purpose, non-infringement and merchantability.

For your convenience, copies of this Legal Disclaimer Notice with German, Spanish, Japanese, Traditional Chinese and Simplified Chinese bilingual versions are available at:

Web Page: http://www.bourns.com/legal/disclaimers-terms-and-policies

PDF: http://www.bourns.com/docs/Legal/disclaimer.pdf

# **Mouser Electronics**

**Authorized Distributor** 

Click to View Pricing, Inventory, Delivery & Lifecycle Information:

## Bourns:

CR0402-J/-000GLF	CR0402-JW-390GLF C	CR0402-JW-180GLF CI	R0402-JW-100GLF CI	R0402-JW-220GLF
CR0402-JW-330GLF	CR0402-FX-1023GLF	CR0402-FX-1072GLF	CR0402-FX-10R5GLF	CR0402-FX-1132GLF
CR0402-FX-1150GLF	CR0402-FX-1151GLF	CR0402-FX-1153GLF	CR0402-FX-1180GLF	CR0402-FX-1181GLF
CR0402-FX-11R5GLF	CR0402-FX-1203GLF	CR0402-FX-1241GLF	CR0402-FX-1242GLF	CR0402-FX-1270GLF
CR0402-FX-1271GLF	CR0402-FX-1272GLF	CR0402-FX-12R1GLF	CR0402-FX-1330GLF	CR0402-FX-1332GLF
CR0402-FX-1371GLF	CR0402-FX-1372GLF	CR0402-FX-13R7GLF	CR0402-FX-1401GLF	CR0402-FX-1402GLF
CR0402-FX-1433GLF	CR0402-FX-1473GLF	CR0402-FX-14R0GLF	CR0402-FX-14R3GLF	CR0402-FX-1542GLF
CR0402-FX-1543GLF	CR0402-FX-1622GLF	CR0402-FX-1623GLF	CR0402-FX-1651GLF	CR0402-FX-1652GLF
CR0402-FX-1691GLF	CR0402-FX-1740GLF	CR0402-FX-1741GLF	CR0402-FX-1743GLF	CR0402-FX-1780GLF
CR0402-FX-1783GLF	CR0402-FX-17R4GLF	CR0402-FX-17R8GLF	CR0402-FX-1823GLF	CR0402-FX-1871GLF
CR0402-FX-1911GLF	CR0402-FX-1961GLF	CR0402-FX-19R6GLF	CR0402-FX-2051GLF	CR0402-FX-2101GLF
CR0402-FX-2103GLF	CR0402-FX-21R0GLF	CR0402-FX-2261GLF	CR0402-FX-2323GLF	CR0402-FX-2433GLF
CR0402-FX-2493GLF	CR0402-FX-24R3GLF	CR0402-FX-2553GLF	CR0402-FX-2612GLF	CR0402-FX-2671GLF
CR0402-FX-2672GLF	CR0402-FX-2740GLF	CR0402-FX-2743GLF	CR0402-FX-27R4GLF	CR0402-FX-2802GLF
CR0402-FX-2803GLF	CR0402-FX-2872GLF	CR0402-FX-2873GLF	CR0402-FX-28R0GLF	CR0402-FX-2941GLF
CR0402-FX-2942GLF	CR0402-FX-29R4GLF	CR0402-FX-3013GLF	CR0402-FX-3091GLF	CR0402-FX-30R9GLF
CR0402-FX-3160GLF	CR0402-FX-3241GLF	CR0402-FX-3243GLF	CR0402-FX-3322GLF	CR0402-FX-3323GLF
CR0402-FX-3402GLF	CR0402-FX-3403GLF	CR0402-FX-3480GLF	CR0402-FX-3482GLF	CR0402-FX-3483GLF
CR0402-FX-34R8GLF	CR0402-FX-3570GLF	CR0402-FX-3571GLF	CR0402-FX-3572GLF	CR0402-FX-3573GLF
CR0402-FX-3650GLF	CR0402-FX-36R5GLF	CR0402-FX-3741GLF	CR0402-FX-4020GLF	CR0402-FX-4120GLF